




# REVO 110 PGM-FI

## (AFS110MS/MCS)



TIPE FIT (AFS110MS<sub>E</sub>)  
TIPE SPOKE (AFS110MS<sub>E</sub>)  
TIPE CW (AFS110MCS<sub>E</sub>)

## PARTS CATALOG

# 1



## DAFTAR ISI

PETUNJUK PEMAKAIAN

**1**

KELOMPOK MESIN

**2**

KELOMPOK RANGKA

**3**

INDEKS NOMOR PART

**4**

INDEKS NAMA PART

**5**



## Instruksi penggunaan parts catalog

- **Parts catalog ini telah dibuat pertanggal 20 Oktober 2013.**
  - Setelah tanggal ini, mungkin terjadi perubahan pada parts di dalam catalog ini, dan parts tertentu diganti dengan parts lain atau dihapus (tidak dijual lagi).
  - Bacalah parts catalog news untuk revisi yang dilakukan setelah 20 Oktober 2013.
- **Selalu beritahu nomor part sewaktu memesan part.**
  - Periksa model, tipe, nomor seri, warna, pabrik pembuat, dan ukuran seperlunya sebelum memesan part.
  - Perhatikan bahwa ilustrasi (gambar part) dapat berbeda dalam bentuknya dari part sebenarnya. Ilustrasi hanya diberikan untuk membantu anda mencari parts tersebut.
- **Sewaktu terjadi modifikasi atau penambahan pada parts catalog ini, maka akan diterbitkan edisi yang direvisi pada waktu yang sesuai, yang memuat nomor revisi yang berurutan pada sampulnya. Kami menganjurkan agar anda mendapatkan revisi-revisi tersebut supaya parts catalog anda tetap mengikuti perkembangan mutakhir setiap waktu. Untuk mengetahui apakah revisi parts catalog telah diterbitkan, hubungi distributor Honda anda.**

Versi penerbitan pertama  
tanggal 20 Oktober 2013  
**Honda Motor Co., Ltd.**

## DAFTAR ISI

	Halaman
• Instruksi penggunaan parts catalog .....	1
• Cara mencari informasi part .....	2
• Struktur parts catalog .....	3
• Jika parts telah direvisi .....	4
• Singkatan-singkatan yang dipakai di dalam parts catalog ....	4
• Blok part dan pengecekan nomor seri .....	5
• Model, kode parts catalog dan nomor seri yang berlaku .....	6
• Tabel warna .....	7
• Selang bahan bakar, selang untuk keperluan umum dan selang vinyl .....	13
• FLAT RATE SERVICE TIME .....	17
• Indeks gambar .....	22
• KELOMPOK MESIN .....	29
• KELOMPOK RANGKA .....	51
• INDEKS NOMOR PART .....	90
• INDEKS NAMA PART .....	95

## Cara mencari informasi part

### B Mencari parts dengan “Indeks nomor part”

#### INDEKS NOMOR PART

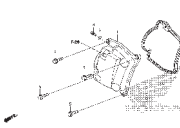
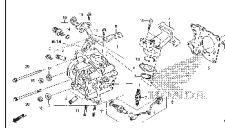




Nomor Part	No. Blok	Ref	Nomor Part	No. Blok	Ref	Nomor Part
13011-KVY-700	E-20	2	16015-KVY-901	E-21	4	17230-KZL-C30
13011-KWM-740	E-20	2	16016-KBP-981	E-21	5	17231-KZL-A00
13012-KVY-700	E-20	2	16016-KVB-551	E-22	1	
13013-KVY-700	E-20	2	16028-KVB-901	E-21	6	17234-KCM-871
13014-KVY-700	E-20	2	16037-KCM-000	E-21	7	
13015-KVY-700	E-20	2	16046-KZL-A01	E-21	8	17253-KZL-A00
13021-KWM-740	E-20	2	16050-KVY-901	E-21	9	17253-KZL-C30
13031-KWM-740	E-20	2	16075-KGB-640	E-21	10	17254-KVY-900
13041-KWM-740	E-20	2	16075-KVB-551	E-22	2	17254-KZL-A00
13051-KWM-740	E-20	2	16081-KPM-701	E-22	5	17257-KVB-900
13101-KVY-700	E-20	3	16100-KZL-A01	E-21	11	17258-KVY-900
13101-KZL-C30	E-20	3	16107-GCC-000	E-21	12	17260-KFL-000
13102-KVY-700	E-20	3	16111-KVB-902	E-21	13	17260-KZL-A00
13102-KZL-305	E-20	3	16119-KZL-A01	E-21	14	17260-KZL-A00
13103-KVY-700	E-20	3	16131-ZWB-801	E-21	15	17261-KVB-T00
13103-KZL-305	E-20	3	16140-GFC-901	E-21	16	
13104-KVY-700	E-20	3	16155-KJ9-751	E-21	17	17274-KZL-A00
13104-KZL-305	E-20	3	16163-KGF-911	E-21	18	17567-KZL-A00
13105-KVY-700	E-20	3	16165-KVB-901	E-21	19	17568-KZL-A00
13105-KZL-305	E-20	3	16169-KGB-551	E-22	4	17505-KZL-930
13111-DBT-001	E-20	4	16180-KGB-971	E-21	20	
13115-GMS-911	E-20	4	16190-GEL-003	E-21	21	17510-KZL-A00
14100-KZL-A00	E-4	2	16199-KZL-A01	E-21	22	17510-KZL-C00
14100-KZL-C00	E-4	18	16201-KVY-900	E-3	5	17517-GGL-J00
14125-KVY-900	E-4	3	16222-MW-300	E-3	6	17518-GGL-J00
14126-KPM-901	E-4	4	16236-KVB-900	E-15	7	17525-KBM-900
14321-KVY-900	E-4	5	16400-KZL-C31	E-22	5	
14321-KZL-E00	E-4	5	16410-KZL-C31	E-22	6	17528-KZL-E01
14401-KVB-901	E-4	1	16423-KGB-901	E-21	23	17560-KZL-930
1443A-KVB-C30	E-4	6	16450-KVB-551	E-22	7	17570-KZL-930
1443A-KVY-960	E-4	6	16472-KPC-050	E-22	8	17572-GGL-J00
1444A-KVB-C30	E-4	7	16480-KVB-551	E-22	9	17575-KZL-A00
1444A-KVY-960	E-4	7	16485-KVB-551	E-22	10	
14461-KVB-900	E-4	8	16700-KZL-931	F-26-1	1	17577-KSS-B31
14510-KVB-901	E-5	2	16706-GGL-J01	F-26-1	2	17620-KGB-600

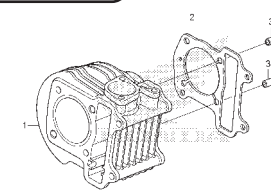
### C Mencari parts dengan “Indeks nama part”.

#### INDEKS NAMA PART

Nama Part	No. Kel	Ref	Nama Part	No. Kel
BOLT, FLANGE, 5X14	E-8	6	BOLT, SETTING, 6X16	F-35
BOLT, FLANGE, 6MM	F-40	5	BOLT, SIDE STAND PIVOT	F-35
	F-24	16	BOLT, SOCKET, 5X8	F-41
BOLT, FLANGE, 6X10	E-3	13		F-41-1
BOLT, FLANGE, 6X100	E-3	21	BOLT, SOCKET, 8MM (HT)	F-17
	E-3-1	16		F-17
BOLT, FLANGE, 6X115	E-16	16	BOLT, SOCKET, 8X30 (HT)	F-17
BOLT, FLANGE, 6X12	F-24	21	BOLT, SPECIAL, 6MM	F-11
	F-41	20		F-12
	F-41-1	25	BOLT, SPECIAL, 6X18	F-28
	F-26	18		F-28-1
	F-26-1	20	BOLT, STUD, 6X12	E-3
	F-26-10	22		E-3-1
	F-5	21	BOLT, STUD, 6X28	E-3
BOLT, FLANGE, 6X14	F-41-1	26	BOLT, STUD, 6X40	E-3-1
	E-16	20	BOLT, SWITEN SETTING	F-35
	E-16	18	BOLT, TORX, 8X25	F-18
BOLT, FLANGE, 6X16	E-8	9	BOLT-WASHER, 6X10	F-24
	F-30	8	BOLT-WASHER, 6X12	F-37-10
BOLT, FLANGE, 6X18	F-28-10	23		F-39
BOLT, FLANGE, 6X20	F-41	21	BOLT-WASHER, 6X13	F-14
	E-22	21		E-3-1
	E-8	11	BOLT-WASHER, 6X18	F-41
BOLT, FLANGE, 6X22	E-16	12	BOLT-WASHER, 6X18	F-41-1
	E-22	20	BOLT-WASHER, 6X20	E-1
	E-5	10		E-1-1
	F-8	11		F-14
	F-5	22	BOLT-WASHER, 6X30	F-4
BOLT, FLANGE, 6X25	E-1	9	BOLT-WASHER, 6X40	F-28-10
	E-1-1	11		F-28
BOLT, FLANGE, 6X30	E-1-1	10		F-28-1
	F-12	17		F-34
	E-16	19	BOOT B	F-18
BOLT, FLANGE, 6X32	F-22-10	12	BOOT COMP.	F-5
	F-22-30	9	BOOT, PIN BUSH(NI)	F-18
BOLT, FLANGE, 6X35	E-12	12	BOSS, DRIVE FACE	E-16

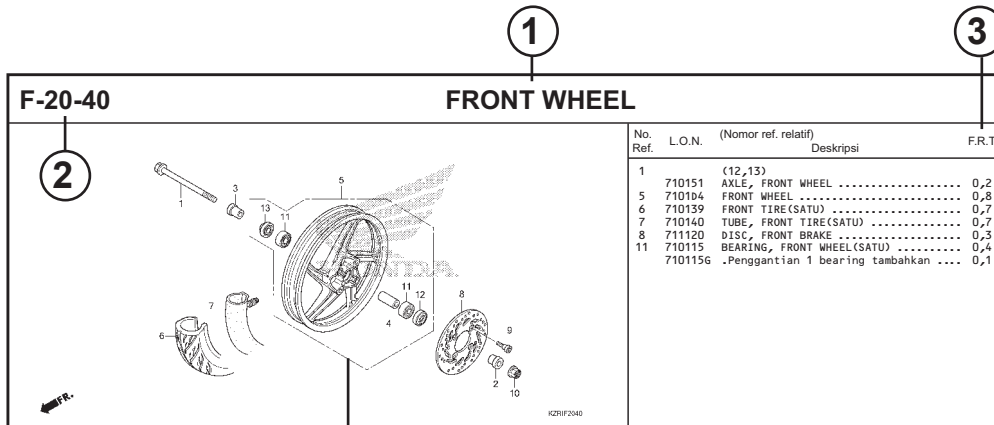
### A Mencari parts dengan “Indeks gambar”

KELOMPOK MESIN		
E-2 CYLINDER HEAD COVER 	E-3 CYLINDER HEAD 	E-4 CAMSHAFT/VALVE 
E-5 CAM CHAIN/TENSIONER 	E-6 CYLINDER 	E-9 WATER PUMP 

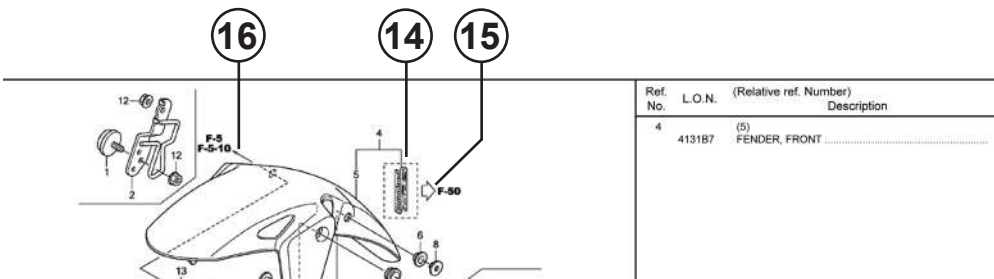
E-6 CYLINDER		No. Ref.	L.O.N.	(Nomor ref. relatif)	Deskripsi	F.R.T.
						
No. Ref.	No. Part	Deskripsi		Jumlah BEAT PGM-FI CW CBS SPOKE		
1	12100-KZL-930	CYLINDER COMP.		1	1	1
2	12191-GGC-900	GASKET, CYLINDER		1	1	1
3	90701-KFM-900	DOWEL PIN, SPECIAL, 8X14		2	2	2

20.08.2012

## Struktur Parts Catalog



No. Ref.	No. Part	Deskripsi	Jumlah VARIO STD	CBS	No. Seri	Kode Parts Catalog
1	44301-KVG-950	AXLE, FR. WHEEL	1	1		
2	44311-KVB-910	COLLAR, FR. WHEEL SIDE	1	1		
3	44312-KZR-600	COLLAR, FR. WHEEL SIDE	1	1		
4	44620-KVB-910	COLLAR, FR. DISTANCE	1	1		
5	44650-KZR-600ZC	WHEEL SUB ASSY., FR. *NH503M*	1	1		
6	44711-KVB-931	TIRE, FR. (SRI) (80/90-14 M/C 40P)	1	1		
7	44712-KZT-901	TUBE, TIRE (SRI)	1	1		
8	45351-KVB-931	DISK, FR. BRAKE (YUTAKA)	1	1		
9	45351-KVB-502	DISK, FR. BRAKE (SUNSTAR)	1	1		
10	90105-KGH-900	BOLT, BRAKE DISK, 8X24	4	4		
11	90306-KGH-901	NUT, U, 12MM	1	1		
12	91052-KVB-901	BEARING, RADIAL BALL, 6201 (U) .. (FUJIKOSHI)	2	2		
13	91052-KVB-551	BEARING, RADIAL BALL, 6201U .. (NSK)	2	2		
14	91052-KVB-601	BEARING, RADIAL BALL, 6201U .. (NTN)	2	2		
15	91251-KVB-001	BISS SEAL 21X7X7 (AGAT)	1	1		



Ref. No.	L.O.N. (Relative ref. Number)	Description	F.R.T.
4	(5)	413187 FENDER, FRONT	0.4

- 1 Nama Blok
- 2 Nomor Blok
- 3 Bagian yang diservis/Flat Rate Time (F.R.T.)
- 4 Nomor referensi
  - Nomor referensi yang diberikan tanda kurung menunjukkan bahwa ia dilanjutkan dari halaman sebelumnya.
- 5 Nomor part
- 6 Kode warna Honda
- 7 Deskripsi
- 8 Assembly (Susunan/rakitan)
  - Bagian-bagian yang diberikan bingkai dengan garis-garis patah pada gambar terurai tersedia dalam rakitan lengkap. (tersedia pula dalam satuan terpisah).
- 9 Deskripsi warna
- 10 Catatan
  - Catatan ditulis dalam tanda kurung di kolom nama part.
- 11 Jumlah
  - Jumlah yang ditulis dalam tanda kurung menunjukkan part pilihan (optional part).
  - Jumlah yang ditandai dengan "N" menunjukkan part pilihan yang harus dipilih sebanyak yang diperlukan.
  - Jumlah yang diperlukan menunjukkan jumlah part yang dipakai di kelompok ini.
- 12 Nomor seri
- 13 Kode parts catalog
  - Jika kolom kode parts catalog kosong, berarti bahwa part berlaku untuk semua kode.
- 14
  - Part yang dikelilingi dengan garis titik-titik ..... dijelaskan pada blok lain.
- 15
  - Panah yang kosong di dalamnya ➡ menunjuk ke No. blok untuk part yang dikelilingi dengan garis titik-titik .....
- 16
  - Panah yang padat ➡ menunjuk ke No. blok dimana part yang bersangkutan terhubung.

### Jika parts telah direvisi



No. Ref.	No. Part	Deskripsi	Jumlah		No. Seri
			CBR250R STD B	ABS B	
1	45156-MCE-000	CLAMPER, R. FR. BRAKE HOSE ..	1	1	
2	45157-MCE-000	CLAMPER, L. FR. BRAKE HOSE ..	1	1	
3	61100-MCE-000ZA	FENDER COMP., FR. *NH411M*FORCE SILVER METALLIC	1	-	3J, 4J
	61100-MCE-000ZB	*PB284C*...CANDY PHOENIX BLUE	1	-	J, 2J
4	61101-MCE-000	PLATE, FR. FENDER (###).....	2	2	1008000
	61101-MCE-010	.....	2	2	1008001
5	61102-MCE-300	CUSHION, FR. FENDER ..... (BLACK)	2	2	
6	61105-MCE-000	STAY, FR. FENDER MOUNTING ...	2	2	
7	61107-MR7-000	COLLAR (6.5) .....	4	4	
8	96001-06020-00	BOLT, FLANGE, 6X20 .....	4	4	

Nomor telah dipakai sejak dari model pertama tanpa revisi.

Jika diperlihatkan pada sisi kiri, maka berlaku untuk model-model dari No. 1008001 dan nomor- nomor berikutnya.

Jika diperlihatkan pada sisi kanan, maka berlaku untuk model-model sampai No. 1008000.

- Part yang tercantum dengan "###" pada ujung nama part mempunyai jangka waktu pemasokan terbatas (part tidak dijual).

### Singkatan-singkatan yang dipakai di dalam parts catalog

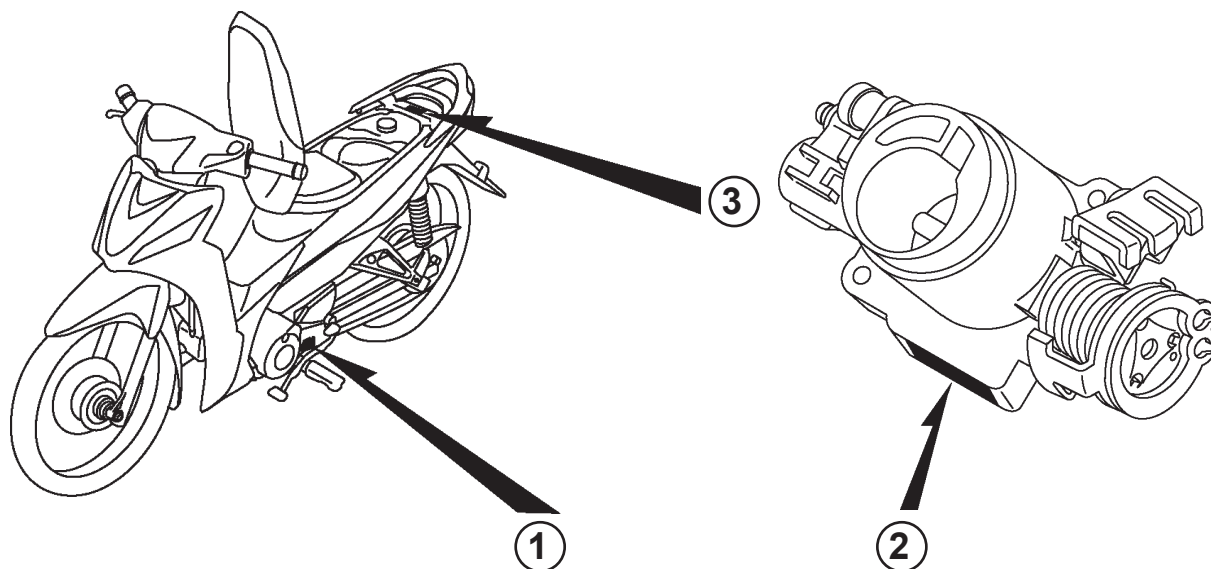
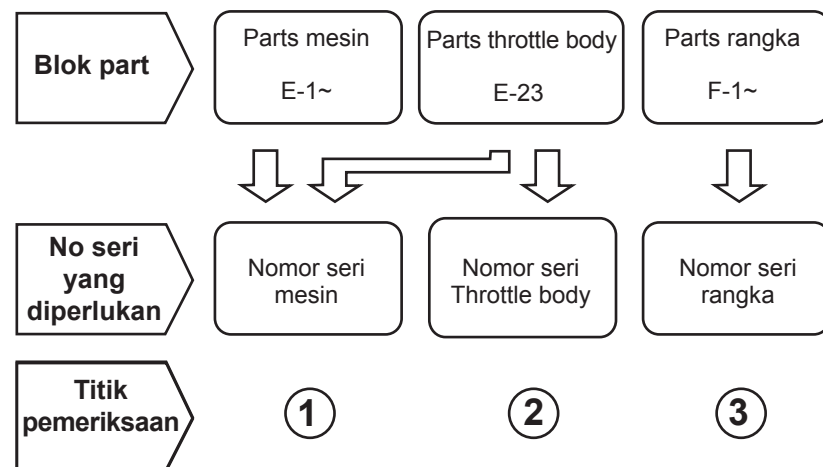


- "L." atau "R." pada uraian dari sebuah part merupakan singkatan dari sisi kiri (LEFT) atau sisi kanan (RIGHT). Kiri atau kanan ditentukan seakan-akan anda sedang duduk di tempat duduk sepeda motor.

### Singkatan-singkatan sebagai berikut dipakai di dalam parts catalog ini.

A ..... Ampere	L. .... Left
ABS ..... Anti-lock brake system	L (100L).. Link (100 Links)
A.C ..... Alternating current	L.E.D ..... Light emitted diode
A.M ..... Attaching mark	MM ..... Millimeter
ASSY ..... Assembly	MPH ..... Miles per hour
C.D.I. .... Capacitive discharge	R. .... Right
COMP. ... Complete	RR. .... Rear
D.C. .... Direct current	STD. .... Standard
EX. .... Exhaust	T (22T) ... Tooth (22 Teeth)
FR. .... Front	TCS ..... Traction control system
G ..... Gram	T.M. .... Transcript mark
HEX. .... Hexagonal	V ..... Volt
IN. .... Inlet	W ..... Watt
KPH ..... Kilometers per hour	WL ..... With labelling
	WOL ..... Without labelling



**Blok part dan pengecekan nomor seri**

### Model, kode parts catalog dan nomor seri yang berlaku

Model, kode parts catalog dan No. seri yang berlaku yang diberikan di dalam parts catalog ini dapat diidentifikasi sebagai berikut.

Model	No. Seri Mesin yang berlaku	No. Seri Rangka yang berlaku	No. identifikasi throttle body yang berlaku
TIPE FIT (AFS110MSE)	JBK1E000001~	MH1JBK1***K000001~	GQRSA A
TIPE SPOKE (AFS110MSE)	JBK2E000001~	MH1JBK2***K000001~	
TIPE CW (AFS110MCSE)	JBK3E000001~	MH1JBK3***K000001~	

\* Dari nomor identifikasi karburator/throttle body, hanya bagian yang digaris bawah di bawah ini yang dipakai untuk registrasi.

GQRSA A KC ア

### Tabel warna

- Ketika memesan part berwarna, bacalah tabel di bawah ini dan gunakan nomor part yang terdiri dari nomor part dasar yang bersangkutan yang telah ditambahkan kode warna part.

No.	MODEL		TIPE FIT (AFS110MSE)						
	WARNA		Black NH-1	Black NH-1	Black NH-1	Model yang berlaku		No kelompok yang berlaku	No Ref.
	Nama parts berwarna	No. dasar part				Model pertama yg berlaku	Model akhir yang berlaku		
1	COVER, RR. HANDLE	53206-K03-N30	ZA	ZA	ZA			F-7	7
2	COVER, FR. HANDLE	53205-K03-N30	ZA	ZA	ZA			F-7	6
3	COVER, FR. TOP	64500-K03-N30	ZD	ZD	ZD			F-44	1
4	COVER, L. BODY	64420-K03-N30	ZC	ZC	ZC			F-23-10	12
5	COVER, R. BODY	64410-K03-N50	ZC	ZC	ZC			F-23-10	11
6	COVER, CENTER	64340-K03-N30	ZA	ZA	ZA			F-23-10	6
7	COVER, L. BODY LOWER	64565-K03-N30	ZA	ZA	ZA			F-23-10	10
8	COVER, L. CENTER SIDE	64330-K03-N50	ZA	ZA	ZA			F-23-10	5
9	COVER, L. FR. LOWER	64475-K03-N50	ZA	ZA	ZA			F-44	4
10	COVER, MAIN PIPE	64310-K03-N30	ZA	ZA	ZA			F-44	2
11	COVER, R. BODY LOWER	64560-K03-N30	ZA	ZA	ZA			F-23-10	9
12	COVER, R. CENTER SIDE	64325-K03-N50	ZA	ZA	ZA			F-23-10	4
13	COVER, R. FR. LOWER	64470-K03-N50	ZA	ZA	ZA			F-44	3
14	COVER, TAIL	33708-K03-N50	ZA	ZA	ZA			F-23-10	1
15	COVER, TAIL LOWER	33709-K03-N30	ZA	ZA	ZA			F-36-10	7
16	FENDER A, FR.	61100-K03-N30	ZF	ZF	ZF			F-10	3
17	FENDER B, FR.	61200-KWW-640	-	-	-			F-10	4
18	FENDER ASSY., RR.	8010A-K03-N30	ZA	ZA	ZA			F-34	1
19	FENDER ASSY., RR. INNER	8015A-K03-N30	ZA	ZA	ZA			F-34	3
20	HUB, FR.	44601-KWB-600	-	-	-			F-14-20	5

No.	MODEL		TIPE FIT (AFS110MSE)						
	WARNA		Black NH-1	Black NH-1	Black NH-1	Model yang berlaku		No kelompok yang berlaku	No Ref.
	Nama parts berwarna	No. dasar part				Model pertama yg berlaku	Model akhir yang berlaku		
21	HUB, RR.	42601-KPH-900	-	-	-			F-19-10	9
22	MARK	86531-KYZ-710	ZA	ZA	ZA			F-50	2
23	MARK, HONDA	86101-K03-N30	ZA	ZA	ZA			F-50	1
24	MARK, HONDA	87110-KVB-N60	ZA	ZA	ZA			F-50	19
25	PANEL COMP., RR. BRAKE	43100-KWW-640	ZD	ZD	ZD			F-18	4
26	STRIPE A, L. BODY COVER	86648-K03-N50	ZC	ZB	ZA			F-50	14
27	STRIPE A, R. BODY COVER	86647-K03-N50	ZC	ZB	ZA			F-50	12
28	STRIPE B, L. BODY COVER	86862-K03-N50	ZC	ZB	ZA			F-50	18
29	STRIPE B, R. BODY COVER	86861-K03-N50	ZC	ZB	ZA			F-50	16
30	STRIPE, L. FR. TOP COVER	86642-K03-N50	ZC	ZB	ZA			F-50	8
31	STRIPE, R. FR. TOP COVER	86641-K03-N50	ZC	ZB	ZA			F-50	5
32	SWINGARM ASSY., RR.	5210B-KWW-A80	-	-	-			F-32	8
33	STRIPE L.	871X0-K03-N50	ZAL	ZBL	ZCL			F-50	1
34	STRIPE R.	871X0-K03-N50	ZAR	ZBR	ZCR			F-50	2

No.	MODEL		TIPE SPOKE (AFS110MSE)							
	WARNA		Black NH-1	Candy scarlet red R-333C	Vivid blue metallic B-210M	Bright lime green metallic GY-140M	Model yang berlaku		No kelompok yang berlaku	No Ref.
	Nama parts berwarna	No. dasar part					Model pertama yg berlaku	Model akhir yang berlaku		
1	COVER, RR. HANDLE	53206-K03-N30	ZA	ZA	ZA	ZA			F-7	7
2	COVER, FR. HANDLE	53205-K03-N30	ZA	ZA	ZA	ZA			F-7	6
3	COVER, FR. TOP	64500-K03-N30	ZD	ZC	ZB	ZA			F-44	1
4	COVER, L. BODY	64420-K03-N30	ZC	ZC	ZC	ZC			F-23-10	12
5	COVER, L. CENTER SIDE	64330-K03-N30	ZC	ZC	ZC	ZC			F-23-10	8
6	COVER, R. BODY	64410-K03-N30	ZC	ZC	ZC	ZC			F-23-10	11
7	COVER, R. CENTER SIDE	64325-K03-N30	ZC	ZC	ZC	ZC			F-23-10	7
8	COVER, CENTER	64340-K03-N30	ZA	ZA	ZA	ZA			F-23-10	6
9	COVER, L. BODY LOWER	64565-K03-N30	ZA	ZA	ZA	ZA			F-23-10	10
10	COVER, L. FR. LOWER	64475-K03-N30	ZF	ZF	ZF	ZF			F-44	4
11	COVER, MAIN PIPE	64310-K03-N30	ZA	ZA	ZA	ZA			F-44	2
12	COVER, R. BODY LOWER	64560-K03-N30	ZA	ZA	ZA	ZA			F-23-10	9
13	COVER, R. FR. LOWER	64470-K03-N30	ZF	ZF	ZF	ZF			F-44	3
14	COVER, TAIL	33708-K03-N30	ZC	ZC	ZC	ZC			F-23-10	1
15	COVER, TAIL LOWER	33709-K03-N30	ZA	ZA	ZA	ZA			F-36-10	7
16	FENDER A, FR.	61100-K03-N30	ZF	ZF	ZF	ZF			F-10	3
17	FENDER B, FR.	61200-KWW-640	-	-	-	-			F-10	4
18	FENDER ASSY., RR.	8010A-K03-N30	ZA	ZA	ZA	ZA			F-34	1
19	FENDER ASSY., RR. INNER	8015A-K03-N30	ZA	ZA	ZA	ZA			F-34	3
20	HUB, FR.	44601-KWB-600	-	-	-	-			F-14-20	5

No.	MODEL		TIPE SPOKE (AFS110MSE)							
	WARNA		Black NH-1	Candy scarlet red R-333C	Vivid blue metallic B-210M	Bright lime green metallic GY-140M	Model yang berlaku		No kelompok yang berlaku	No Ref.
	Nama parts berwarna	No. dasar part					Model pertama yg berlaku	Model akhir yang berlaku		
21	HUB, RR.	42601-K8H-900	-	-	-	-			F-19-10	9
22	MARK	86531-KYZ-710	ZA	ZA	ZA	ZA			F-50	2
23	MARK, HONDA	86101-K03-N30	ZA	ZA	ZA	ZA			F-50	1
24	MARK, HONDA	87110-KVB-N60	ZA	ZA	ZA	ZA			F-50	19
25	PANEL COMP., RR. BRAKE	43100-KWW-640	ZD	ZD	ZD	ZD			F-18	4
26	STRIPE A, L. BODY COVER	86648-K03-N30	ZC	ZC	ZB	ZA			F-50	13
27	STRIPE A, R. BODY COVER	86647-K03-N30	ZC	ZC	ZB	ZA			F-50	11
28	STRIPE B, L. BODY COVER	86862-K03-N30	ZC	ZC	ZB	ZA			F-50	17
29	STRIPE B, R. BODY COVER	86861-K03-N30	ZC	ZC	ZB	ZA			F-50	15
30	STRIPE, L. CENTER SIDE	86646-K03-N30	ZC	ZC	ZB	ZA			F-50	10
31	STRIPE, L. FR. TOP COVER	86642-K03-N40	ZD	ZC	ZB	ZA			F-50	7
32	STRIPE, R. CENTER SIDE	86645-K03-N30	ZC	ZC	ZB	ZA			F-50	9
33	STRIPE, R. FR. TOP COVER	86641-K03-N40	ZD	ZC	ZB	ZA			F-50	4
34	SWINGARM ASSY., RR.	5210B-KWW-A80	-	-	-	-			F-32	8
35	STRIPE L.	871X0-K03-N40	ZAL	ZBL	ZCL	ZDL			F-50	1
36	STRIPE R.	871X0-K03-N40	ZAR	ZBR	ZCR	ZDR			F-50	2

No.	MODEL		TIPE CW (AFS110MCSE)							
	WARNA		Black NH-1	Candy scarlet red R-333C	Vivid blue metallic B-210M	Bright lime green metallic GY-140M	Model yang berlaku		No kelompok yang berlaku	No Ref.
	Nama parts berwarna	No. dasar part					Model pertama yg berlaku	Model akhir yang berlaku		
1	COVER., RR. HANDLE	53206-K03-N30	ZA	ZA	ZA	ZA			F-7	7
2	COVER, FR. HANDLE	53205-K03-N30	ZA	ZA	ZA	ZA			F-7	6
3	COVER, FR. TOP	64500-K03-N30	ZD	ZC	ZB	ZA			F-44	1
4	COVER, L. BODY	64420-K03-N30	ZC	ZC	ZC	ZC			F-23-10	12
5	COVER, L. CENTER SIDE	64330-K03-N30	ZC	ZC	ZC	ZC			F-23-10	8
6	COVER, R. BODY	64410-K03-N30	ZC	ZC	ZC	ZC			F-23-10	11
7	COVER, R. CENTER SIDE	64325-K03-N30	ZC	ZC	ZC	ZC			F-23-10	7
8	COVER, CENTER	64340-K03-N30	ZA	ZA	ZA	ZA			F-23-10	6
9	COVER, L. BODY LOWER	64565-K03-N30	ZA	ZA	ZA	ZA			F-23-10	10
10	COVER, L. FR. LOWER	64475-K03-N30	ZF	ZF	ZF	ZF			F-44	4
11	COVER, MAIN PIPE	64310-K03-N30	ZA	ZA	ZA	ZA			F-44	2
12	COVER, R. BODY LOWER	64560-K03-N30	ZA	ZA	ZA	ZA			F-23-10	9
13	COVER, R. FR. LOWER	64470-K03-N30	ZF	ZF	ZF	ZF			F-44	3
14	COVER, TAIL	33708-K03-N30	ZC	ZC	ZC	ZC			F-23-10	1
15	COVER, TAIL LOWER	33709-K03-N30	ZA	ZA	ZA	ZA			F-36-10	7
16	FENDER A, FR.	61100-K03-N30	ZF	ZF	ZF	ZF			F-10	3
17	FENDER B, FR.	61200-KWW-640	-	-	-	-			F-10	4
18	FENDER ASSY., RR.	8010A-K03-N30	ZA	ZA	ZA	ZA			F-34	1
19	FENDER ASSY., RR. INNER	8015A-K03-N30	ZA	ZA	ZA	ZA			F-34	3
20	MARK	86531-KYZ-710	ZA	ZA	ZA	ZA			F-50	2

No.	MODEL		TIPE CW (AFS110MCSE)							
	WARNA		Black NH-1	Candy scarlet red R-333C	Vivid blue metallic B-210M	Bright lime green metallic GY-140M	Model yang berlaku		No kelompok yang berlaku	No Ref.
	Nama parts berwarna	No. dasar part					Model pertama yg berlaku	Model akhir yang berlaku		
21	MARK, HONDA	86101-K03-N30	ZA	ZA	ZA	ZA			F-50	1
22	MARK, HONDA	87110-KVB-N60	ZA	ZA	ZA	ZA			F-50	19
23	PANEL COMP., RR. BRAKE	43100-KWW-640	ZE	ZE	ZE	ZE			F-18	4
24	STRIPE A, L. BODY COVER	86648-K03-N30	ZC	ZC	ZB	ZA			F-50	13
25	STRIPE A, R. BODY COVER	86647-K03-N30	ZC	ZC	ZB	ZA			F-50	11
26	STRIPE B, L. BODY COVER	86862-K03-N30	ZC	ZC	ZB	ZA			F-50	17
27	STRIPE B, R. BODY COVER	86861-K03-N30	ZC	ZC	ZB	ZA			F-50	15
28	STRIPE, L. CENTER SIDE	86646-K03-N30	ZC	ZC	ZB	ZA			F-50	10
29	STRIPE, L. FR. TOP COVER	86642-K03-N30	ZD	ZC	ZB	ZA			F-50	6
30	STRIPE, R. CENTER SIDE	86645-K03-N30	ZC	ZC	ZB	ZA			F-50	9
31	STRIPE, R. FR. TOP COVER	86641-K03-N30	ZD	ZC	ZB	ZA			F-50	3
32	SWINGARM ASSY., RR.	5210B-KWW-A80	-	-	-	-			F-32	8
33	WHEEL, FR.	44601-KWW-AIZ	-	-	-	-			F-14-40	4
34	WHEEL, RR.	42601-KTM-872	ZA	ZA	ZA	ZA			F-19-30	9
35	STRIPE, L.	871X0-K03-N30	ZAL	ZBL	ZCL	ZDL			F-50	1
36	STRIPE, R.	871X0-K03-N30	ZAR	ZBR	ZCR	ZDR			F-50	2



## Selang bahan bakar, selang untuk keperluan umum dan selang vinyl

- Selang bahan bakar, selang pemakaian umum dan selang vinyl yang standard dapat diganti dengan part borongan yang dijual dalam bentuk gulungan.
- Sewaktu memesan part pengganti untuk selang bahan bakar, selang pemakaian umum dan selang vinyl yang standard, pakailah nomor part borongan yang dicantumkan pada parts catalog dalam tanda kurung ( ) di bawah nama part, atau pakailah catalog di bawah.  
(Panjang standard part borongan adalah 1 m, akan tetapi, yang dicantumkan di dalam catalog dengan < > tersedia dalam panjang 3 m dan 8 m)
- Sewaktu akan memasang selang borongan pengganti, potong dalam panjang yang sama seperti pada part standard.  
(Untuk cara pemotongan part borongan, dan cara pemesanan dsb., bacalah manual servis dan instruksi yang diberikan pada part borongan)
- Daftar di bawah adalah catalog dari nomor part standard dan nomor part borongan. Perhatikan bahwa nomor-nomor itu hanya berlaku untuk part pengganti yang terdaftar saja.

Selang/Pipa bahan bakar			
No part standard	No. part borongan	Part borongan	
		Diameter dalam (mm)	Panjang (m)
95001-30xxx-2x	95001-30001-20M	3,0	1
95001-30xxx-3x	95001-30001-30M	3,0	1
95001-30xxx-4x	95001-30001-40M	3,0	1
95001-35xxx-2x	95001-35001-50M <95001-35003-50M>	3,5	1 3
95001-35xxx-3x	95001-35001-60M <95001-35003-60M>	3,5	1
95001-35xxx-4x	95001-35001-60M <95001-35003-60M>	3,5	1 3
95001-35xxx-5x	95001-35001-50M <95001-35003-50M>	3,5	1 3
95001-35xxx-6x	95001-35001-60M <95001-35003-60M>	3,5	1 3
95001-45xxx-2x	95001-45001-50M <95001-45003-50M>	4,5	1 3
95001-45xxx-3x	95001-45001-60M <95001-45003-60M> <95001-45008-60M>	4,5	1 3 8
95001-45xxx-4x	95001-45001-60M <95001-45003-60M> <95001-45008-60M>	4,5	1 3 8
95001-45xxx-5x	95001-45001-50M <95001-45003-50M>	4,5	1 3
95001-45xxx-6x	95001-45001-60M <95001-45003-60M> <95001-45008-60M>	4,5	1 3 8
95001-55xxx-2x	95001-55001-50M <95001-55003-50M> <95001-55008-50M>	5,5	1 3 8

Selang/Pipa bahan bakar			
No part standard	No. part borongan	Part borongan	
		Diameter dalam (mm)	Panjang (m)
95001-55xxx-3x	95001-55001-60M <95001-55003-60M> <95001-55008-60M>	5,5	1 3 8
95001-55xxx-4x	95001-55001-60M <95001-55003-60M> <95001-55008-60M>	5,5	1 3 8
95001-55xxx-5x	95001-55001-50M <95001-55003-50M> <95001-55008-50M>	5,5	1 3 8
95001-55xxx-6x	95001-55001-60M <95001-55003-60M> <95001-55008-60M>	5,5	1 3 8
95001-75xxx-2x	95001-75001-50M <95001-75003-50M>	7,5	1 3
95001-75xxx-3x	95001-75001-60M <95001-75003-60M> <95001-75008-60M>	7,5	1 3 8
95001-75xxx-4x	95001-75001-60M <95001-75003-60M> <95001-75008-60M>	7,5	1 3 8
95001-75xxx-5x	95001-75001-50M <95001-75003-50M>	7,5	1 3
95001-75xxx-6x	95001-75001-60M <95001-75003-60M> <95001-75008-60M>	7,5	1 3 8
95001-80xxx-2x	95001-80001-50M	8,0	1
95001-80xxx-3x	95001-80001-60M	8,0	1
95001-80xxx-4x	95001-80001-60M	8,0	1
95001-80xxx-5x	95001-80001-50M	8,0	1
95001-80xxx-6x	95001-80001-60M	8,0	1

Pipa vinyl				
No part standard	No. part borongan	Part borongan		
		Diameter dalam (mm)	Diameter dalam (mm)	Panjang (m)
95003-01xxx-3x	95003-01001-60M <95003-01003-60M>	2,9	6,8	1 3
95003-01xxx-60	95003-01001-60M <95003-01003-60M>	2,9	6,8	1 3
95003-03xxx-3x	95003-03001-60M <95003-03003-60M>	3,0	6,0	1 3
95003-03xxx-60	95003-03001-60M <95003-03003-60M>	3,0	6,0	1 3
95003-05xxx-3x	95003-05001-60M <95003-05003-60M> <95003-05008-60M>	3,5	6,5	1 3 8
95003-05xxx-60	95003-05001-60M <95003-05003-60M> <95003-05008-60M>	3,5	6,5	1 3 8
95003-07xxx-1x	95003-07001-10M <95003-07003-10M> <95003-07008-10M>	4,0	7,0	1 3 8
95003-07xxx-20	95003-07001-10M <95003-07003-10M> <95003-07008-10M>	4,0	7,0	1 3 8
95003-07xxx-3x	95003-07001-60M <95003-07003-60M> <95003-07008-60M>	4,0	7,0	1 3 8
95003-07xxx-60	95003-07001-60M <95003-07003-60M> <95003-07008-60M>	4,0	7,0	1 3 8
95003-07xxx-7x	95003-07001-70M <95003-07003-70M> <95003-07008-70M>	4,0	7,0	1 3 8
95003-08xxx-1x	95003-08001-10M <95003-08003-10M> <95003-08008-10M>	4,5	6,5	1 3 8
95003-09xxx-3x	95003-09001-60M <95003-09003-60M>	4,5	8,0	1 3
95003-09xxx-60	95003-09001-60M <95003-09003-60M>	4,5	8,0	1 3
95003-10xxx-1x	95003-10001-10M <95003-10003-10M>	5,0	8,0	1 3
95003-10xxx-20	95003-10001-10M <95003-10003-10M>	5,0	8,0	1
95003-10xxx-3x	95003-10001-60M <95003-10003-60M>	5,0	8,0	1 3
95003-10xxx-60	95003-10001-60M <95003-10003-60M>	5,0	8,0	1 3
95003-11xxx-3x	95003-11001-60M <95003-11003-60M> <95003-11008-60M>	5,0	9,0	1 3 8
95003-11xxx-60	95003-11001-60M <95003-11003-60M> <95003-11008-60M>	5,0	9,0	1 3 8
95003-12xxx-1x	95003-12001-10M <95003-12003-10M> <95003-12008-10M>	5,0	7,0	1 3 8
95003-12xxx-20	95003-12001-10M <95003-12003-10M> <95003-12008-10M>	5,0	7,0	1 3 8

Pipa vinyl				
No part standard	No. part borongan	Part borongan		
		Diameter dalam (mm)	Diameter dalam (mm)	Panjang (m)
95003-14xxx-1x	95003-14001-10M <95003-14003-10M>	6,0	9,0	1 3
95003-14xxx-20	95003-14001-10M <95003-14003-10M>	6,0	9,0	1 3
95003-14xxx-3x	95003-14001-60M <95003-14003-60M>	6,0	9,0	1 3
95003-17xxx-1x	95003-17001-10M <95003-17003-10M>	7,0	9,0	1 3
95003-19xxx-1x	95003-19001-10M <95003-19003-10M> <95003-19008-10M>	7,0	11,0	1 3 8
95003-19xxx-20	95003-19001-10M <95003-19003-10M> <95003-19008-10M>	7,0	11,0	1 3 8
95003-19xxx-3x	95003-19001-60M <95003-19003-60M> <95003-19008-60M>	7,0	11,0	1 3 8
95003-19xxx-60	95003-19001-60M <95003-19003-60M> <95003-19008-60M>	7,0	11,0	1 3 8
95003-21xxx-1x	95003-21001-10M <95003-21003-10M>	8,0	9,0	1
95003-21xxx-20	95003-21001-10M <95003-21003-10M>	6,0	9,0	1 3
95003-23xxx-1x	95003-23001-10M <95003-23003-10M>	8,0	12,0	1 3
95003-23xxx-20	95003-23001-10M <95003-23003-10M>	8,0	12,0	1 3
95003-23xxx-3x	95003-23001-60M <95003-23003-60M> <95003-23008-60M>	8,0	12,0	1 3 8
95003-23xxx-60	95003-23001-60M <95003-23003-60M> <95003-23008-60M>	8,0	12,0	1 3 8
95003-25xxx-1x	95003-25001-10M <95003-25003-10M>	9,0	11,0	1 3
95003-25xxx-20	95003-25001-10M <95003-25003-10M>	9,0	11,0	1 3
95003-25xxx-3x	95003-25001-60M <95003-25003-60M>	9,0	11,0	1 3
95003-25xxx-7x	95003-25001-70M <95003-25003-70M>	9,0	11,0	1 3
95003-27xxx-1x	95003-27001-10M <95003-27003-10M>	9,0	13,0	1 3
95003-27xxx-20	95003-27001-10M <95003-27003-10M>	9,0	13,0	1 3
95003-27xxx-3x	95003-27001-60M <95003-27003-60M>	9,0	13,0	1 3
95003-27xxx-60	95003-27001-60M <95003-27003-60M>	9,0	13,0	1 3
95003-33xxx-1x	95003-33001-10M <95003-33003-10M>	10,0	14,0	1 3
95003-33xxx-20	95003-33001-10M <95003-33003-10M>	10,0	14,0	1 3

Pipa vinyl				
No part standard	No. part borongan	Part borongan		
		Diameter dalam (mm)	Diameter dalam (mm)	Panjang (m)
95003-36xxx-1x	95003-36001-10M <95003-36003-10M> <95003-36008-10M>	11,0	13,0	1 3 8
95003-36xxx-20	95003-36001-10M <95003-36003-10M> <95003-36008-10M>	11,0	13,0	1 3 8
95003-37xxx-3x	95003-37001-60M <95003-37003-60M>	11,0	15,0	1 3
95003-37xxx-60	95003-37001-60M <95003-37003-60M>	11,0	15,0	1 3
95003-38xxx-1x	95003-38001-10M <95003-38003-10M>	12,0	13,0	1 3
95003-38xxx-20	95003-38001-10M <95003-38003-10M>	12,0	13,0	1 3
95003-39xxx-1x	95003-39001-10M <95003-39003-10M>	12,0	14,0	1 3
95003-39xxx-20	95003-39001-10M <95003-39003-10M>	12,0	14,0	1 3
95003-40xxx-20	95003-40001-10M <95003-40003-10M>	12,0	16,0	1 3
95003-40xxx-3x	95003-40001-60M <95003-40003-60M>	12,0	16,0	1 3
95003-40xxx-60	95003-40001-60M <95003-40003-60M>	12,0	16,0	1 3
95003-43xxx-1x	95003-43001-10M <95003-43003-10M> <95003-43008-10M>	13,0	15,0	1 3 8
95003-43xxx-20	95003-43001-10M <95003-43003-10M> <95003-43008-10M>	13,0	15,0	1 3 8
95003-45xxx-1x	95003-45001-10M <95003-45003-10M> <95003-45008-10M>	14,0	18,0	1 3 8
95003-45xxx-20	95003-45001-10M <95003-45003-10M> <95003-45008-10M>	14,0	18,0	1 3 8
95003-50xxx-1x	95003-50001-10M <95003-50003-10M>	16,0	19,0	1 3
95003-50xxx-20	95003-50001-10M <95003-50003-10M>	16,0	19,0	1 3
95003-50xxx-3x	95003-50001-60M <95003-50003-60M>	16,0	19,0	1 3
95003-55xxx-1x	95003-55001-10M <95003-55003-10M>	17,5	20,5	1 3
95003-55xxx-20	95003-55001-10M <95003-55003-10M>	17,5	20,5	1 3
95003-60xxx-1x	95003-60001-10M <95003-60003-10M>	22,0	27,0	1 3
95003-60xxx-20	95003-60001-10M <95003-60003-10M>	22,0	27,0	1 3
95003-60xxx-3x	95003-60001-60M <95003-60003-60M>	22,0	27,0	1 3
95003-60xxx-60	95003-60001-60M <95003-60003-60M>	22,0	27,0	1 3

Selang pemakaian umum			
No part standard	No. part borongan	Part borongan	
		Diameter dalam (mm)	Panjang (m)
95005-11xxx-3x	95005-11001-30M	11,0	1
95005-11xxx-5x	95005-11001-50M	11,0	1
95005-12xxx-1x	95005-12001-10M <95005-12003-10M>	12,0	1 3
95005-12xxx-2x	95005-12001-20M	12,0	1
95005-12xxx-3x	95005-12001-30M	12,0	1
95005-12xxx-5x	95005-12001-50M	12,0	1
95005-14xxx-1x	95005-14001-10M	14,0	1
95005-14xxx-2x	95005-14001-20M <95005-14003-20M>	14,0	1 3
95005-14xxx-3x	95005-14001-30M	14,0	1
95005-14xxx-5x	95005-14001-50M	14,0	1
95005-17xxx-1x	95005-17001-10M	17,0	1
95005-17xxx-2x	95005-17001-20M	17,0	1
95005-17xxx-3x	95005-17001-30M	17,0	1
95005-17xxx-5x	95005-17001-50M	17,0	1
95005-30xxx-3x	95005-30001-30M	3,0	1
95005-30xxx-5x	95005-30001-50M	3,0	1
95005-35xxx-1x	95005-35001-10M <95005-35003-10M> <95005-35008-10M>	3,5	1 3 8
95005-35xxx-2x	95005-35001-20M	3,5	1
95005-35xxx-3x	95005-35001-30M	3,5	1
95005-35xxx-4x	95005-35001-10M <95005-35003-10M> <95005-35008-10M>	3,5	1 3 8
95005-35xxx-5x	95005-35001-50M	3,5	1
95005-45xxx-1x	95005-45001-10M <95005-45003-10M> <95005-45008-10M>	4,5	1 3 8
95005-45xxx-2x	95005-45001-20M	4,5	1
95005-45xxx-3x	95005-45001-30M	4,5	1

Selang pemakaian umum			
No part standard	No. part borongan	Part borongan	
		Diameter dalam (mm)	Panjang (m)
95005-45xxx-4x	95005-45001-10M <95005-45003-10M> <95005-45008-10M>	4,5	1 3 8
95005-45xxx-5x	95005-45001-50M	4,5	1
95005-50xxx-3x	95005-50001-30M <95005-50003-30M>	5,0	1 3
95005-50xxx-5x	95005-50001-50M	5,0	1
95005-55xxx-1x	95005-55001-10M <95005-55003-10M> <95005-55008-10M>	5,3	1 3 8
95005-55xxx-2x	95005-55001-20M <95005-55003-20M>	5,3	1 3
95005-55xxx-4x	95005-55001-10M <95005-55003-10M> <95005-55008-10M>	5,3	1 3 8
95005-65xxx-1x	95005-65001-10M <95005-65003-10M>	6,5	1 3
95005-65xxx-2x	95005-65001-20M	6,5	1
95005-70xxx-3x	95005-70001-30M <95005-70003-30M>	7,0	1 3
95005-70xxx-5x	95005-70001-50M	7,0	1
95005-75xxx-1x	95005-75001-10M <95005-75003-10M>	7,3	1 3
95005-75xxx-2x	95005-75001-20M	7,3	1
95005-80xxx-1x	95005-80001-10M <95005-80003-10M>	8,0	1 3
95005-80xxx-2x	95005-80001-20M	8,0	1
95005-80xxx-3x	95005-80001-30M	8,0	1
95005-80xxx-5x	95005-80001-50M	8,0	1
95005-91xxx-3x	95005-91001-30M	12,0	1
95005-91xxx-5x	95005-91001-50M	12,0	1
95005-92xxx-3x	95005-92001-30M	12,0	1
95005-92xxx-5x	95005-92001-50M	12,0	1

CATATAN: X ditampilkan untuk mewakili angka yang dihilangkan dan huruf-huruf alfabet romawi.

**HATI-HATI : BERBAHAYA sekali apabila selang bahan bakar tertukar dengan selang pemakaian umum atau selang vinyl.**

Jangan sekali-kali menggunakan selang pemakaian umum atau selang vinyl sebagai pengganti selang bahan bakar atau sebaliknya. Selalu pakai nomor part borongan yang tepat pada parts catalog, mengikuti service manual atau instruksi-instruksi yang menyertai part borongan.

• **Nomor part borongan untuk selang bahan bakar, selang pemakaian umum dan selang vinyl.**

(Contoh)

9 5 0 0 1 - 7 5 0 0 1 - 5 0 M

Nomor part borongan: Menunjuk ke part borongan.

Kode penandaan (tipe selang): (selang bahan bakar dan selang pemakaian umum).

Ubah kode (untuk selang tambahan): (Selang vinyl)

• Menunjukkan tanda nomor atau urutan perubahan, namun, kode untuk part borongan harus benar- benar 0 (nol).

Tipe kode:

Selang bahan bakar 2: Kepangan merah di luar (dia. dalam 3 mm saja)  
5: Kepangan hitam di dalam  
3: Merah (dia. dalam 3 mm saja)  
4: Abu-abu dengan garis merah (dia. dalam 3 mm saja)  
6: Hitam

Selang vinyl 1: Tembus pandang  
2: Hitam  
3: Merah muda  
6: Merah muda  
7: Hitam pucat

Selang umum 1: Abu-abu  
2: Abu-abu  
3: Hitam  
5: Hitam

Panjang: 001: 1 m (standard)  
003: 3 m  
008: 8 m

Kode D.D.: (selang bahan bakar dan selang pemakaian umum)

30: 3,0 mm	11: 11 mm
35: 3,5 mm	91: 12 mm (dia. luar 15) mm
45: 4,5 mm	92: 12 mm (dia. luar 16) mm
50: 5,0 mm	12: 12 mm (dia. luar 17) mm
55: 5,3 mm, 5,5 mm	14: 14 mm
65: 6,5 mm	17: 17 mm
70: 7,0 mm	
75: 7,3 mm, 7,5 mm	
80: 8,0 mm	

Kode DD./DL.: (selang vinyl)

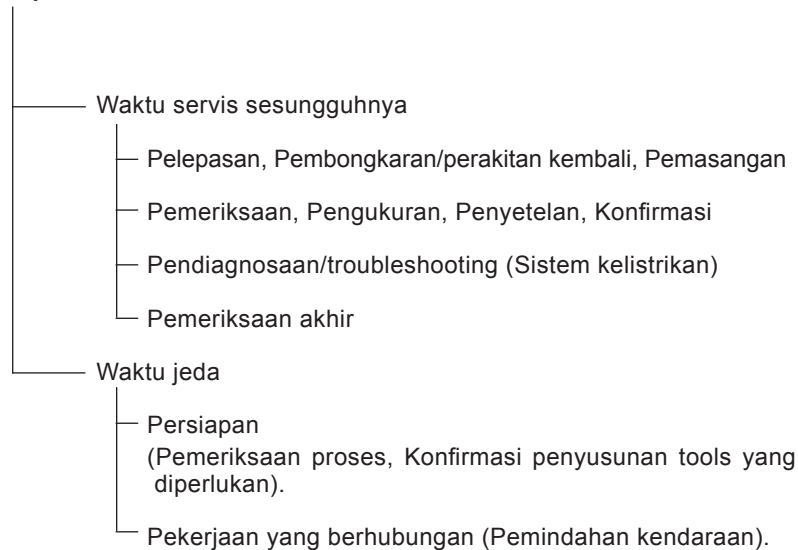
01: ID. 2,9 OD. 6,8 mm	14: ID. 6,0 OD. 9,0 mm	37: ID. 11,0 OD. 15,0 mm
03: ID. 3,0 OD. 6,0 mm	17: ID. 7,0 OD. 9,0 mm	38: ID. 12,0 OD. 13,0 mm
05: ID. 3,5 OD. 6,5 mm	19: ID. 7,0 OD. 11,0 mm	39: ID. 12,0 OD. 14,0 mm
07: ID. 4,0 OD. 7,0 mm	21: ID. 8,0 OD. 9,0 mm	40: ID. 12,0 OD. 16,0 mm
08: ID. 4,5 OD. 6,5 mm	23: ID. 8,0 OD. 12,0 mm	43: ID. 13,0 OD. 15,0 mm
09: ID. 4,5 OD. 8,0 mm	25: ID. 9,0 OD. 11,0 mm	45: ID. 14,0 OD. 18,0 mm
12: ID. 5,0 OD. 7,0 mm	27: ID. 9,0 OD. 13,0 mm	50: ID. 16,0 OD. 19,0 mm
10: ID. 5,0 OD. 8,0 mm	33: ID. 10,0 OD. 14,0 mm	55: ID. 17,5 OD. 20,5 mm
11: ID. 5,0 OD. 9,0 mm	36: ID. 11,0 OD. 13,0 mm	60: ID. 22,0 OD. 27,0 mm

Tipe selang: 1: Selang bahan bakar  
3: Selang vinyl  
5: Selang umum

## FLAT RATE SERVICE TIME

Flat rate service time (FRT) adalah waktu standard yang diperlukan untuk menyervis sebuah sepeda motor, yang terdaftar di dalam parts catalog ini untuk membantu AHASS mengontrol proses kerja yang sesungguhnya dan menghitung biaya servis dengan memakai FRT sebagai patokan.

### Sistem penentuan FRT



\* Waktu jeda ditentukan dengan mengalikan waktu servis sesungguhnya dengan koefisien tertentu.

### Metode Penulisan

Bagian-bagian yang diservis yang diperlihatkan di dalam teks yang tercantum dengan waktu pekerjaan part-part yang diganti sebagai subyeknya. Bagian-bagian lain yang diservis yang tidak menggunakan penggantian parts (pelepasan/pemasangan, penyetelan, pemeriksaan/pengukuran, dan pekerjaan lain) tercantum secara bersama pada bagian pendahuluan yang digolongkan menurut jenis pekerjaan.

### Standard penentuan FRT

- Sistem desimal (dalam satuan 0,1) dipakai untuk menentukan FRT oleh karena mudah untuk menghitung upah.  
Contoh: (0,1) → 6 menit, (0,2) → 12 menit  
 $[Ongkos \text{ jasa per jam}] \times [FRT] = [\text{Upah}]$
- FRT ditentukan dengan tool (perkakas) tangan.
- Bagian-bagian yang diservis dan FRT dapat berubah tergantung pada pengembangan tools dan peralatan servis serta perbaikan pada prosedur servis.

**Prosedur kerja**

- Oleh karena prosedur kerja ditentukan berdasarkan waktu kerja dengan metode kerja yang diuraikan di dalam Buku Pedoman Reparasi, pakailah Buku ini sebagai pegangan.
- Pekerjaan servis yang memerlukan waktu singkat harus tetap memperhatikan keamanan pekerjaan dan garansi dari sepeda motor dalam penentuan bagian-bagian yang diservis yang tidak dimuat di dalam Buku Pedoman Reparasi.
- Pada dasarnya pekerjaan dilakukan oleh satu orang, dan apabila diperlukan dua atau lebih orang untuk mengerjakannya, penentuan waktu kerja dilakukan sebagai waktu total untuk sejumlah orang tersebut.
- Nilai yang ditentukan untuk tingkat kemampuan seorang pekerja adalah tiga tahun pengalaman dalam perbaikan kendaraan-kendaraan Honda sebagai standard.
- Special tools dan peralatan servis yang dipakai dalam penentuan FRT adalah yang ditentukan atau dianjurkan di dalam Buku Pedoman Reparasi.

**Bagian yang diservis yang tidak ada FRTnya**

- Aksesori dan parts yang diservis yang tidak terdaftar di dalam parts catalog ini.
- Lokasi-lokasi yang mengalami sedikit sekali pemburukan kondisi atau kerusakan dalam pemakaian normal.
- Pekerjaan servis yang dapat diselesaikan dengan sekali sentuh.
- Pekerjaan servis yang jarang sekali dilakukan (yaitu yang jarang sekali mengalami masalah dan frekuensi servis).
- \* Jika FRT tidak tercantum, hitunglah upah kerja berdasarkan perkiraan waktu kerja sesungguhnya.

**Pekerjaan yang tidak ada FRTnya**

- Pembuangan oli dan cairan coolant, Waktu tunggu untuk pemanasan mesin dan sebagainya.
- Pekerjaan tambahan yang meliputi pelepasan/pemasangan perlengkapan luar yang standard.
- Waktu tidak langsung untuk melakukan servis dengan mendatangi pembeli motor, tukar tambah, dan pengiriman motor.
- Waktu tidak langsung yang diperlukan untuk pemesanan dan penyerahan parts.
- Ongkos untuk bahan perekat, grease, dsb. yang dipakai untuk pekerjaan servis.

**Penjelasan FRT dengan menggunakan contoh**  
(Contoh mungkin berbeda dari item yang tercantum)

No. Ref.	L.O.N.	(Nomor ref. relatif) Deskripsi	F.R.T.
① ②	111118	(1, 3, 4, 7) CAMSHAFT .....	② 4.5
③	111118A	⑥ • Termasuk: Penyetelan renggang klep Ganti rocker arm tambahkan .....	⑤ 1.0


- ① No. Referensi dari gambar part yang menunjukkan lokasi kerja untuk penggantian.
- ② FRT adalah singkatan dari Flat Rate Time menunjukkan waktu servis standard yang dibutuhkan untuk penggantian.
- ③ LON adalah singkatan dari Labor Operation Number, yaitu klasifikasi dari item servis dengan kode unit kerja.  
Kode kerja yang sama digunakan tidak tergantung dari model.  
Pengerjaan standard ditandai dengan kode 6 digit, dan pengerjaan tambahan ditandai dengan kode 7 digit.
- ④ Menyatakan penggantian camshaft dan FRT4,5.
- ⑤ Menyatakan bahwa FRT1,0 akan ditambahkan jika pekerjaan tambahan (penggantian rocker arm) dilakukan sehubungan dengan penggantian camshaft.

- ⑥ Menyatakan isi pekerjaan yang termasuk di dalam bagian yang diservis.
- ⑦ Menyatakan No. referensi yang pekerjaan dan waktunya adalah sama dengan FRT4,5 untuk camshaft.

(Daerah jangkauan aplikasi terbatas pada bagian-bagian yang diservis tanpa penentuan LON di dalam kelompok yang sama)

**Cara mencari bagian yang diservis dengan memakai contoh**  
(penggantian camshaft)

Buka ke halaman blok dimana gambar spare part camshaft diperlihatkan.



Carilah gambar camshaft, dan carilah bagian yang diservis dan FRT yang sesuai dengan No. referensi.

Tanda penunjuk untuk pencantuman bagian-bagian yang diservis yang terdapat lanjutan pada halaman berikutnya

No. Ref.	L.O.N.	(Nomor ref. relatif) Deskripsi	F.R.T.
2	111118	CAMSHAFT .....	4,5
	.	.	.
	.	.	.

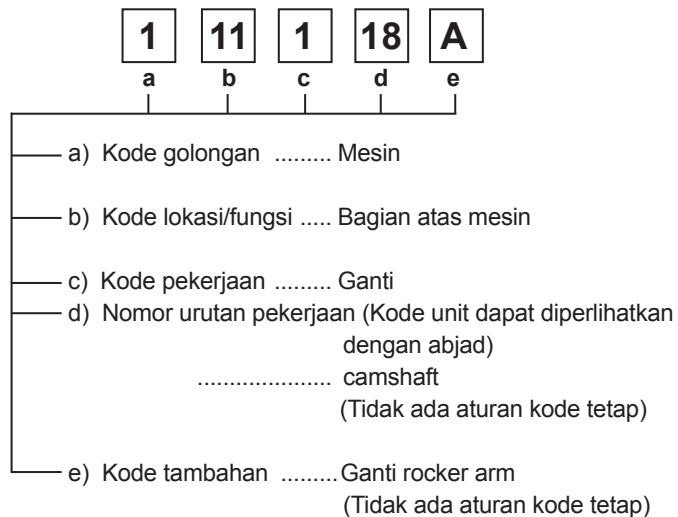
+

Tanda yang diperlihatkan pada baris terakhir.

Kelompok yang tidak ada penentuan FRT

No. Ref.	L.O.N.	(Nomor ref. relatif) Deskripsi	F.R.T.
		TIDAK ADA INFORMASI .....	

• Sistem kode LON



1	11	1	18	A
---	----	---	----	---

a

c

a) Kode kategori dan klasifikasi

Kode	Kategori
1	Mesin
2	Transmisi
3	Bahan bakar & Pembuangan gas
4	Rangka & Badan
5	Kemudi/Suspensi
6	Kelistrikan
7	Roda/Rem
8	Alat pengontrol/instrumen
9	-
0	-

c) Kode pekerjaan dan klasifikasi

Kode	Kategori pekerjaan
1	Ganti, Pelepasan/Pemasangan, Ganti
2	Overhaul
3	Setel, Balans
4	(Pekerjaan yang berhubungan dengan pengecatan: Lapisan-atas)
5	Test, Pemeriksaan/diagnosa, Pengukuran, Pemeriksaan
6	(Pekerjaan yang berhubungan dengan overhaul: Rebore = korter)
7	(Pekerjaan yang berhubungan dengan overhaul: Reseal = perapatan kembali)
8	(Resurface = Pembentukan kembali permukaan)
9	(Pekerjaan yang berhubungan dengan pengecatan: Refinish = perhalus permukaan)
0	Perbaikan, Pembersihan, Pembuangan angin palsu



Bagian utama yang diservis tanpa memakai spare parts

- (1) Pelepasan/Pemasangan, (2) Penyetelan,  
(3) Pemeriksaan/Pengukuran, (5) Pekerjaan lain  
[E: Mesin, F: Rangka]

**\* PEKERJAAN LAIN SELAIN PENGANTIAN PARTS**

**(1) Pelepasan dan Pemasangan**

Set untuk konfigurasi dengan parts dilepaskan dari kendaraan.

	LON	DESKRIPSI	FRT
E	1101E5	<b>MEMIRINGKAN ASSY. MESIN - PELEPASAN/PEMASANGAN</b> TERMASUK: Semua penyetelan yang diperlukan	1,2
	3111D5	<b>ASSY. THROTTLE BODY- PELEPASAN/PEMASANGAN</b>	0,9
	1101E6	<b>PEMISAHAN CRANKCASE</b> TERMASUK: Penurunan dan pemasangan mesin	2,7

**(2) Penyetelan**

	LON	DESKRIPSI	FRT
E	3143A0	<b>PUTARAN STASIONER MESIN - PENYETELAN</b>	0,1
	2123A0	<b>KOPLING-PENYETELAN</b>	0,1
	6143A1	<b>BUSI-PENYETELAN/PEMBERSIHAN</b>	0,1
	1113A0	<b>JARAK RENGANG KLEP - PENYETELAN</b> CATATAN: Untuk 1 kendaraan	0,3
F	6163A0	<b>LAMPU DEPAN - MENGARAHKAN</b>	0,1
	2133A0	<b>RANTAI RODA-PENYETELAN</b>	0,1
	7113A1	<b>REM BELAKANG - PENYETELAN</b> TIDAK TERMASUK : Penyetelan kanvas rem belakang	0,1
	3113A3	<b>CARA KERJA GAS - PENYETELAN</b>	0,1

**(3) Pemeriksaan, Pengukuran**

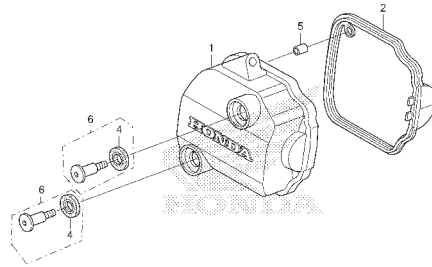
	LON	DESKRIPSI	FRT
E	1115A0	<b>TEKANAN KOMPRESSI - PENGUKURAN</b>	0,1
	6145A0	<b>WAKTU PENGAPIAN - PEMERIKSAAN</b>	0,2
F	6105A0	<b>BATTERY - PEMERIKSAAN TINGGI PERMUKAAN ELECTROLYTE &amp; PENGISIAN MUATAN LISTRIK</b>	0,2

**(5) Pekerjaan lain**

	LON	DESKRIPSI	FRT
E	1130A1	<b>SARINGAN KASA OLI - PEMBERSIHAN</b>	0,6
F	7110A0	<b>REM DEPAN - PEMBUANGAN ANGIN PALSU</b>	0,2
	3115A3	<b>PENGENALAN INISIALISASI ECM</b>	0,1

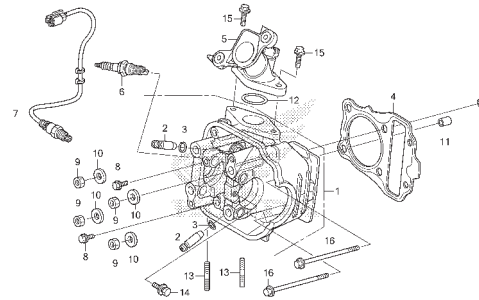
# KELOMPOK MESIN

**E-1 CYLINDER HEAD COVER**



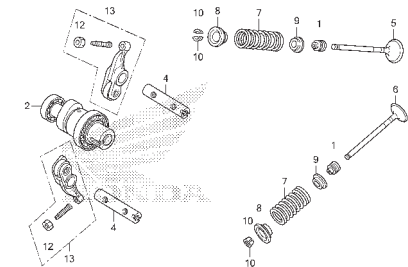
K03EE0101

**E-2 CYLINDER HEAD**



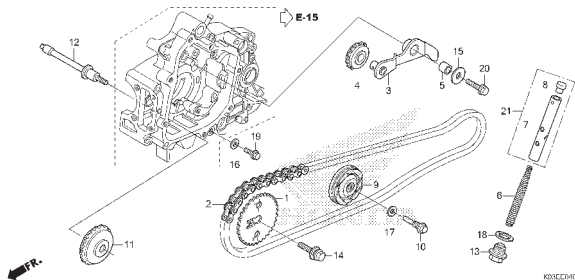
K03E0100

**E-3 CAMSHAFT/VALVE**



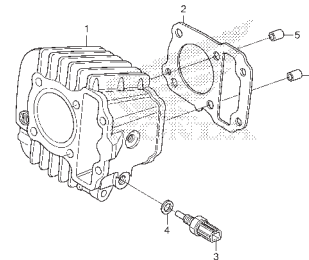
K03EE0200

**E-4 CAM CHAIN/TENSIONER**



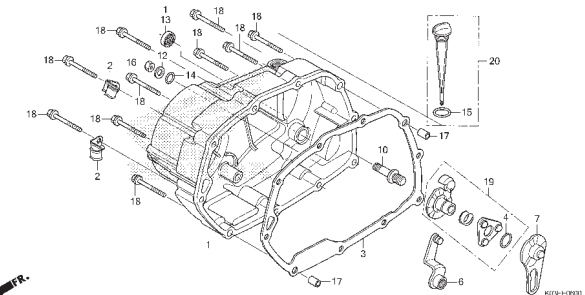
K03EE0100

**E-5 CYLINDER**



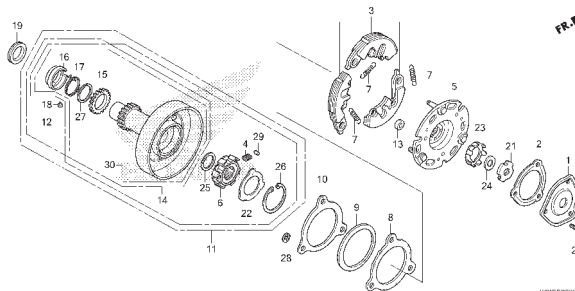
K03E0100

**E-6 RIGHT CRANKCASE COVER**



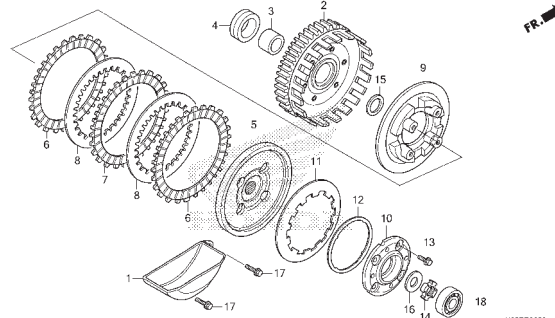
K03E0100

**E-7 ONE WAY CLUTCH**



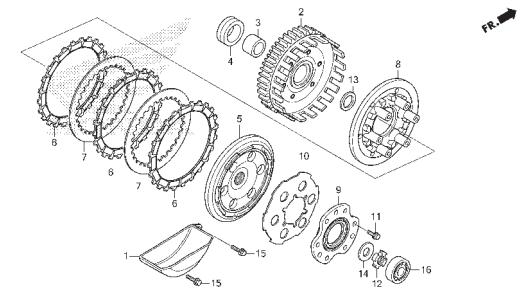
K03EE0100

**E-8 CLUTCH(FC)**



K03EE0100

**E-8-1 CLUTCH(EX)**

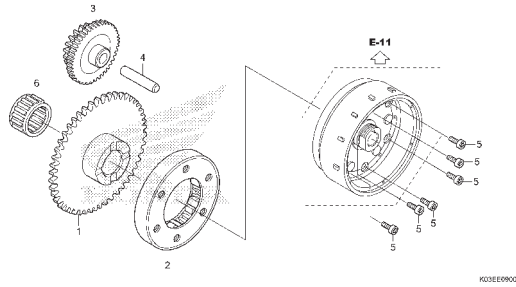


K03EE0100

# KELOMPOK MESIN

E-9

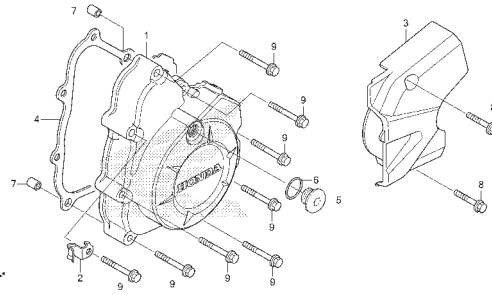
STARTING CLUTCH



K03EE0900

E-10

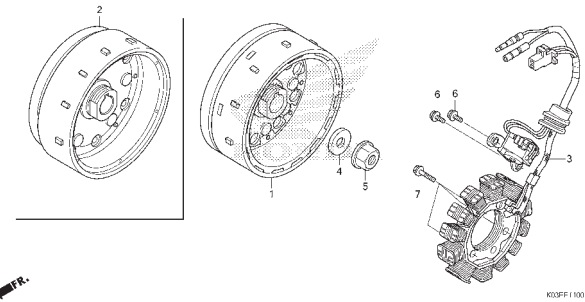
LEFT CRANKCASE COVER



K03EE1000

E-11

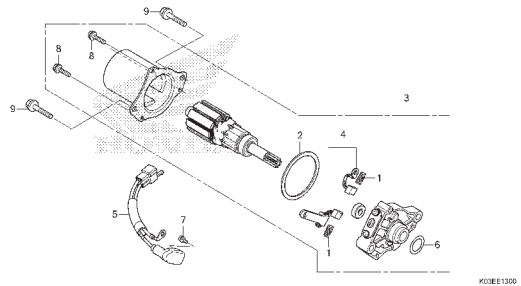
GENERATOR



K03FF1100

E-13

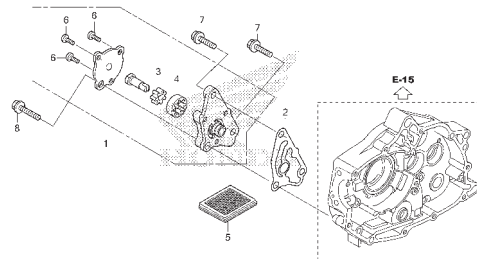
STARTER MOTOR



K03EE1300

E-14

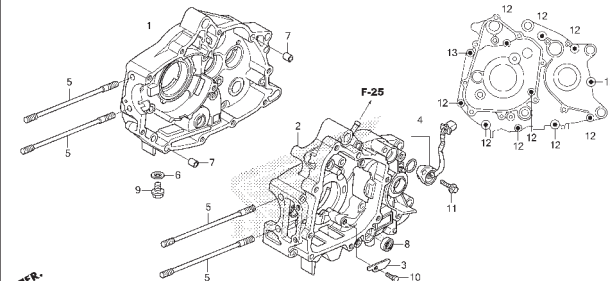
OIL PUMP



K03EE1400

E-15

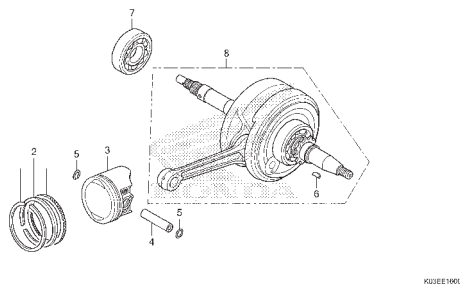
CRANKCASE



K03EE1500

E-16

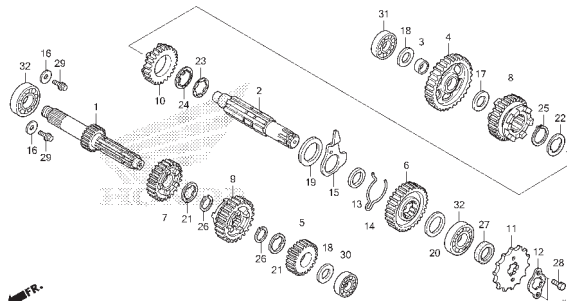
CRANKSHAFT/PISTON



K03EE1600

E-17

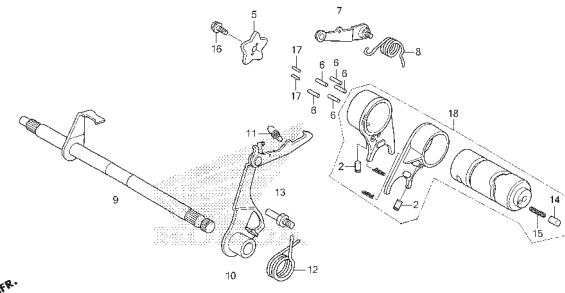
TRANSMISSION



K03EE1700

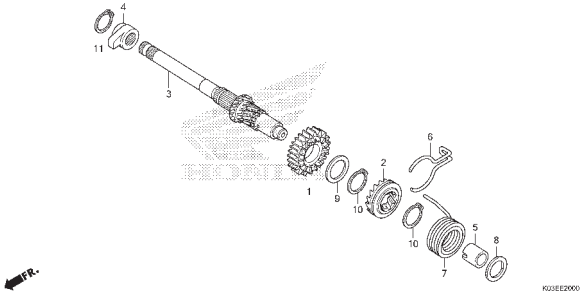
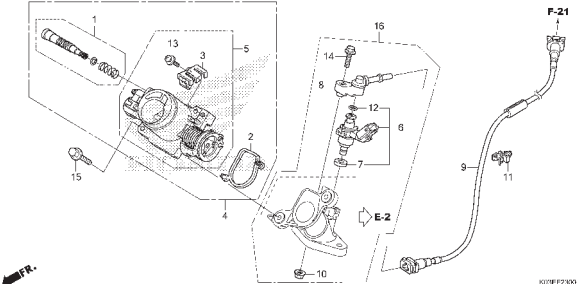
E-19

GEARSHIFT DRUM



K03FF1900

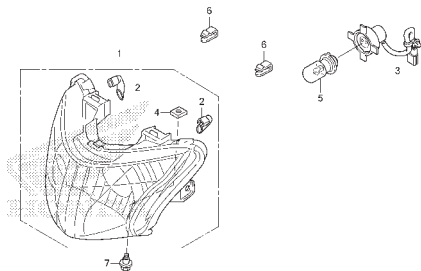
2

KELOMPOK MESIN		
<div>E-20</div> <div>KICK STARTER SPINDLE</div> <div></div>	<div>E-23</div> <div>THROTTLE BODY</div> <div></div>	

# KELOMPOK RANGKA

F-1

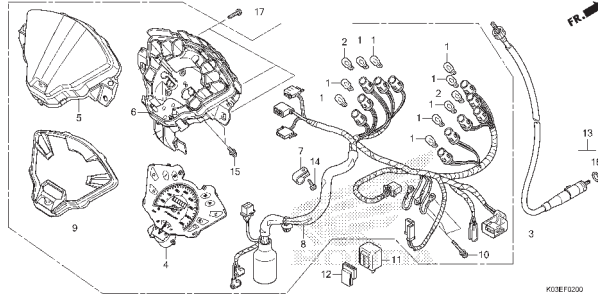
HEADLIGHT



K03EF0100

F-2

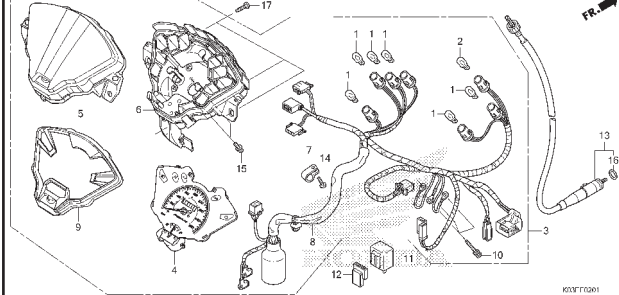
METER(TIPE SPOKE/CW)



K03EF0200

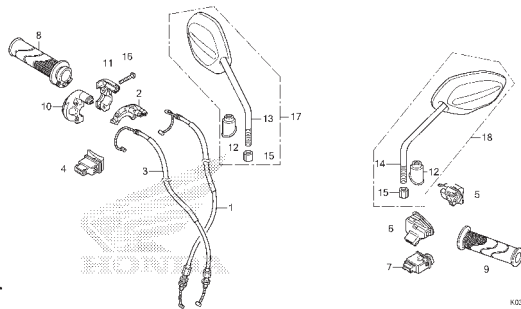
F-2-1

METER(TIPE FIT)



K03FT0201

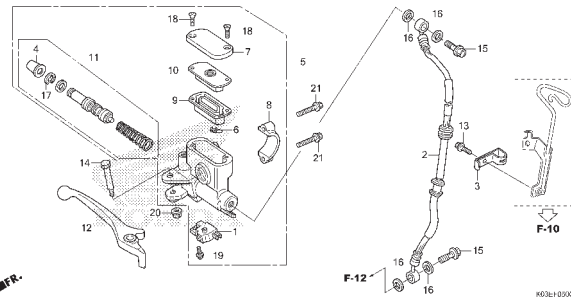
F-4 HANDLE GRIP/SWITCH/CABLE/MIRROR



K03EF0400

F-5

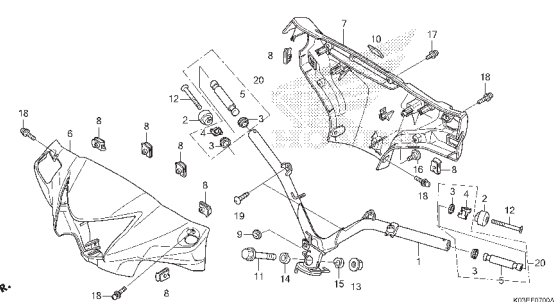
FRONT BRAKE MASTER CYLINDER



K03EH0300

F-7

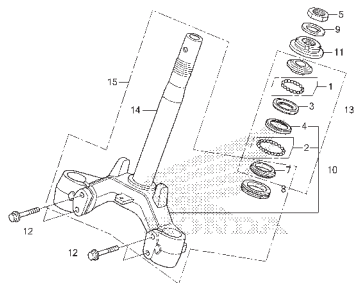
HANDLE PIPE/HANDLE COVER



K03EF0700A

F-9

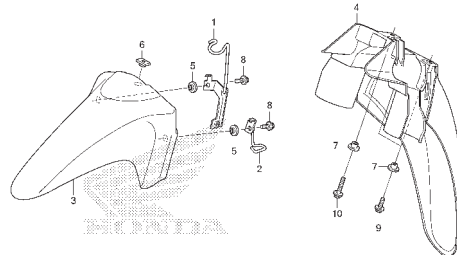
STEERING STEM



K03LL1001

F-10

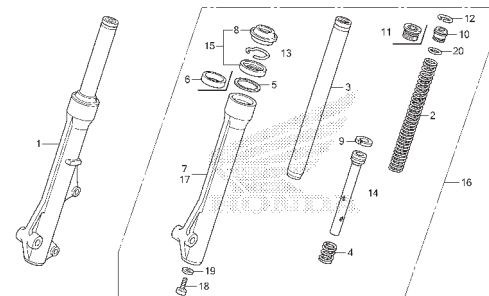
FRONT FENDER



K03CF1001

F-11

FRONT FORK

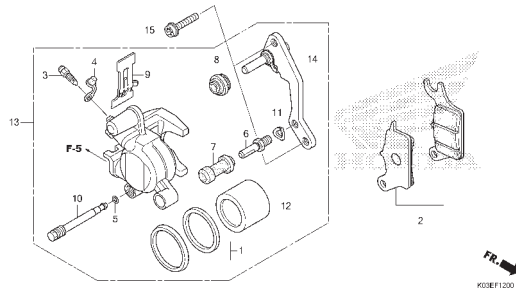


K03EF1100

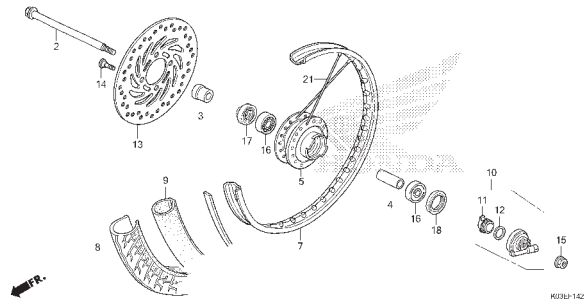
3

## KELOMPOK RANGKA

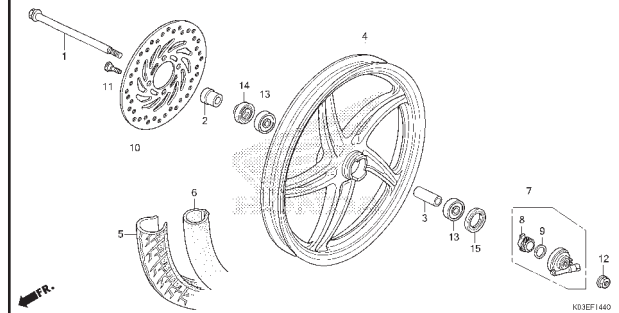
**F-12 FRONT BRAKE CALIPER**



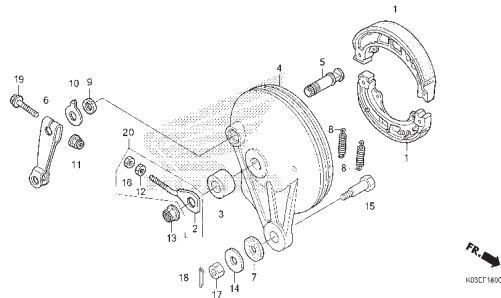
**F-14-20 FRONT WHEEL(TIPE SPOKE)**



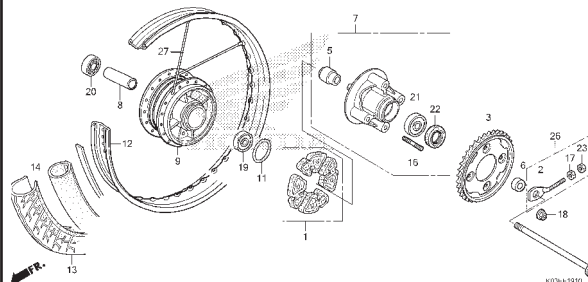
**F-14-40 FRONT WHEEL(TIPE CW)**



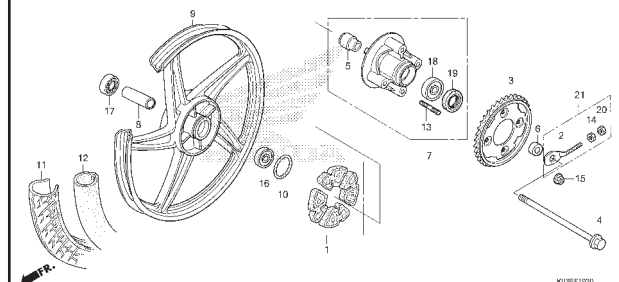
**F-18 REAR BRAKE PANEL**



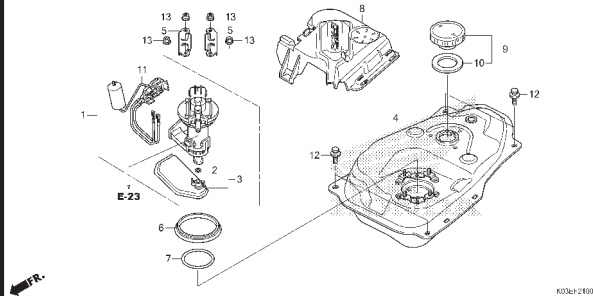
**F-19-10 REAR WHEEL(TIPE SPOKE)**



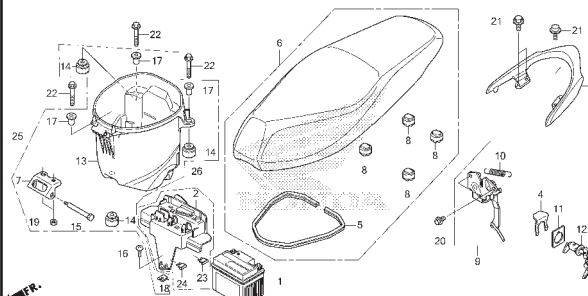
**F-19-30 REAR WHEEL(TIPE CW)**



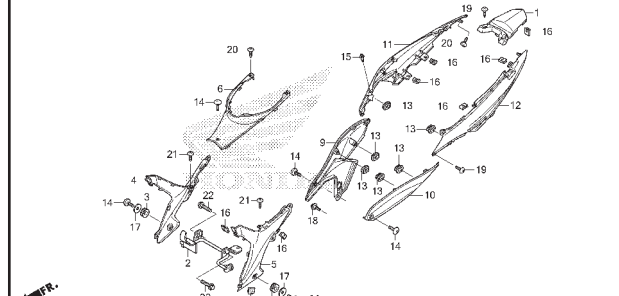
**F-21 FUEL TANK**



**F-23 SEAT/BATTERY**



**F-23-10 BODY COVER**

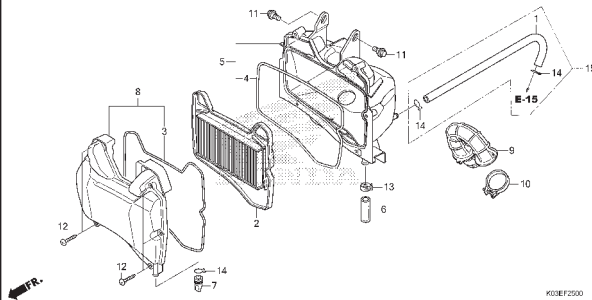




## KELOMPOK RANGKA

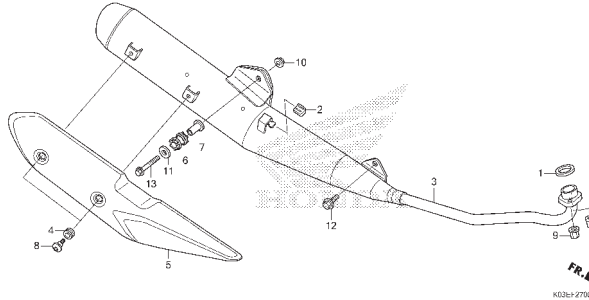
F-25

AIR CLEANER



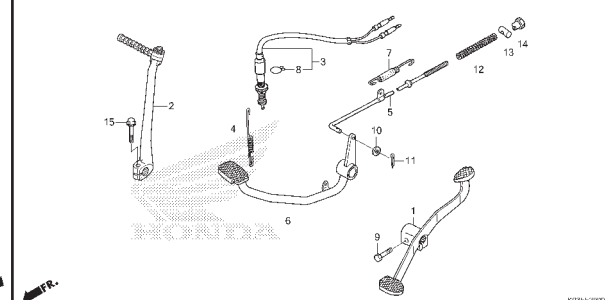
F-27

EXHAUST MUFFLER



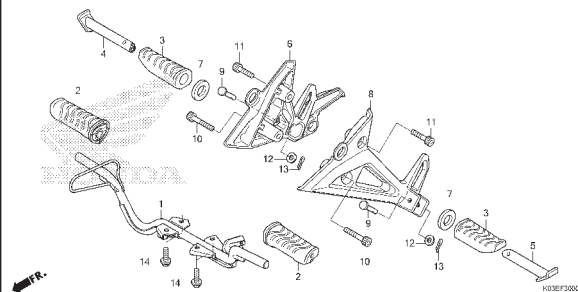
F-29

PEDAL/KICK STARTER ARM



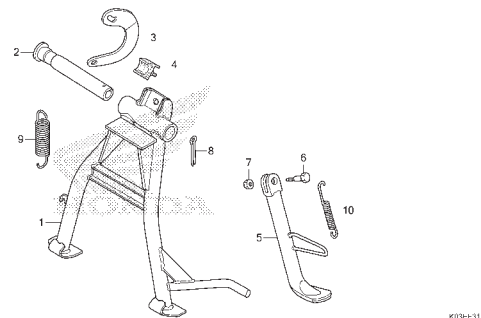
F-30

STEP



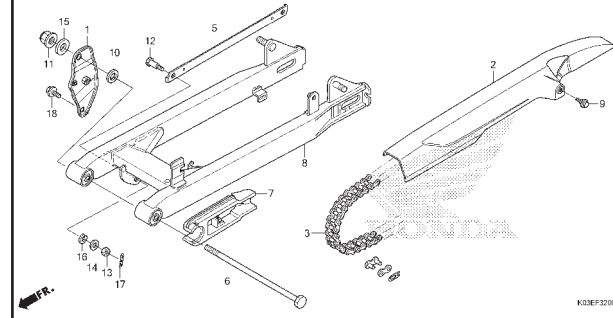
F-31

STAND



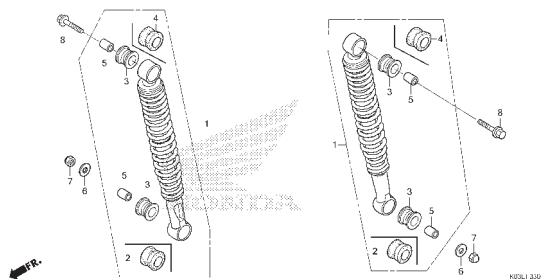
F-32

SWINGARM



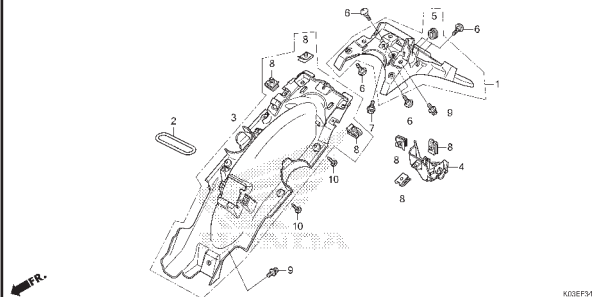
F-33

REAR CUSHION



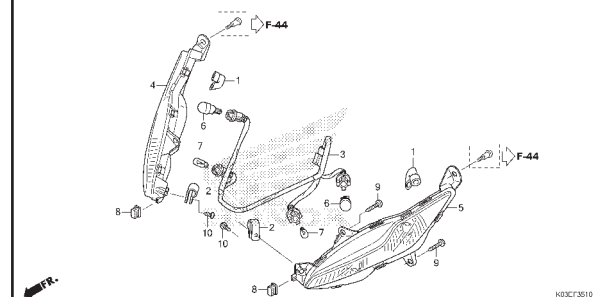
F-34

REAR FENDER



F-35-10

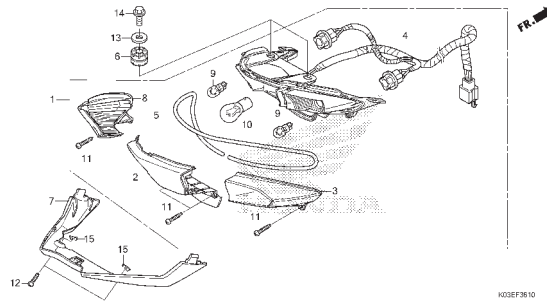
FRONT WINKER



3

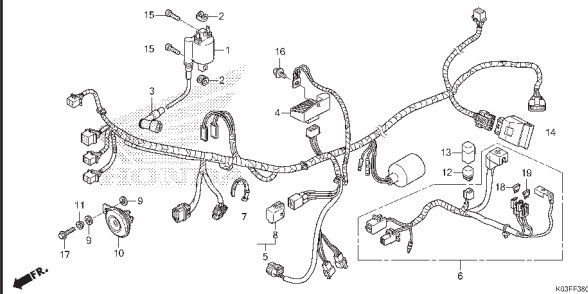
## KELOMPOK RANGKA

**F-36-10 REAR COMBINATION LIGHT**



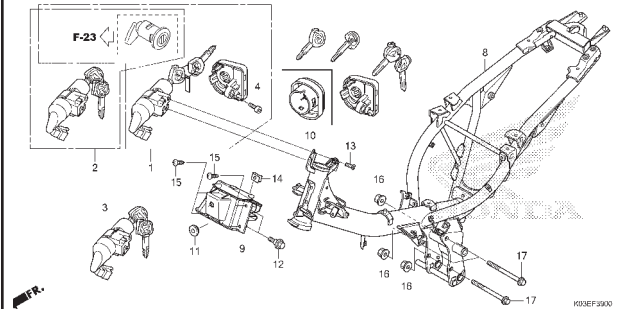
K03EF3610

**F-38 WIRE HARNESS**



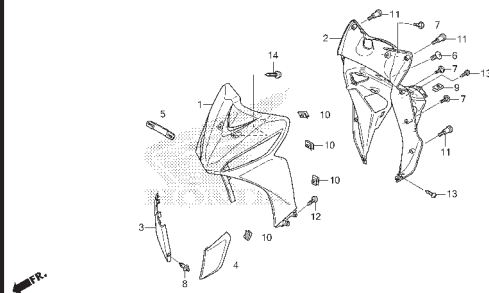
K03EF3800

**F-39 FRAME BODY**



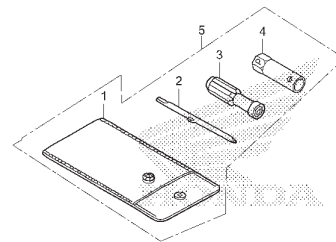
K03EF3900

**F-44 FRONT COVER/MAIN PIPE COVER**



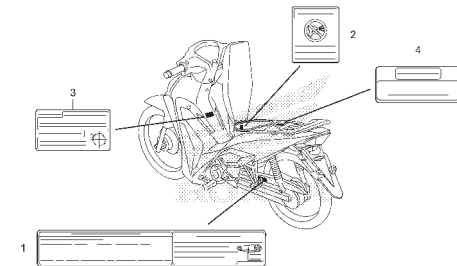
K03EF4400

**F-48 TOOLS**



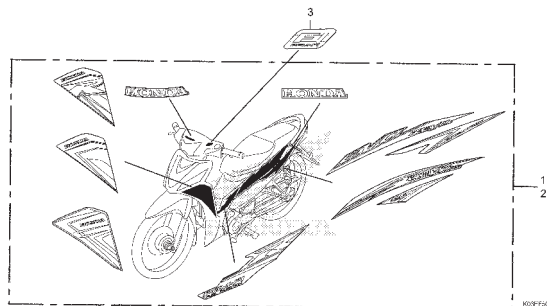
K03EF4800

**F-49 CAUTION LABEL**



K03CT4900

**F-50 MARK/STRIPE**

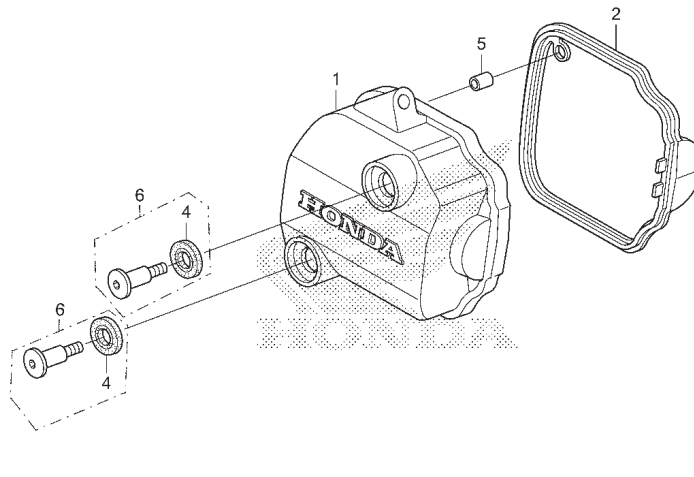


K03F5000



# E-1

# CYLINDER HEAD COVER



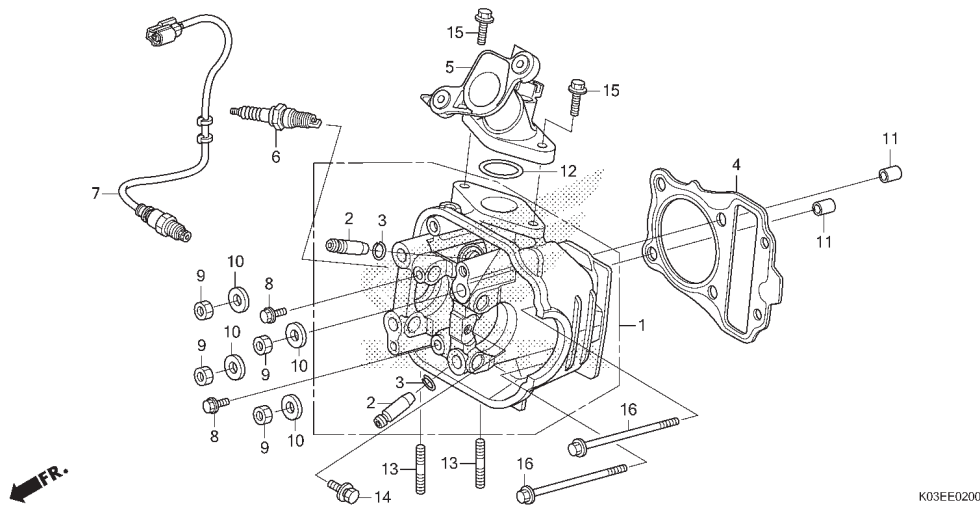
K03EE0100

No. Ref.	L.O.N.	(Nomor ref. relatif) Deskripsi	F.R.T.
1	1111C4	COVER, CYLINDER HEAD .....	0,1
2	1111D2	GASKET, CYLINDER HEAD COVER .....	0,1

No. Ref.	No. Part	Deskripsi	JUMLAH		No. Seri	Kode Parts Catalog
			REVO 110 PGM-FI (AFS110) FIT&SPOKE (MS) CW (MCS) E E			
1	12310-KWW-740	COVER COMP., CYLINDER HEAD .....	1	1		
2	12391-K03-N31	GASKET, HEAD COVER .....	1	1		
	12391-KWB-600	.....	1	1		
	12391-KWW-A80	.....	1	1		
4	90543-MV9-671	RUBBER, MOUNTING .....	2	2		
5	90701-KFM-901	DOWEL PIN, SPECIAL, 8X14 .....	1	1		
6	9001A-KWC-900	BOLT HEAD COVER ASSY .....	2	2		

## E-2

## CYLINDER HEAD

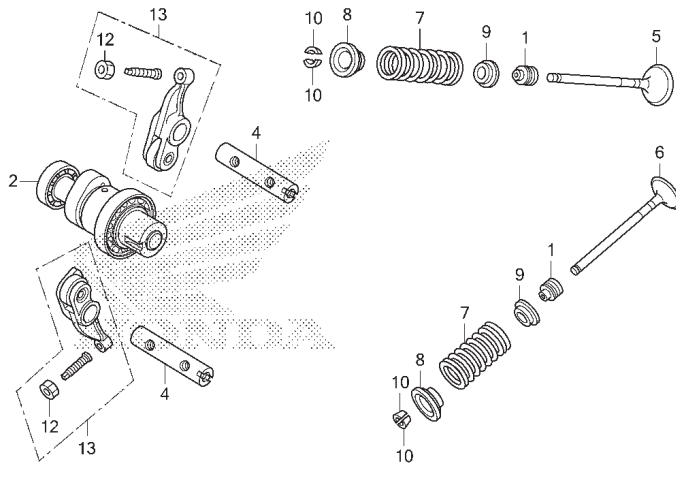


No. Ref.	L.O.N.	(Nomor ref. relatif) Deskripsi	F.R.T.
1	111106	HEAD, CYLINDER ..... .TERMASUK: Penyetelan dan skir klep	1,9
2	1111L9	GUIDE, INTAKE VALVE(SATU) ..... .TERMASUK: Reaming	1,9
	1111M0	GUIDE, EXHAUST VALVE(SATU) ..... .TERMASUK: Reaming	1,9
	1111M9	GUIDE, VALVE :UNTUK 1 KENDARAAN ..... .TERMASUK: Reaming	2,2
4	111115	GASKET, CYLINDER HEAD ..... (12)	1,0
5	111107	MANIFOLD, INTAKE .....	1,1
6	614130	PLUG, SPARK .....	0,1
7	617121	SENSOR, OXYGEN .....	0,3

No. Ref.	No. Part	Deskripsi	JUMLAH REVO 110 PGM-FI (AFS110) FIT&SPOKE (MS) CW (MCS) E E		No. Seri	Kode Parts Catalog
1	12200-K03-H10	HEAD COMP., CYLINDER .....	1	1		
2	12204-KVY-305	GUIDE, VALVE(O.S.) .....	2	2		
3	12206-KPL-900	CLIP, VALVE GUIDE .....	2	2		
4	12251-KWB-601	GASKET, CYLINDER HEAD .....	1	1		
5	17110-K03-H10	PIPE COMP., IN. ....	1	1		
6	31916-KWB-601	PLUG, SPARK(CPR6EA-9S)(NG) .....	1	1		
	31926-KWB-601	PLUG, SPARK(U20EPR9S)(DS) .....	1	1		
7	36532-K03-N31	SENSOR, OXYGEN(DS) .....	1	1		
8	90002-KWB-600	BOLT, FLANGE, 5X12 .....	2	2		
9	90201-GCC-000	NUT, HEX., 7MM .....	4	4		
10	90402-KWW-740	WASHER, 7.2X16X2.5 .....	4	4		
11	90701-KFM-901	DOWEL PIN, SPECIAL, 8X14 .....	2	2		
12	91304-KPH-700	O-RING, 29X2.4 .....	1	1		
13	92900-08032-1E	BOLT, STUD, 8X32 .....	2	2		
14	93404-06012-00	BOLT-WASHER, 6X12 .....	1	1		
15	95701-06022-01	BOLT, FLANGE, 6X22 .....	2	2		
16	96001-06100-00	BOLT, FLANGE, 6X100 .....	2	2		

# E-3

# CAMSHAFT/VALVE

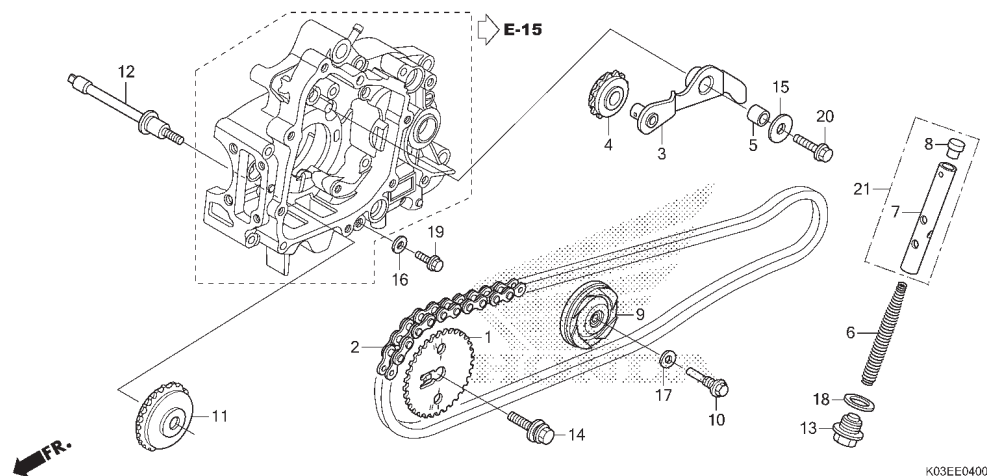


No. Ref.	L.O.N.	(Nomor ref. relatif) Deskripsi	F.R.T.
2	111118	CAMSHAFT ..... .TERMASUK: Penyetelan klep	1,2
5	1111N0	VALVE, INTAKE(SATU) ..... .TERMASUK: Skir klep	1,5
6	1111N1	VALVE, EXHAUST(SATU) ..... .TERMASUK: Skir klep	1,5
	1111P0	VALVE :UNTUK 1 KENDARAAN ..... .TERMASUK: Skir klep	1,7
7		(1,8,9,10)	
	1111P2	INTAKE VALVE SPRING DAN/ATAU STEM SEAL(SATU) ..... 1111P3 EXHAUST VALVE SPRING DAN/ATAU STEM SEAL(SATU) ..... 1111Q2 VALVE SPRING DAN/ATAU STEM SEAL :UNTUK 1 KENDARAAN .....	1,3 1,3 1,4

No. Ref.	No. Part	Deskripsi	JUMLAH REVO 110 PGM-FI (AFS110) FIT&SPOKE (MS) CW (MCS) E E		No. Seri	Kode Parts Catalog
1	12209-GB4-682	SEAL, VALVE STEM(AR) .....	2	2		
2	14100-K03-N30	CAMSHAFT COMP. ....	1	1		
4	14451-KVB-S50	SHAFT, ROCKER ARM .....	2	2		
5	14711-KWB-600	VALVE, IN. ....	1	1		
6	14721-KVY-900	VALVE, EX. ....	1	1		
7	14751-KWB-601	SPRING, VALVE(NJ) .....	2	2		
	14751-KWB-921	SPRING, VALVE(CH) .....	2	2		
	14751-KWW-B10	SPRING, VALVE .....	2	2		
8	14771-GB4-680	RETAINER, VALVE SPRING .....	2	2		
9	14775-KVY-901	SEAT, VALVE SPRING .....	2	2		
10	14781-MA6-000	COTTER, VALVE .....	4	4		
12	90206-001-000	NUT, TAPPET ADJUSTING .....	2	2		
13	1443A-KWW-A80	ARM ASSY., IN VALVE ROCKER .....	2	2		

## E-4

## CAM CHAIN/TENSIONER

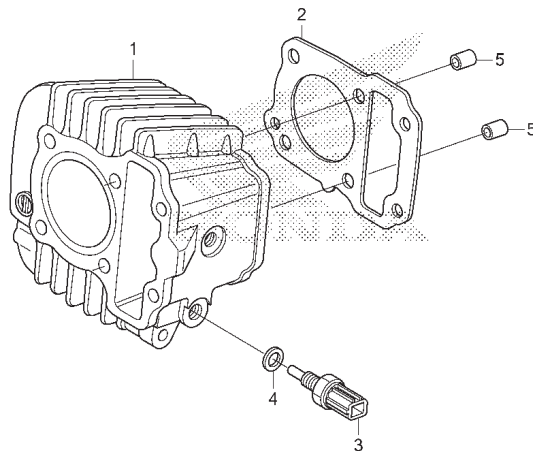


No. Ref.	L.O.N.	(Nomor ref. relatif) Deskripsi	F.R.T.
1	1111Q4	SPROCKET, CAM .....	0,6
2	110140	CHAIN, CAM .....	1,8
3	111151	ARM, CAM CHAIN TENSIONER .....	0,6
4	111148	ROLLER(S), CAM CHAIN TENSIONER .....	0,6
7		(6,8)	
	1111Q3	ROD, CAM CHAIN TENSIONER PUSH .....	0,3
9	1111G4	ROLLER, CAM CHAIN GUIDE .....	1,1
11	1111J0	SPROCKET, CAM CHAIN GUIDE .....	2,8
12	1111V3	BOLT, CAM CHAIN GUIDE ROLLER .....	2,8
		.TERMASUK: Penurunan dan pemasangan mesin	

No. Ref.	No. Part	Deskripsi	JUMLAH REVO 110 PGM-FI (AFS110) FIT&SPOKE (MS) CW (MCS) E E		No. Seri	Kode Parts Catalog
1	14321-KWW-740	SPROCKET, CAM(32T) .....	1	1		
2	14401-KWB-920	CHAIN, CAM(90L)(FS) .....	1	1		
3	14500-KWW-740	ARM COMP., CAM CHAIN TENSIONER .....	1	1		
4	14502-086-001	ROLLER, CAM CHAIN TENSIONER .....	1	1		
5	14531-KWS-900	COLLAR, CAM CHAIN TENSIONER .....	1	1		
6	14541-GB4-682	SPRING, CAM CHAIN TENSIONER .....	1	1		
7	14550-GB0-911	ROD COMP., TENSIONER PUSH .....	1	1		
8	14566-086-031	HEAD, CAM CHAIN TENSIONER PUSH ROD .....	1	1		
9	14610-KWB-600	ROLLER COMP., CAM CHAIN GUIDE .....	1	1		
10	14615-KFL-851	PIN, GUIDE ROLLER .....	1	1		
11	14670-KWB-600	SPROCKET COMP., CAM CHAIN .....	1	1		
12	14675-KWW-740	SPINDLE, CAM CHAIN GUIDE .....	1	1		
13	90081-035-000	BOLT, SEALING, 14MM .....	1	1		
14	90082-KWW-740	BOLT, WASHER, 8X22 .....	1	1		
15	90404-KWW-740	WASHER, 8.5X26X2.3 .....	1	1		
16	90463-ML7-000	WASHER, SEALING, 6.5MM .....	1	1		
17	90475-KWB-600	WASHER, 8MM .....	1	1		
18	90544-KFO-000	WASHER, SEALING, 14MM .....	1	1		
19	95701-06018-01	BOLT, FLANGE, 6X18 .....	1	1		
20	95701-08025-00	BOLT, FLANGE, 8X25 .....	1	1		
21	1455A-KTL-6B0	PUSH ROD ASSY., TENSIONER .....	1	1		

# E-5

# CYLINDER



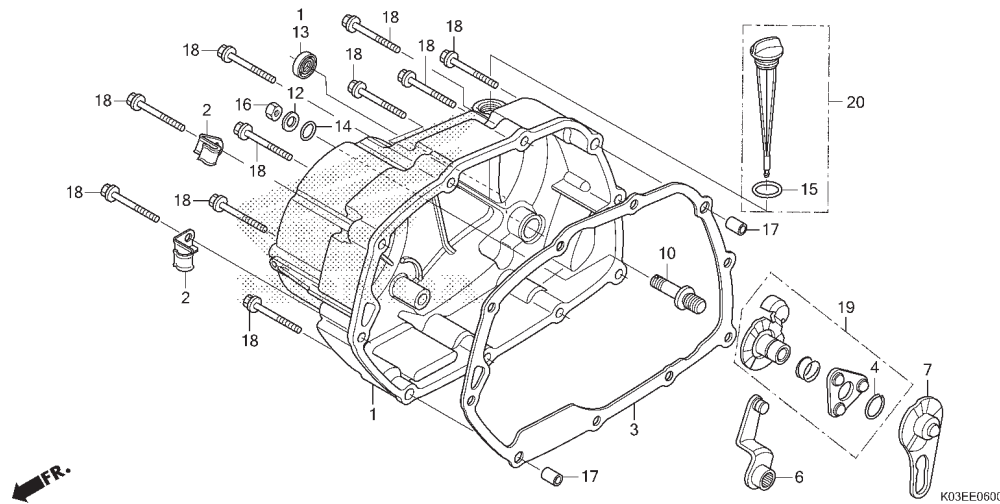
K03EE0500

No. Ref.	L.O.N.	(Nomor ref. relatif) Deskripsi	F.R.T.
1	1111A5	CYLINDER .....	1,3
2	111102	GASKET, CYLINDER .....	1,2
3	617151	SENSOR, OIL TEMPERATURE .....	0,5

No. Ref.	No. Part	Deskripsi	JUMLAH		No. Seri	Kode Parts Catalog
			REVO 110 PGM-FI (AFS110)			
			FIT&SPOKE (MS)	CW (MCS)		
			E	E		
1	12100-K03-H10	CYLINDER COMP. ....	1	1		
2	12191-KWB-921	GASKET, CYLINDER .....	1	1		
3	37750-KPH-702	SENSOR ASSY., THERMOSTAT OIL .....	1	1		
4	90443-MB0-000	WASHER, SEALING, 10MM .....	1	1		
5	90701-KFM-901	DOWEL PIN, SPECIAL, 8X14 .....	2	2		

# E-6

# RIGHT CRANKCASE COVER

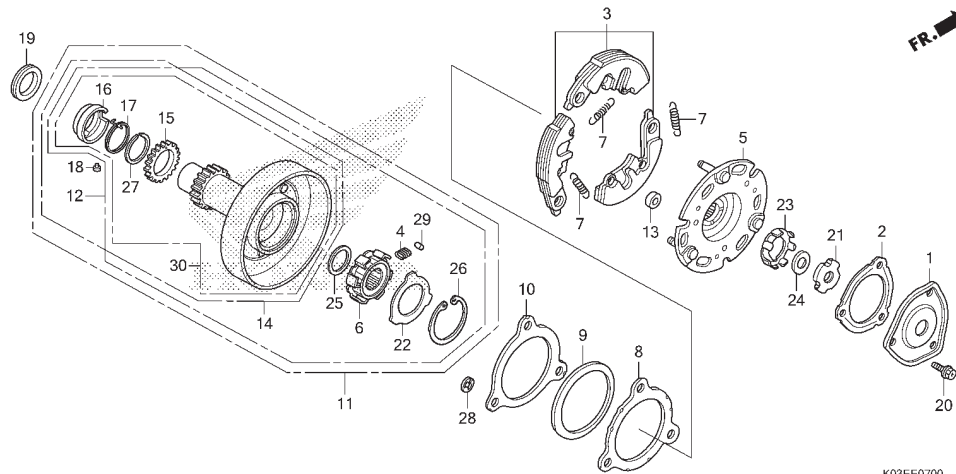


No. Ref.	L.O.N.	(Nomor ref. relatif) Deskripsi	F.R.T.
1	110159	COVER, CRANKCASE :RIGHT .....	0,8
3	110158	GASKET, CRANKCASE COVER :RIGHT .....	0,6
6	2121A7	LEVER, CLUTCH .....	0,7
7		(8,11)	
	2121A9	PLATE, CLUTCH CAM .....	0,6
10	2121E3	SCREW, CLUTCH ADJUSTING .....	0,7
13	112105	OIL SEAL, KICK STARTER SPINDLE .....	0,7

No. Ref.	No. Part	Deskripsi	JUMLAH REVO 110 PGM-FI (AFS110) FIT&SPOKE (MS) CW (MCS) E E		No. Seri	Kode Parts Catalog
1	11331-KWB-600	COVER COMP., R. CRANKCASE .....	1	1		
2	11346-KTR-940	CLAMPER A, OIL TEMP SENSOR CORD .....	2	2		
3	11394-KWB-920	GASKET, R. CRANKCASE COVER .....	1	1		
4	13115-GN5-911	CLIP, PISTON PIN, 13MM .....	1	1		
6	22810-KTL-740	LEVER COMP., CLUTCH .....	1	1		
7	22823-KWW-740	PLATE, CLUTCH LIFTER CAM .....	1	1		
10	22846-KPH-901	BOLT, CLUTCH ADJUSTING .....	1	1		
12	90485-040-001	WASHER, 8MM .....	1	1		
13	91202-KRS-971	OIL SEAL, 13.8X24X5 .....	1	1		
14	91303-001-010	O-RING, 8MM .....	1	1		
15	91307-035-001	O-RING, 18X3 .....	1	1		
16	94030-08000	NUT, HEX., 8MM .....	1	1		
17	94301-08141	DOWEL PIN, 8X14 .....	2	2		
18	96001-06040-00	BOLT, FLANGE, 6X40 .....	10	10		
19	22820-KWW-740	CLUTCH, LIFTER ASSY. ....	1	1		
20	1565A-KWB-920	GAUGE ASSY., OIL LEVEL .....	1	1		

# E-7

# ONE WAY CLUTCH



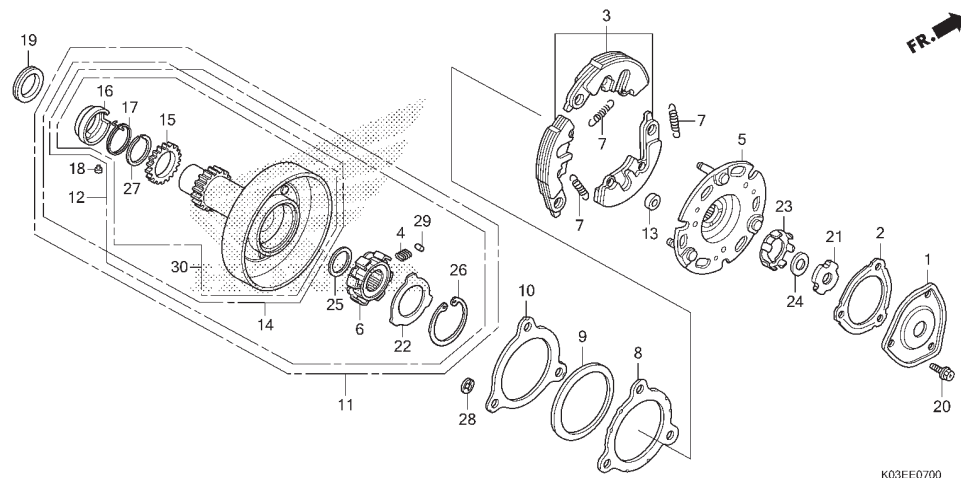
K03EE0700

No. Ref.	L.O.N.	(Nomor ref. relatif) Deskripsi	F.R.T.
1		(2)	
2121D8		COVER, OIL FILTER .....	0,6
3		(7)	
2121A6		WEIGHT SET, CLUTCH .....	0,9
2121A2		PLATE, CLUTCH DRIVE .....	0,9
6		(4,29)	
2121D7		INNER, ONE-WAY CLUTCH .....	0,9
11		(12)	
2121D9		OUTER, PRIMARY CLUTCH .....	0,9
14		(30)	
211105		GEAR, PRIMARY DRIVE .....	1,0

No. Ref.	No. Part	Deskripsi	JUMLAH REVO 110 PGM-FI (AFS110) FIT&SPOKE (MS) CW (MCS) E E		No. Seri	Kode Parts Catalog
1	15431-HF7-010	COVER, OIL FILTER .....	1	1		
2	15439-KPH-900	GASKET, OIL FILTER .....	1	1		
3	22535-KWW-P00	WEIGHT SET, PRIMARY CLUTCH(FC) .....	1	1		
	22535-KWW-P10	WEIGHT SET, PRIMARY CLUTCH(EX) .....	1	1		
4	22606-GN5-911	SPRING, ONE WAY RETAINER(FC) .....	6	6		
	22606-KWW-742	SPRING, ONE-WAY CLUTCH(EX) .....	6	6		
5	22610-K03-H12	PLATE COMP., PRIMARY DRIVE(EX) .....	1	1		
	22610-KWW-741	PLATE COMP., PRIMARY DRIVE(FC) .....	1	1		
6	22630-KWB-601	INNER COMP., ONE-WAY CLUTCH(FC) .....	1	1		
	22630-KWW-742	INNER COMP., ONE-WAY CLUTCH(EX) .....	1	1		
	22630-KWW-A82	INNER COMP., ONE-WAY CLUTCH(EX) .....	1	1		
7	22641-KPH-901	SPRING, PRIMARY CLUTCH (FC) .....	3	3		
	22641-KWW-742	SPRING, PRIMARY CLUTCH(EX) .....	3	3		
8	22642-KWW-741	WASHER, CLUTCH SIDE(FC) .....	1	1		
	22642-KWW-742	WASHER, CLUTCH SIDE(EX) .....	1	1		
9	22643-KWW-741	SPRING, SIDE FRICTION(FC) .....	1	1		
	22643-KWW-742	SPRING, SIDE FRICTION(EX) .....	1	1		
10	22644-KWW-741	PLATE, CLUTCH SIDE(FC) .....	1	1		
	22644-KWW-742	PLATE, CLUTCH SIDE(EX) .....	1	1		
11	22660-KWB-601	OUTER ASSY., PRIMARY CLUTCH(FC) .....	1	1		
12	22660-K03-H12	OUTER ASSY., PRIMARY CLUTCH(EX) .....	1	1		
13	22804-GB2-880	RUBBER, CLUTCH DAMPER(FC) .....	3	3		
	22804-KWW-742	RUBBER, CLUTCH DAMPER(EX) .....	3	3		
14	23120-KTL-740	GEAR COMP., PRIMARY DRIVE(FC) .....	1	1		
15	23122-KTL-740	SUB GEAR(17T)(FC) .....	1	1		
16	23123-KFL-851	RETAINER, SPRING(FC) .....	1	1		

# E-7

# ONE WAY CLUTCH



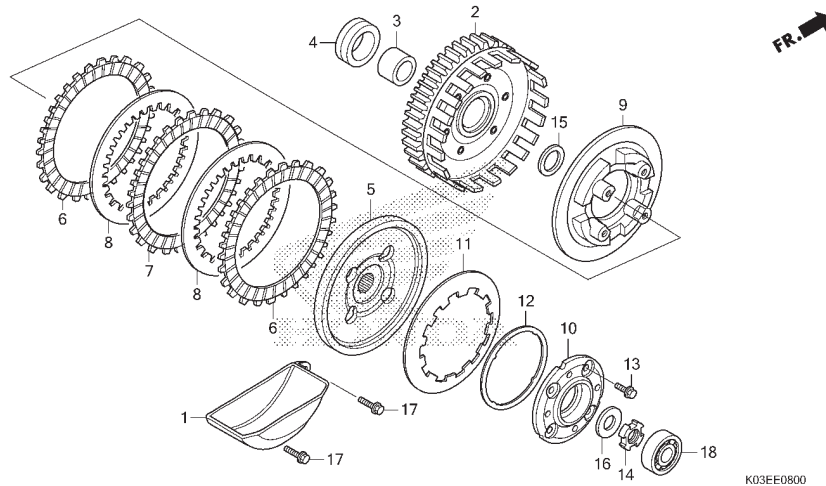
K03EE0700

No. Ref.	No. Part	Deskripsi	JUMLAH		No. Seri	Kode Parts Catalog
			REVO 110 PGM-FI (AFS110)			
			FIT&SPOKE (MS)	CW (MCS)		
			E	E		
17	23124-GCE-901	SPRING, SUB GEAR(FC) .....	1	1		
18	23125-GN5-910	PIN(FC) .....	1	1		
19	23126-KWW-740	COLLAR, 19.1X30X4 .....	1	1		
20	9008A-KFL-850	BOLT, SPECIAL FLANGE, 5X8 .....	3	3		
21	90231-087-010	NUT, LOCK, 14MM .....	1	1		
22	90401-GB2-000	WASHER, 30X45X0.8 (FC) .....	1	1		
	90401-KWW-742	WASHER(EX) .....	1	1		
23	90431-GN5-910	WASHER, LOCK .....	1	1		
24	90432-086-000	WASHER B, LOCK .....	1	1		
25	90433-KWB-601	WASHER, 17X23X1.5(FC) .....	1	1		
	90433-KWW-742	WASHER, 17X23X1.5(EX) .....	1	1		
26	90455-GB2-000	CIRCLIP, INTERNAL, 45MM(FC) .....	1	1		
	90455-KWW-742	CIRCLIP, INTERNAL, 45MM(EX) .....	1	1		
27	90603-POX-000	SET RING, 23MM(FC) .....	1	1		
28	90605-166-720	CIRCLIP, 7MM(FC) .....	3	3		
	90605-KWW-742	CIRCLIP, 7MM(EX) .....	3	3		
29	91101-GB2-001	ROLLER, 5X8(FC) .....	6	6		
	91104-K03-H12	ROLLER, 5X8(EX) .....	6	6		
30	23120-K03-H12	GEAR COMP., PRIMARY DRIVE (EX) .....	1	1		



# E-8

# CLUTCH(FC)

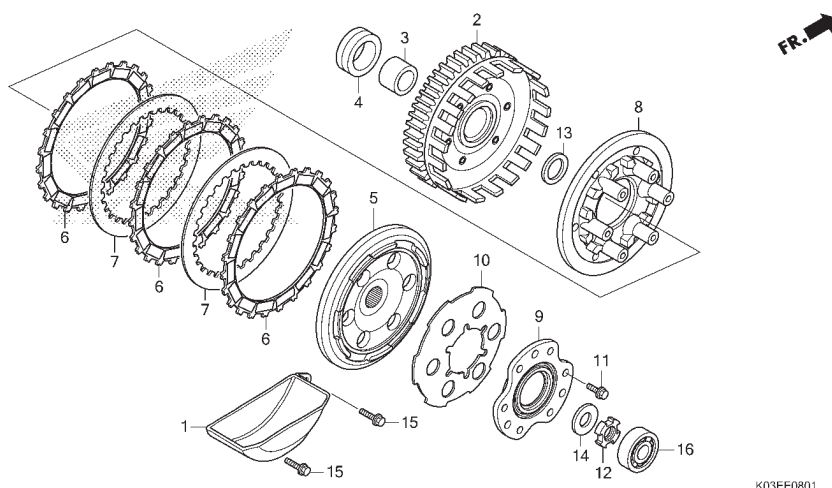


No. Ref.	L.O.N.	(Nomor ref. relatif)	Deskripsi	F.R.T.
1	1131B9	SEPARATOR, OIL .....		0,9
2	2121A0	OUTER, CLUTCH .....		0,9
5	212112	CENTER, CLUTCH .....		1,1
6		(7,8)		
	2121A1	DISC, CLUTCH FRICTION .....		1,1
		.CATATAN: Waktu sama untuk 2 unit atau lebih		
9	2121A3	PLATE, CLUTCH PRESSURE .....		1,1
10	2121A4	PLATE, CLUTCH LIFTER .....		0,9
11	212107	SPRING, CLUTCH .....		0,9
18	2121B4	BEARING, CLUTCH LIFTER .....		0,7

No. Ref.	No. Part	Deskripsi	JUMLAH REVO 110 PGM-FI (AFS110) FIT&SPOKE (MS) CW (MCS) E E		No. Seri	Kode Parts Catalog
1	15661-GN5-911	PLATE, OIL SEPARATOR .....	1	1		
2	22110-KWW-741	OUTER COMP., CLUTCH(FC) .....	1	1		
3	22115-KPH-900	GUIDE, CLUTCH OUTER .....	1	1		
4	22116-KWW-740	COLLAR, CLUTCH OUTER .....	1	1		
5	22121-KWW-741	CENTER, CLUTCH(FC) .....	1	1		
6	22201-KWW-741	DISK, CLUTCH FRICTION(FC) .....	2	2		
7	22204-KWW-741	DISK B, CLUTCH FRICTION .....	1	1		
8	22321-KWW-741	PLATE, CLUTCH .....	2	2		
9	22351-KWW-741	PLATE, CLUTCH PRESSURE(FC) .....	1	1		
10	22361-KWW-741	PLATE, CLUTCH LIFTER .....	1	1		
11	22401-KWW-741	SPRING, CLUTCH(FC) .....	1	1		
12	22402-KWW-741	SEAT, CLUTCH SPRING .....	1	1		
13	90050-KWB-601	BOLT, SPECIAL FLANGE, 6X16 .....	4	4		
14	90231-198-000	NUT B, LOCK, 14MM .....	1	1		
15	90403-KPH-901	WASHER, THRUST, 17MM .....	1	1		
16	90462-KWW-740	WASHER, 14.1MM .....	1	1		
17	95701-06020-00	BOLT, FLANGE, 6X20 .....	2	2		
18	HB6200	BEARING, RADIAL BALL, 6200 .....	1	1		

## E-8-1

## CLUTCH(EX)

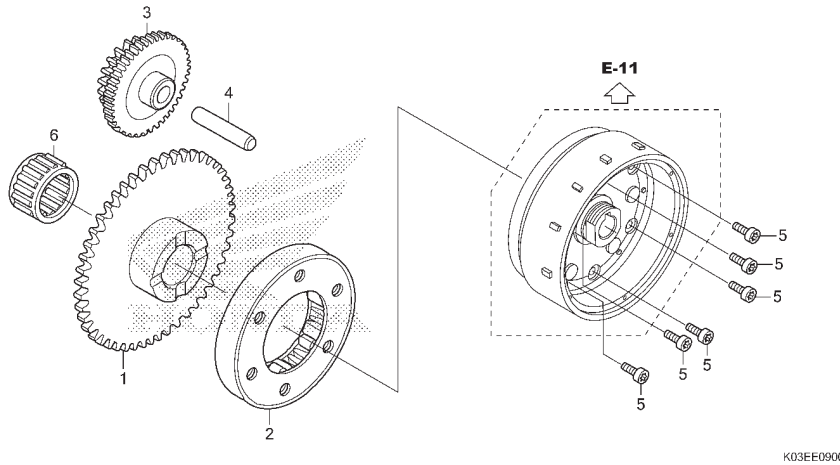


No. Ref.	L.O.N.	(Nomor ref. relatif) Deskripsi	F.R.T.
1	1131B9	SEPARATOR, OIL .....	0,9
2	2121A0	OUTER, CLUTCH .....	0,9
5	212112	CENTER, CLUTCH .....	1,1
6		(7)	
	2121A1	DISC, CLUTCH FRICTION .....	1,1
		.CATATAN: Waktu sama untuk 2 unit atau lebih	
8	2121A3	PLATE, CLUTCH PRESSURE .....	1,1
9	2121A4	PLATE, CLUTCH LIFTER .....	0,9
10	212107	SPRING, CLUTCH .....	0,9
16	2121B4	BEARING, CLUTCH LIFTER .....	0,7

No. Ref.	No. Part	Deskripsi	JUMLAH		No. Seri	Kode Parts Catalog
			REVO 110 PGM-FI (AFS110)			
			FIT&SPOKE (MS)	CW (MCS)		
			E	E		
1	15661-GN5-911	PLATE, OIL SEPARATOR .....	1	1		
2	22110-KWW-742	OUTER COMP., CLUTCH(69T)(EX) .....	1	1		
3	22115-KPH-900	GUIDE, CLUTCH OUTER .....	1	1		
4	22116-KWW-740	COLLAR, CLUTCH OUTER .....	1	1		
5	22121-KWW-742	CENTER, CLUTCH(EX) .....	1	1		
6	22201-K03-H12	DISK, CLUTCH FRICTION(EX) .....	3	3		
7	22321-KWW-742	PLATE, CLUTCH(EX) .....	2	2		
8	22351-KWW-742	PLATE, CLUTCH PRESSURE(EX) .....	1	1		
9	22361-KWW-742	PLATE, CLUTCH LIFTER .....	1	1		
10	22401-KWW-742	SPRING, CLUTCH(EX) .....	1	1		
11	90050-KWW-742	BOLT, SPECIAL FLANGE, 5X16 .....	6	6		
12	90231-198-000	NUT B, LOCK, 14MM .....	1	1		
13	90406-KWW-742	WASHER, THRUST, 17MM .....	1	1		
14	90462-KWW-740	WASHER, 14.1MM .....	1	1		
15	95701-06020-00	BOLT, FLANGE, 6X20 .....	2	2		
16	HB6200	BEARING, RADIAL BALL, 6200 .....	1	1		

# E-9

# STARTING CLUTCH

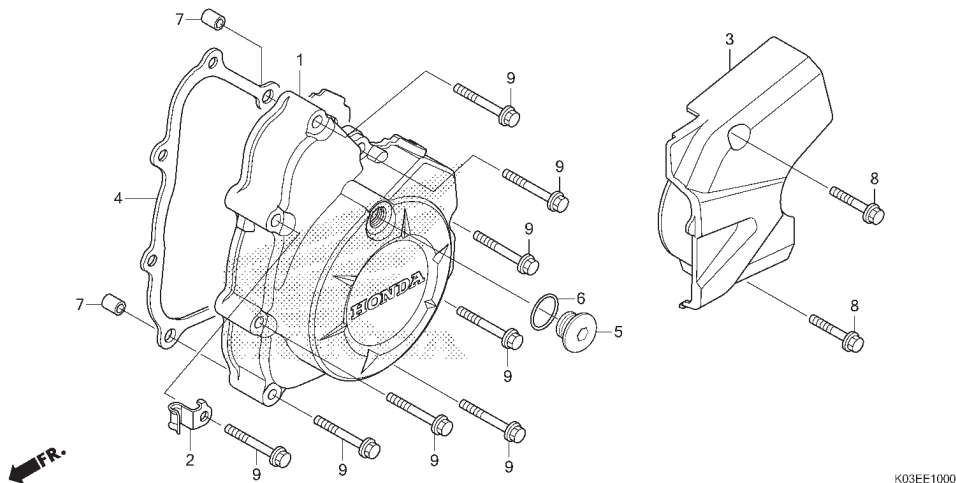


No. Ref.	L.O.N.	(Nomor ref. relatif)	Deskripsi	F.R.T.
1	612120	(6)	GEAR, STARTER DRIVEN .....	0,5
2	6121A2		CLUTCH, STARTING ONE WAY .....	0,6
3	612125		GEAR, STARTER REDUCTION .....	0,3

No. Ref.	No. Part	Deskripsi	JUMLAH REVO 110 PGM-FI (AFS110) FIT&SPOKE (MS) CW (MCS) E E		No. Seri	Kode Parts Catalog
1	28110-KZV-T11	GEAR COMP., STARTER DRIVEN .....	1	1		
	28111-KWW-740	GEAR, STARTER DRIVEN(55T)(FC) .....	1	1		
2	28120-KPH-701	CLUTCH ASSY., ONE WAY(EX) .....	1	1		
	28120-KWB-921	CLUTCH ASSY., ONE WAY(MU) .....	1	1		
3	28130-KWW-740	GEAR COMP., STARTER REDUCTION(55T/14T) .....	1	1		
	28133-KWW-A80	GEAR, STARTER REDUCTION(55T/14T) .....	1	1		
4	28132-KPH-900	SHAFT, REDUCTION GEAR .....	1	1		
5	90085-KTC-920	BOLT, SOCKET, 6X14 .....	6	6		
6	91011-KWW-741	BEARING, NEEDLE, 21X27X18(NT) .....	1	1		

## E-10

## LEFT CRANKCASE COVER

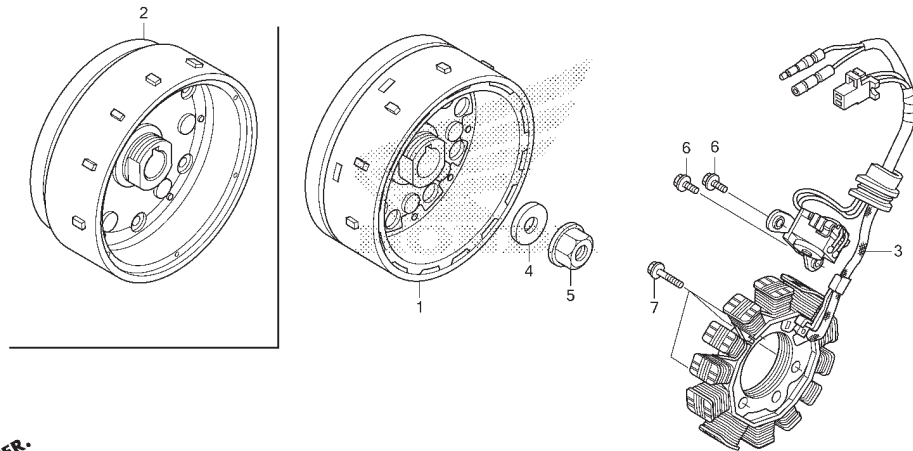


No. Ref.	L.O.N.	(Nomor ref. relatif) Deskripsi	F.R.T.
1	1101A6	COVER, CRANKCASE :LEFT .....	0,4
3	1101B0	COVER, CRANKCASE :LEFT REAR .....	0,1
4	1101A3	GASKET, CRANKCASE COVER :LEFT .....	0,3

No. Ref.	No. Part	Deskripsi	JUMLAH		No. Seri	Kode Parts Catalog
			REVO 110 PGM-FI (AFS110)			
			FIT&SPOKE (MS)	CW (MCS)		
			E	E		
1	11341-K03-H10	COVER, L. CRANKCASE .....	1	1		
2	11346-KTR-940	CLAMPER A, OIL TEMP SENSOR .....	1	1		
3	1136A-KWW-A80	COVER COMP., L. RR. ....	1	1		
4	11395-KWB-920	GASKET, L. CRANKCASE COVER .....	1	1		
5	90084-K03-N30	CAP, 14MM .....	1	1		
6	91308-KVR-C00	O-RING, 13.8X2.5 .....	1	1		
7	94301-08141	DOWEL PIN, 8X14 .....	2	2		
8	96001-06025-00	BOLT, FLANGE, 6X25 .....	2	2		
9	96001-06035-00	BOLT, FLANGE, 6X35 .....	8	8		

# E-11

# GENERATOR

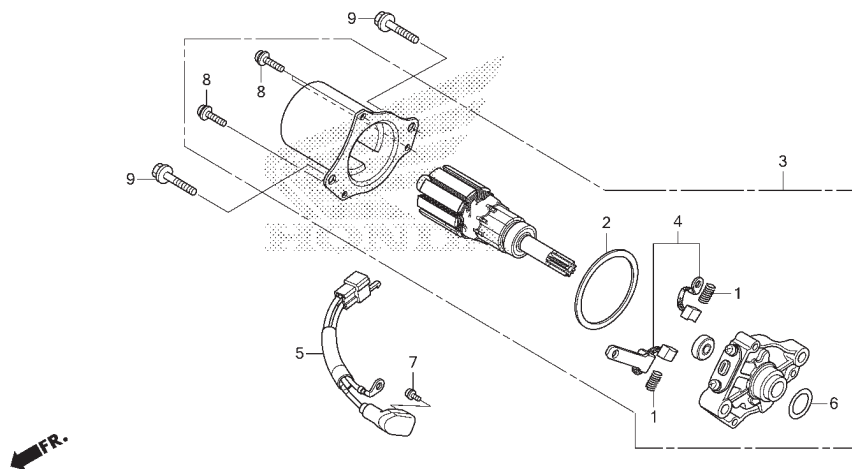


No. Ref.	L.O.N.	(Nomor ref. relatif)	Deskripsi	F.R.T.
1		(2)		
	613105	ROTOR ATAU FLYWHEEL	.....	0,6
3	6131A3	STATOR	.....	0,6

No. Ref.	No. Part	Deskripsi	JUMLAH		No. Seri	Kode Parts Catalog
			REVO 110 PGM-FI (AFS110)			
			FIT&SPOKE (MS)	CW (MCS)		
			E	E		
1	31110-K03-N32	FLYWHEEL COMP.(DS)	1	1		
2	31110-K03-H11	FLYWHEEL COMP.(MB)	1	1		
3	31120-K03-H11	STATOR COMP.(MB)	1	1		
	31120-K03-H32	STATOR COMP.(DS)	1	1		
4	90403-KN6-931	WASHER, 10X24	1	1		
5	94050-10001	NUT, FLANGE, 10MM	1	1		
6	96001-06016-00	BOLT, FLANGE, 6X16	2	2		
7	96001-06022-00	BOLT, FLANGE, 6X22	3	3		

## E-13

## STARTER MOTOR



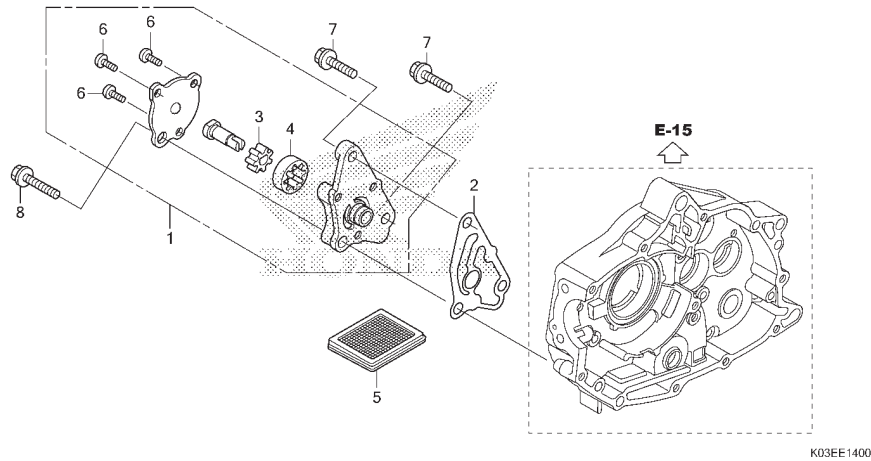
K03EE1300

No. Ref.	L.O.N.	(Nomor ref. relatif) Deskripsi	F.R.T.
3		(6)	
612105		MOTOR, STARTING .....	0,7
4		(1,2)	
6121A4		TERMINAL, BRUSH(STARTER) .....	0,9
5	6111A5	SUB HARNESS, STARTER .....	0,5

No. Ref.	No. Part	Deskripsi	JUMLAH REVO 110 PGM-FI (AFS110) FIT&SPOKE (MS) CW (MCS) E E		No. Seri	Kode Parts Catalog
1	31204-KG8-004	SPRING, CARBON BRUSH .....	2	2		
2	31206-GW3-004	PACKING .....	1	1		
3	31210-KWB-921	MOTOR UNIT, STARTER .....	1	1		
4	32101-GW3-780	BRUSH SET .....	1	1		
5	32105-KWW-A81	SUB CORD, STARTER MOTOR (MB) .....	1	1		
6	91309-KEE-630	O-RING .....	1	1		
7	93892-04006-08	SCREW-WASHER, 4X6 .....	1	1		
8	93892-05016-08	SCREW-WASHER, 5X16 .....	3	3		
9	96001-06032-00	BOLT, FLANGE, 6X32 .....	2	2		

# E-14

# OIL PUMP



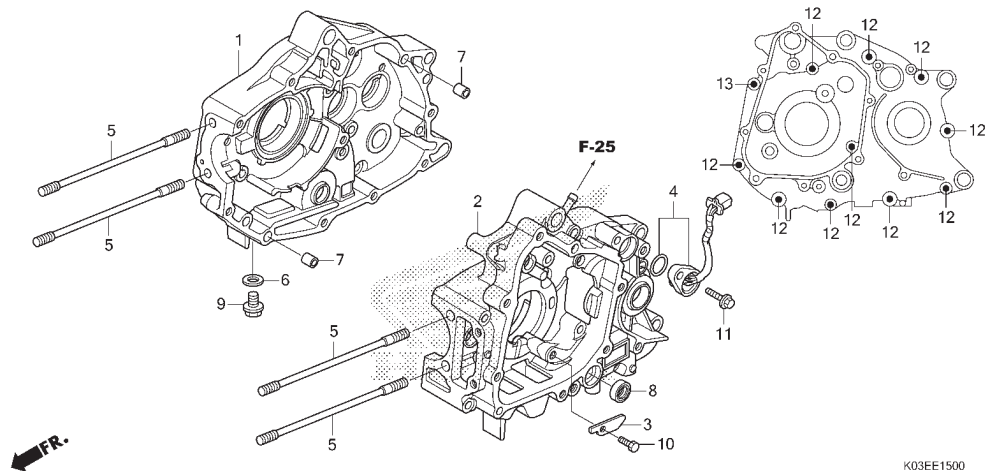
FR.

No. Ref.	L.O.N.	(Nomor ref. relatif)	Deskripsi	F.R.T.
1		(2)		
	113105		PUMP ASSY., OIL .....	0,7
5	1131B5		SCREEN, OIL FILTER .....	0,6

No. Ref.	No. Part	Deskripsi	JUMLAH		No. Seri	Kode Parts Catalog
			REVO 110 PGM-FI (AFS110)			
			FIT&SPOKE (MS)	CW (MCS)		
			E	E		
1	15100-KVR-C00	PUMP ASSY., OIL .....	1	1		
	15100-KWB-601	.....	1	1		
2	15119-KWB-600	GASKET, OIL PUMP BODY .....	1	1		
3	15331-GF6-000	ROTOR, OIL PUMP INNER .....	1	1		
	15331-KVR-C00	.....	1	1		
4	15332-GF6-000	ROTOR, OIL PUMP OUTER .....	1	1		
	15332-KVR-C00	.....	1	1		
5	15421-KSP-910	SCREEN, OIL FILTER .....	1	1		
6	93500-05010-0A	SCREW, PAN, 5X10 .....	3	3		
7	96001-06016-00	BOLT, FLANGE, 6X16 .....	2	2		
8	96001-06022-00	BOLT, FLANGE, 6X22 .....	1	1		

## E-15

## CRANKCASE



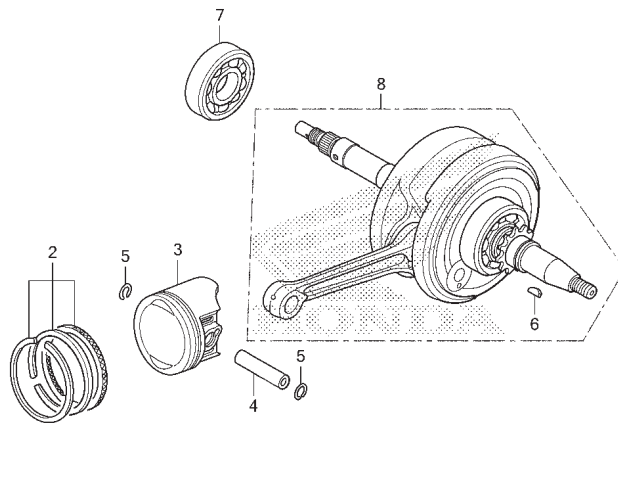
No. Ref.	L.O.N.	(Nomor ref. relatif) Deskripsi	F.R.T.
1	110120	CRANKCASE :RIGHT ..... .TERMASUK: Penurunan dan pemasangan mesin	3,8
2	110115	CRANKCASE :LEFT ..... .TERMASUK: Penurunan dan pemasangan mesin	3,1
	1101A2	CRANKCASE :KEDUA-DUANYA ..... .TERMASUK: Penurunan dan pemasangan mesin	4,1
4	615125	SWITCH, GEAR CHANGE .....	0,2
8	1101F9	OIL SEAL, GEARSHIFT SPINDLE .....	1,2

No. Ref.	No. Part	Deskripsi	JUMLAH REVO 110 PGM-FI (AFS110) FIT&SPOKE (MS) CW (MCS) E E		No. Seri	Kode Parts Catalog
1	11101-KWW-740	CRANKCASE COMP., R. ....	1	1		
2	11201-KWW-740	CRANKCASE COMP., L. ....	1	1		
3	11218-KWW-740	PLATE, OIL STOPPER .....	1	1		
4	35759-KWB-921	CONTACT ASSY., CHANGE SWITCH(TD) .....	1	1	-----	----- SPOKE,CW
	35759-KWW-A41	.....	1	-	-----	----- FIT
5	90031-KWB-600	BOLT, STUD, 7X180.5 .....	4	4		
6	90407-259-000	PACKING, DRAIN COCK, 12.5X20 .....	1	1		
7	90703-HC4-000	DOWEL PIN, 10X14 .....	2	2		
8	91208-KWB-601	OIL SEAL, 11.6X22X7 .....	1	1		
9	92800-12000	BOLT, DRAIN PLUG, 12MM .....	1	1		
10	93101-KWB-8A0	BOLT, HEX., 6X14 .....	1	1		
11	95701-06018-01	BOLT, FLANGE, 6X18 .....	1	1		
12	96001-06060-01	BOLT, FLANGE, 6X60 .....	10	10		
13	96001-06075-01	BOLT, FLANGE, 6X75 .....	1	1		



# E-16

# CRANKSHAFT/PISTON

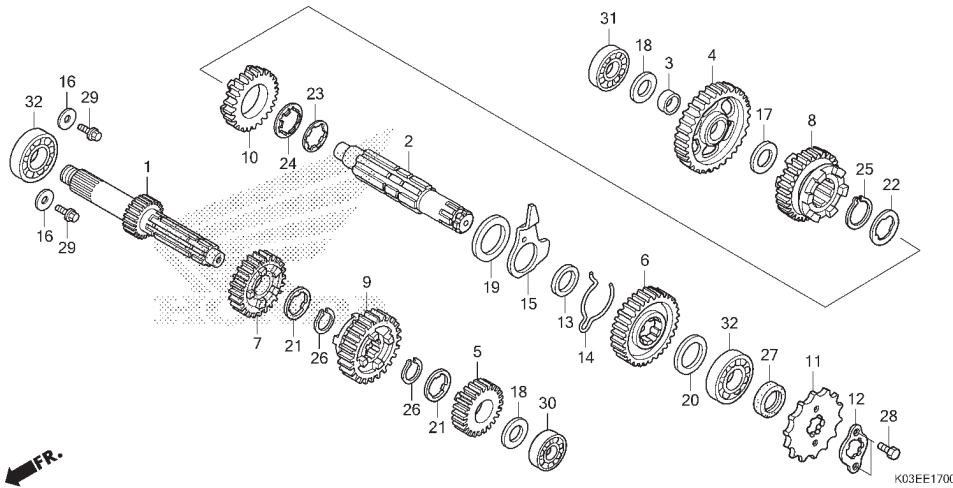


No. Ref.	L.O.N.	(Nomor ref. relatif)	Deskripsi	F.R.T.
3	111103	(2,4,5)	PISTON RING DAN/ATAU PISTON(SATU) .....	1,4
7	1101B7		BEARING, CRANKSHAFT :RIGHT .....	3,4
.TERMASUK: Penurunan dan pemasangan mesin				

No. Ref.	No. Part	Deskripsi	JUMLAH		No. Seri	Kode Parts Catalog
			REVO 110 PGM-FI (AFS110)	FIT&SPOKE (MS) CW (MCS)		
			E	E		
2	13011-K03-305	RING SET, PISTON(STD.) (RK) .....	1	1		
	13011-K03-306	RING SET, PISTON(STD.) (TP) .....	1	1		
	13021-K03-305	RING SET, PISTON(0.25) (RK) .....	(1)	(1)		
	13021-K03-306	RING SET, PISTON(0.25) (TP) .....	(1)	(1)		
	13031-K03-305	RING SET, PISTON(0.50) (RK) .....	(1)	(1)		
	13031-K03-306	RING SET, PISTON(0.50) (TP) .....	(1)	(1)		
	13041-K03-305	RING SET, PISTON(0.75) (RK) .....	(1)	(1)		
	13041-K03-306	RING SET, PISTON(0.75) (TP) .....	(1)	(1)		
	13051-K03-305	RING SET, PISTON(1.00) (RK) .....	(1)	(1)		
	13051-K03-306	RING SET, PISTON(1.00) (TP) .....	(1)	(1)		
3	13101-K03-H10	PISTON(STD.) .....	1	1		
	13102-K03-H10	PISTON(0.25) .....	(1)	(1)		
	13103-K03-H10	PISTON(0.50) .....	(1)	(1)		
	13104-K03-H10	PISTON(0.75) .....	(1)	(1)		
	13105-K03-H10	PISTON(1.00) .....	(1)	(1)		
4	13111-087-001	PIN, PISTON .....	1	1		
5	13115-GN5-911	CLIP, PISTON PIN, 13MM .....	2	2		
6	90741-003-010	KEY, WOODRUFF, 4MM .....	1	1		
7	91001-K03-N32	BEARING, RADIAL BALL, 63/22 (NK) .....	1	1		
	91001-K03-N31	BEARING, RADIAL BALL, 63/22 (SK) .....	1	1		
8	1300A-KWW-A80	CRANKSHAFT, ASSY .....	1	1		

# E-17

# TRANSMISSION

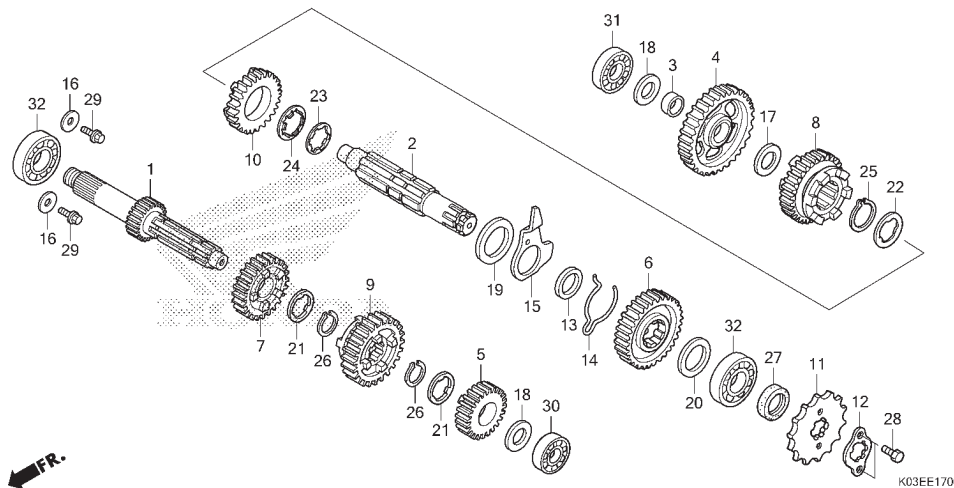


No. Ref.	L.O.N.	(Nomor ref. relatif) Deskripsi	F.R.T.
1		(5,7,9)	
210141		MAINSHAFT, TRANSMISSION .....	2,9
		.TERMASUK: Penurunan dan pemasangan mesin	
210141A		.Ganti countershaft tambahkan .....	0,2
2		(4,6,8,10)	
210142		COUNTERSHAFT, TRANSMISSION .....	2,9
		.TERMASUK: Penurunan dan pemasangan mesin	
210142A		.Ganti mainshaft tambahkan .....	0,2
11		213135 SPROCKET, DRIVE .....	0,2
30		2101C2 BEARING, MAINSHAFT :LEFT .....	2,9
		.TERMASUK: Penurunan dan pemasangan mesin	
31		2101C8 BEARING, COUNTERSHAFT :RIGHT .....	3,6
		.TERMASUK: Penurunan dan pemasangan mesin	
32		2101C5 BEARING, MAINSHAFT :RIGHT .....	3,6
		.TERMASUK: Penurunan dan pemasangan mesin	
		2101C6 BEARING, MAINSHAFT :KEDUA-DUANYA .....	3,8
		.TERMASUK: Penurunan dan pemasangan mesin	

No. Ref.	No. Part	Deskripsi	JUMLAH		No. Seri	Kode Parts Catalog
			REVO 110 PGM-FI (AFS110)			
			FIT&SPOKE (MS)	CW (MCS)		
			E	E		
1	23211-KWW-740	MAINSHAFT(13T) .....	1	1		
2	23221-KWW-740	COUNTERSHAFT .....	1	1		
3	23415-KPH-901	BUSH, 15MM .....	1	1		
4	23421-K03-H10	GEAR, COUNTERSHAFT FIRST(34T) .....	1	1		
5	23431-K03-H10	GEAR, MAINSHAFT SECOND(18T) .....	1	1		
6	23441-K03-H10	GEAR, COUNTERSHAFT SECOND(28T) .....	1	1		
7	23451-K03-H10	GEAR, MAINSHAFT THIRD(22T) .....	1	1		
8	23461-KWW-740	GEAR, COUNTERSHAFT THIRD(25T) .....	1	1		
9	23471-K03-H10	GEAR, MAINSHAFT FOURTH(24T) .....	1	1		
10	23481-K03-H10	GEAR, COUNTERSHAFT FOURTH(22T) .....	1	1		
11	23801-KWW-740	SPROCKET, DRIVE(14T) .....	1	1		
12	23802-GN5-911	PLATE, FIXING .....	1	1		
13	23911-KPH-901	COLLAR, LOCK PLATE .....	1	1		
14	24305-KWB-600	SPRING, CHANGE FRICTION .....	1	1		
15	24306-KWB-600	PLATE, DRUM LOCK .....	1	1		
16	90407-KWW-740	WASHER, 6.2X19X2.3 .....	2	2		
17	90412-187-001	WASHER, THRUST, 15MM .....	1	1		
18	90412-KPH-901	WASHER, SPECIAL, 12X23 .....	2	2		
19	90452-413-001	WASHER, THRUST, 20MM .....	1	1		
20	90452-GB4-771	WASHER, THRUST, 17MM .....	1	1		
21	90461-035-003	WASHER, SPLINE, 17MM .....	2	2		
22	90461-459-010	WASHER, SPLINE, 20MM .....	1	1		
23	90461-KWB-600	WASHER, SPLINE, 20MM .....	1	1		
24	90465-KWB-600	WASHER, LOCK, 20MM .....	1	1		
25	90601-459-000	CIRCLIP, 20MM .....	1	1		

# E-17

# TRANSMISSION

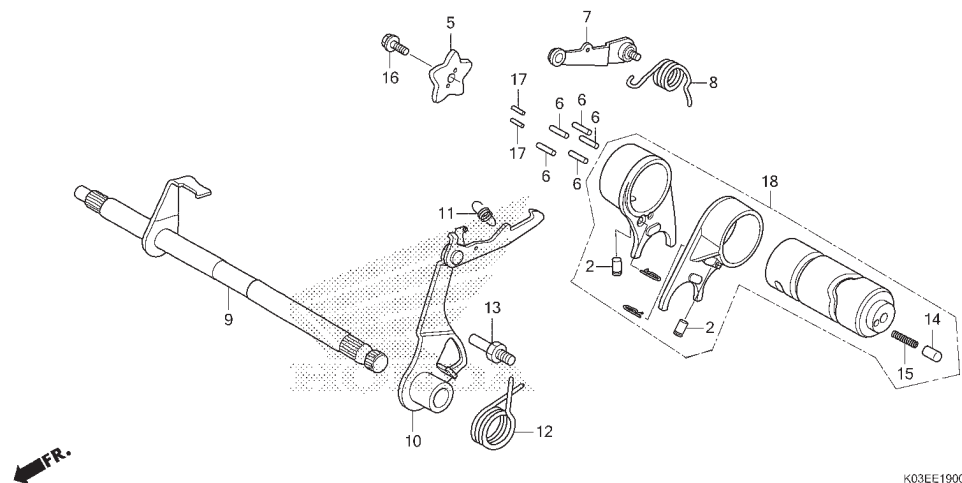


No. Ref.	L.O.N.	(Nomor ref. relatif) Deskripsi	F.R.T.
(32)	2101C7	BEARING, COUNTERSHAFT :LEFT .....	2,9
		.TERMASUK: Penurunan dan pemasangan mesin	
	2101C9	BEARING, COUNTERSHAFT :KEDUA-DUANYA .....	3,8
		.TERMASUK: Penurunan dan pemasangan mesin	
	2101D4	BEARING, MAINSHAFT DAN COUNTERSHAFT :SEMUA .....	4,0
		.TERMASUK: Penurunan dan pemasangan mesin	

No. Ref.	No. Part	Deskripsi	JUMLAH		No. Seri	Kode Parts Catalog
			REVO 110 PGM-FI (AFS110)			
			FIT&SPOKE (MS)	CW (MCS)		
			E	E		
26	90601-KRM-840	CIRCLIP, 17MM .....	2	2		
27	91204-K03-H11	OIL SEAL, 17X29X5 .....	1	1		
28	92101-06010	BOLT, HEX., 6X10 .....	2	2		
29	95701-06012-00	BOLT, FLANGE, 6X12 .....	2	2		
30	HB6001	BEARING, RADIAL BALL, 6001 .....	1	1		
31	HB6201	BEARING, RADIAL BALL, 6201 .....	1	1		
32	96100-62030-01	BEARING, RADIAL BALL, 6203 .....	2	2		

## E-19

## GEARSHIFT DRUM

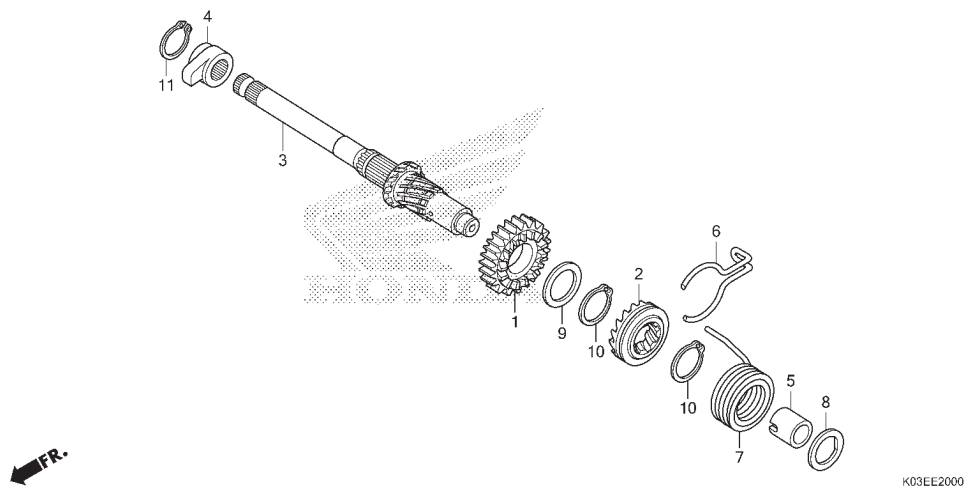


No. Ref.	L.O.N.	(Nomor ref. relatif) Deskripsi	F.R.T.
5	2101D6	PLATE, GEARSHIFT DRUM STOPPER .....	1,0
7		(8)	
	210125	STOPPER OR SPRING, SHIFT DRUM .....	1,0
9	210122	SPINDLE, GEARSHIFT .....	1,1
10		(12)	
	210127	ARM, GEARSHIFT .....	1,1

No. Ref.	No. Part	Deskripsi	JUMLAH		No. Seri	Kode Parts Catalog
			REVO 110 PGM-FI (AFS110)			
			FIT&SPOKE (MS)	CW (MCS)		
			E	E		
2	24261-121-742	PIN, GEARSHIFT FORK GUIDE .....	2	2		
5	24411-KWW-740	PLATE, GEARSHIFT DRUM STOPPER .....	1	1		
6	24421-200-001	PIN, GEARSHIFT DRUM .....	5	5		
7	24430-GB4-772	ARM COMP., SHIFT DRUM STOPPER .....	1	1		
8	24435-GF6-003	SPRING, SHIFT DRUM STOPPER .....	1	1		
9	24610-KWW-740	SPINDLE COMP., GEARSHIFT .....	1	1		
10	24630-KWB-600	ARM COMP., GEARSHIFT .....	1	1		
	24630-KWW-640	.....	1	1		
11	24641-041-000	SPRING, GEARSHIFT ARM .....	1	1		
12	24651-041-001	SPRING, GEARSHIFT RETURN .....	1	1		
13	24652-KPH-900	PIN, SHIFT RETURN SPRING .....	1	1		
14	35751-KPH-900	CAP, CHANGE SWITCH CONTACT .....	1	1		
15	35752-KPH-901	SPRING, CHANGE SWITCH CONTACT .....	1	1		
16	90071-171-010	BOLT, KNOCK, 6MM .....	1	1		
17	96220-30100	ROLLER, 3X10 .....	2	2		
18	2430A-KWW-A80	DRUM, ASSY GEAR SHIFT .....	1	1		

# E-20

# KICK STARTER SPINDLE

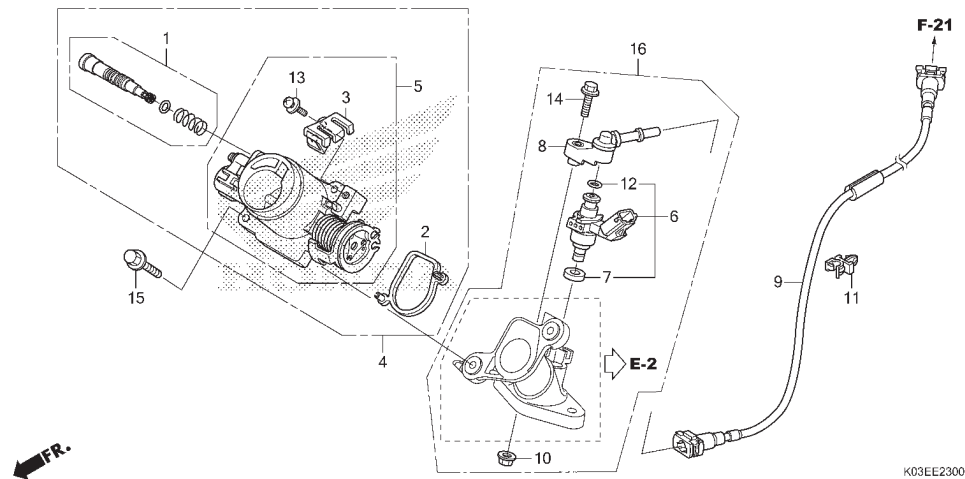


No. Ref.	L.O.N.	(Nomor ref. relatif) Deskripsi	F.R.T.
1	(2,6)		
1121A0		PINION, KICK STARTER .....	2,8
		.TERMASUK: Penurunan dan pemasangan mesin	
3	1121A2	SPINDLE, KICK STARTER .....	2,8
		.TERMASUK: Penurunan dan pemasangan mesin	
7	112103	SPRING, KICK STARTER RETURN .....	2,8
		.TERMASUK: Penurunan dan pemasangan mesin	

No. Ref.	No. Part	Deskripsi	JUMLAH		No. Seri	Kode Parts Catalog
			REVO 110 PGM-FI (AFS110)			
			FIT&SPOKE (MS)	CW (MCS)		
			E	E		
1	28211-KWW-740	PINION, KICK STARTER(23T) .....	1	1		
2	28221-KWW-740	RATCHET, STARTER DRIVE .....	1	1		
3	28251-KWW-740	SPINDLE, KICK STARTER .....	1	1		
4	28262-KWB-600	RETAINER, KICK SPINDLE .....	1	1		
5	28265-KWB-600	COLLAR, KICK SPRING .....	1	1		
6	28271-KWB-600	SPRING, FRICTION STARTER GEAR .....	1	1		
7	28281-KWB-600	SPRING, KICK RETURN .....	1	1		
8	90451-KGH-901	WASHER, SPECIAL, 14MM .....	1	1		
9	90454-107-002	WASHER, THRUST, 20MM .....	1	1		
10	90605-200-001	SET RING, 20MM .....	2	2		
11	94510-16001	CIRCLIP, EXTERNAL, 16MM .....	1	1		

## E-23

## THROTTLE BODY

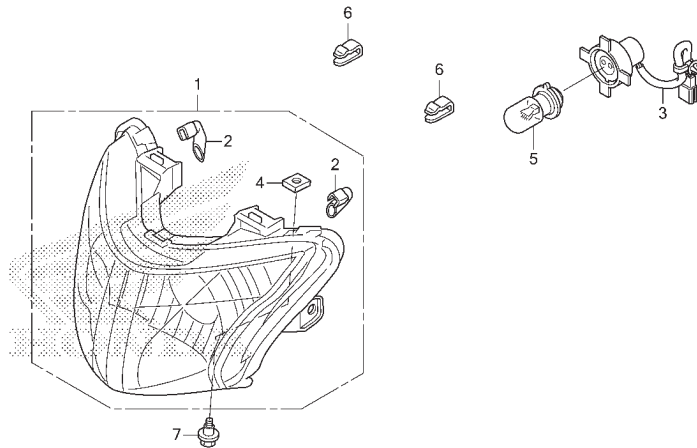


No. Ref.	L.O.N.	(Nomor ref. relatif) Deskripsi	F.R.T.
4		(2)	
5	311132	BODY ASSY., THROTTLE .....	0,9
6	311130	BODY, THROTTLE .....	1,0
		(7,8,12)	
9	311145	INJECTOR, FUEL .....	1,0
	310162	HOSE, FUEL FEED .....	0,8

No. Ref.	No. Part	Deskripsi	JUMLAH REVO 110 PGM-FI (AFS110) FIT&SPOKE (MS) CW (MCS) E E		No. Seri	Kode Parts Catalog
1	16016-K03-H11	SCREW SET .....	1	1		
2	16075-KWW-641	O-RING .....	1	1		
3	16169-K18-901	STAY, WIRE .....	1	1		
4	16400-K03-N31	THROTTLE BODY ASSY.(GQRS A) .....	1	1		
5	16410-K03-N31	BODY SET .....	1	1		
6	16450-K03-N31	INJECTOR ASSY., FUEL .....	1	1		
7	16472-KPC-D51	RING, SEAL .....	1	1		
8	17560-KWW-640	JOINT COMP., INJECTOR .....	1	1		
9	17570-K03-N32	HOSE COMP., FUEL FEED .....	1	1		
10	90301-473-003	NUT, U, 6MM(FU) .....	1	1		
11	90661-KPH-701	CLIP, PIPE .....	1	1		
12	91301-GGL-J02	O-RING, 6.3X2.2 .....	1	1		
13	93892-05012-18	SCREW-WASHER, 5X12 .....	1	1		
14	95701-06028-01	BOLT, FLANGE, 6X28 .....	1	1		
15	96001-06018-00	BOLT, FLANGE, 6X18 .....	2	2		
16	17100-K03-N30	PIPE ASSY, INLET .....	1	1		

# F-1

# HEADLIGHT

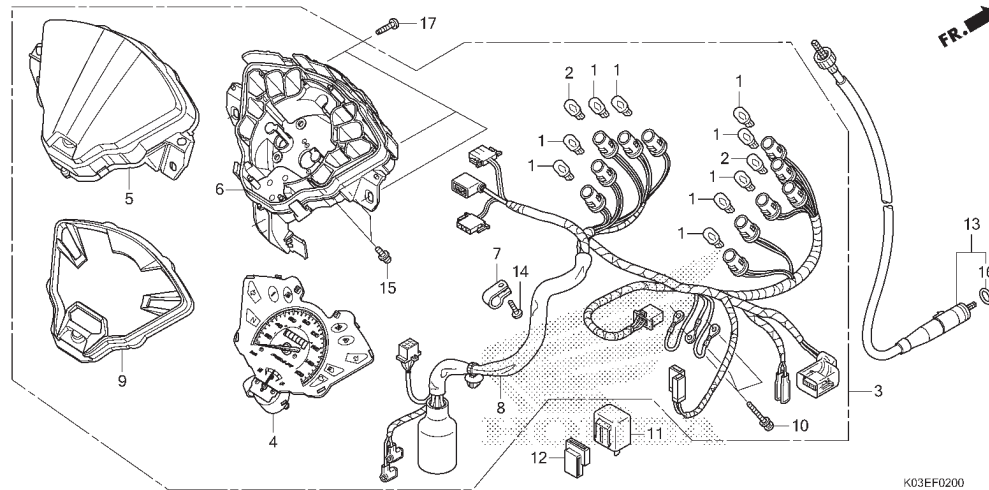


No. Ref.	L.O.N.	(Nomor ref. relatif) Deskripsi	F.R.T.
1	6161A7	HEADLIGHT UNIT .....	0,4
3	6161B1	SOCKET, HEADLIGHT .....	0,2
5	616118	BULB, HEADLIGHT .....	0,2

No. Ref.	No. Part	Deskripsi	JUMLAH		No. Seri	Kode Parts Catalog
			REVO 110 PGM-FI (AFS110)			
			FIT&SPOKE (MS)	CW (MCS)		
			E	E		
1	33110-K03-N31	HEADLIGHT UNIT .....	1	1		
2	33113-K20-901	PIPE, CP .....	2	2		
3	33115-K03-N31	CORD, HEADLIGHT .....	1	1		
4	33115-KBA-830	NUT, ADJUST .....	1	1		
5	34901-KVY-901	BULB, HEADLIGHT(ST) (12V 32/32W) .....	1	1		
6	53209-GAH-000	CLIP, HEADLIGHT .....	2	2		
7	90101-KZL-930	BOLT, ADJUSTING .....	1	1		

## F-2

## METER(TIPE SPOKE&amp;CW)



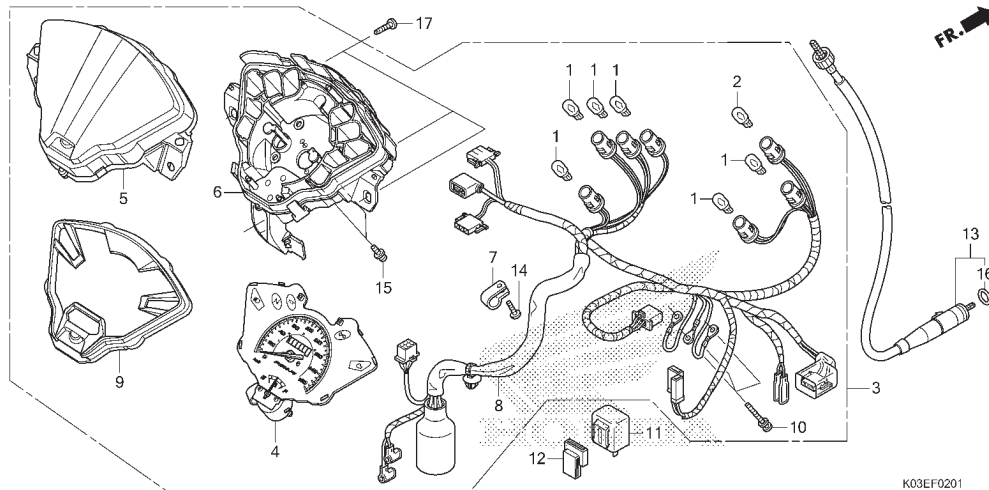
No. Ref.	L.O.N.	(Nomor ref. relatif) Deskripsi	F.R.T.
1	6161G3	(2) BULB, METER .....	0,2
3	8121A1	METER ASSY., COMBINATION .....	0,8
4	8121A2	METER, COMBINATION .....	1,0
5		(9)	
	8121B7	LENS, METER .....	0,8
6	8121B3	CASE, METER .....	0,9
8	6161G4	SOCKET ASSY., METER BULB .....	0,8
11	6111C3	RELAY, WINKER .....	0,4
13	811160	CABLE, SPEEDOMETER .....	0,5

No. Ref.	No. Part	Deskripsi	JUMLAH		No. Seri	Kode Parts Catalog
			REVO 110 PGM-FI (AFS110)			
			FIT&SPOKE (MS)	CW (MCS)		
			E	E		
1	34908-KVE-900	BULB, WEDGE BASE(T10)(12V 1,7W)(TS) .....	9	9	-----	SPOKE,CW
	34908-KWW-641	BULB, WEDGE BASE(T10)(12V 1,7W)(DS) .....	9	9	-----	SPOKE,CW
2	34909-KVR-600	BULB, WEDGE BASE(T10)(12V 3,4W)(TS) .....	2	2	-----	SPOKE,CW
	34909-KWW-641	BULB, WEDGE BASE(T10)(12V 3,4W)(DS) .....	2	2	-----	SPOKE,CW
3	37200-K03-N31	SPEEDOMETER ASSY.(KPH) .....	1	1	-----	SPOKE,CW
4	37210-K03-N31	METER COMP., SPEED & FUEL .....	1	1	-----	SPOKE,CW
5	37211-K03-N31	GLASS .....	1	1	-----	SPOKE,CW
6	37212-K03-N31	CASE COMP., UNDER .....	1	1	-----	SPOKE,CW
7	37215-KWW-641	CLAMP .....	1	1	-----	SPOKE,CW
8	37224-K03-N31	SOCKET COMP. ....	1	1	-----	SPOKE,CW
9	37230-K03-N31	PLATE ASSY., REFLECTING .....	1	1	-----	SPOKE,CW
10	37305-KWW-641	SCREW-WASHER, 3X22 .....	3	3	-----	SPOKE,CW
11	38301-GBG-911	RELAY COMP., WINKER(MB) .....	1	1	-----	SPOKE,CW
12	38306-KJ6-740	SUSPENSION, WINKER RELAY .....	1	1	-----	SPOKE,CW
13	44830-KWW-A81	CABLE ASSY., SPEEDOMETER(HX) .....	1	1	-----	SPOKE,CW
	44830-KWW-A82	CABLE ASSY., SPEEDOMETER .....	1	1	-----	SPOKE,CW
14	90109-KWW-641	SCREW, TAPPING, 4X14 .....	1	1	-----	SPOKE,CW
15	90110-KWW-641	SCREW-WASHER, SPECIAL .....	2	2	-----	SPOKE,CW
16	91256-KK3-840	O-RING, 10X1.5 .....	1	1	-----	SPOKE,CW
17	93903-25310	SCREW, TAPPING, 5X16 .....	3	3	-----	SPOKE,CW



# F-2-1

# METER(TIPE FIT)

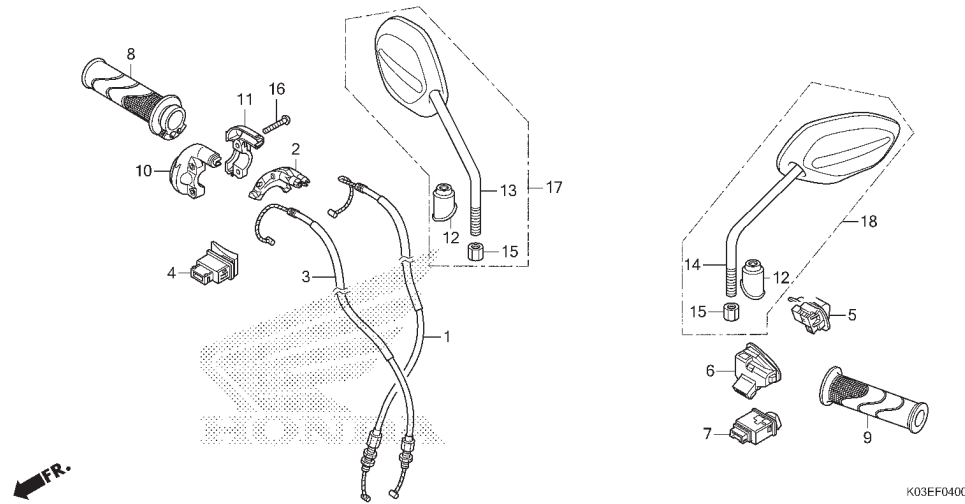


No. Ref.	L.O.N.	(Nomor ref. relatif)	Deskripsi	F.R.T.
1	6161G3	(2)	BULB, METER .....	0,2
			.CATATAN: Waktu sama untuk 2 unit atau lebih	
3	8121A1		METER ASSY., COMBINATION .....	0,8
4	8121A2		METER, COMBINATION .....	1,0
5		(9)		
	8121B7		LENS, METER .....	0,8
6	8121B3		CASE, METER .....	0,9
8	6161G4		SOCKET ASSY., METER BULB .....	0,8
11	6111C3		RELAY, WINKER .....	0,4
13	811160		CABLE, SPEEDOMETER .....	0,5

No. Ref.	No. Part	Deskripsi	JUMLAH REVO 110 PGM-FI (AFS110) FIT&SPOKE (MS) CW (MCS) E E		No. Seri	Kode Parts Catalog
1	34908-KVE-900	BULB, WEDGE BASE(T10) (12V 1,7W) (TS) .....	6	-	-----	FIT
	34908-KWW-641	BULB, WEDGE BASE(T10) (12V 1,7W) (DS) .....	6	-	-----	FIT
2	34909-KVR-600	BULB, WEDGE BASE(T10) (12V 3,4W) (TS) .....	1	-	-----	FIT
	34909-KWW-641	BULB, WEDGE BASE(T10) (12V 3,4W) (DS) .....	1	-	-----	FIT
3	37200-K03-N51	SPEEDOMETER ASSY. (KPH) .....	1	-	-----	FIT
4	37210-K03-N51	METER COMP., SPEED & FUEL .....	1	-	-----	FIT
5	37211-K03-N31	GLASS .....	1	-	-----	FIT
6	37212-K03-N51	CASE COMP., UNDER .....	1	-	-----	FIT
7	37215-KWW-641	CLAMP .....	1	-	-----	FIT
8	37224-K03-N51	SOCKET COMP. ....	1	-	-----	FIT
9	37230-K03-N31	PLATE ASSY., REFLECTING .....	1	-	-----	FIT
10	37305-KWW-641	SCREW-WASHER, 3X22 .....	3	-	-----	FIT
11	38301-GBG-911	RELAY COMP., WINKER (MB) .....	1	-	-----	FIT
12	38306-KJ6-740	SUSPENSION, WINKER RELAY .....	1	-	-----	FIT
13	44830-KWW-A81	CABLE ASSY., SPEEDOMETER (HX) .....	1	-	-----	FIT
	44830-KWW-A82	CABLE ASSY., SPEEDOMETER .....	1	-	-----	FIT
14	90109-KWW-641	SCREW, TAPPING, 4X14 .....	1	-	-----	FIT
15	90110-KWW-641	SCREW-WASHER, SPECIAL .....	2	-	-----	FIT
16	91256-KK3-840	O-RING, 10X1.5 .....	1	-	-----	FIT
17	93903-25310	SCREW, TAPPING, 5X16 .....	3	-	-----	FIT

# F-4

# HANDLE GRIP/SWITCH/CABLE/MIRROR



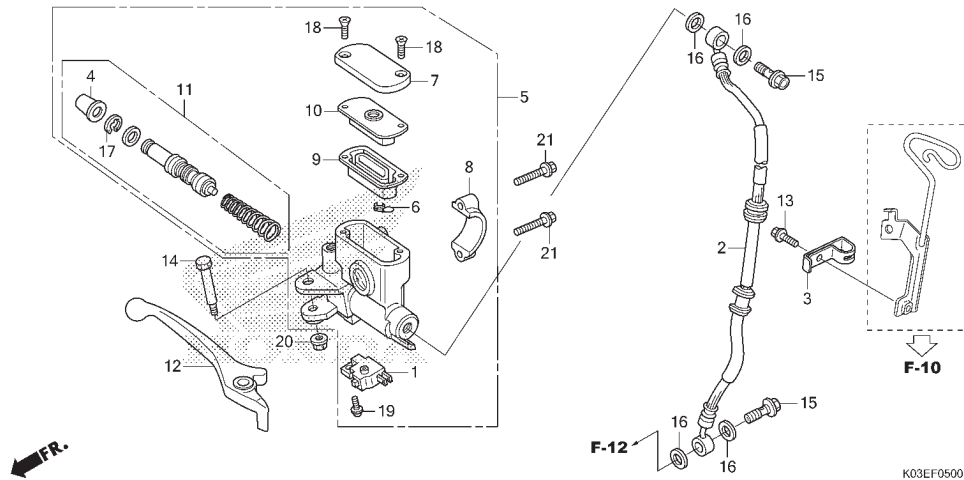
No. Ref.	L.O.N.	(Nomor ref. relatif) Deskripsi	F.R.T.
1		(3)	
	811100	CABLE, THROTTLE .....	1,0
4	615116	SWITCH, STARTER .....	0,4
5	615117	SWITCH, DIMMER .....	0,4
6	6151A3	SWITCH, HORN .....	0,4
7	615118	SWITCH, WINKER .....	0,4
8	810150	GRIP, THROTTLE .....	0,9
9	8101C0	GRIP, HANDLE :LEFT .....	0,1
10		(11)	
	810155	HOUSING, THROTTLE .....	0,3
.CATATAN: Waktu sama untuk 2 unit			

3

No. Ref.	No. Part	Deskripsi	JUMLAH REVO 110 PGM-FI (AFS110) FIT&SPOKE (MS) CW (MCS) E E		No. Seri	Kode Parts Catalog
1	17910-K03-N31	CABLE COMP. A, THROTTLE .....	1	1		
2	17914-K03-N30	SLIDER, THROTTLE CABLE .....	1	1		
3	17920-K03-N31	CABLE COMP. B, THROTTLE .....	1	1		
4	35160-KYZ-901	SWITCH UNIT, STARTER .....	1	1		
5	35170-KYZ-901	SWITCH UNIT, DIMMER .....	1	1		
6	35180-GGZ-J01	SWITCH UNIT, HORN(TD) .....	1	1		
7	35200-GGZ-J01	SWITCH UNIT, WINKER(TD) .....	1	1		
8	53140-K03-N30	GRIP COMP., THROTTLE .....	1	1		
9	53166-KWB-600	GRIP, L. HANDLE .....	1	1		
10	53167-K03-N30	HOUSING, FR. THROTTLE .....	1	1		
11	53168-K03-N30	HOUSING, RR. THROTTLE .....	1	1		
12	88113-KWW-A00	CAP, LOCK NUT .....	2	2		
13	88210-KWW-A40	MIRROR COMP., R. ....	1	1		
14	88220-KWW-A40	MIRROR COMP., L. ....	1	1		
15	90314-KVR-600	NUT, LOCK .....	2	2		
16	93500-05025-0G	SCREW, PAN, 5X25 .....	2	2		
17	88110-KWW-A40	MIRROR ASSY., R. BACK .....	1	1		
18	88120-KWW-A40	MIRROR ASSY., L. BACK .....	1	1		

# F-5

# FRONT BRAKE MASTER CYLINDER

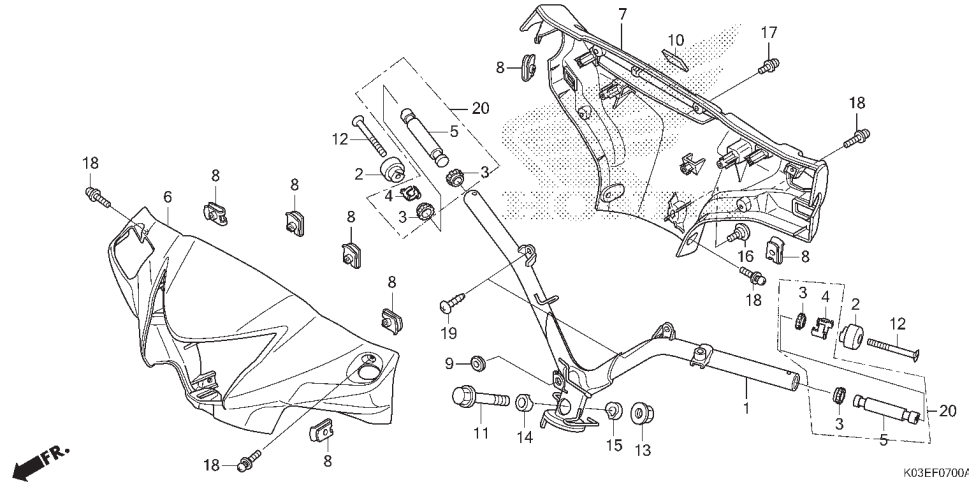


No. Ref.	L.O.N.	(Nomor ref. relatif) Deskripsi	F.R.T.
1	6151B2	SWITCH, FRONT STOP .....	0,2
2	7121A0	HOSE, FRONT BRAKE .....	0,6
		.TERMASUK: Pengeluaran minyak rem	
5	712105	CYLINDER, FRONT BRAKE MASTER .....	0,6
		.TERMASUK: Pengeluaran minyak rem	
9	7121G6	DIAPHRAGM, FRONT BRAKE MASTER .....	0,1
11	7121G9	PISTON SET, FRONT BRAKE MASTER .....	0,6
		.TERMASUK: Pengeluaran minyak rem	
12	8101C7	LEVER, HANDLE :RIGHT .....	0,3

No. Ref.	No. Part	Deskripsi	JUMLAH		No. Seri	Kode Parts Catalog
			REVO 110 PGM-FI (AFS110)			
			FIT&SPOKE (MS)	CW (MCS)		
			E	E		
1	35340-KWB-601	SWITCH ASSY., FR. STOP .....	1	1		
2	45126-K03-N31	HOSE COMP., FR. BRAKE .....	1	1		
3	45157-KWW-A00	CLAMPER B, BRAKE HOSE .....	1	1		
4	45504-410-004	BOOT COMP. ....	1	1		
5	45510-K03-N30	CYLINDER SUB ASSY., FR. BRAKE .....	1	1		
6	45512-MA6-007	PROTECTOR .....	1	1		
7	45513-GW0-913	CAP, MASTER CYLINDER .....	1	1		
8	45517-166-007	HOLDER, MASTER CYLINDER .....	1	1		
9	45520-GW0-912	DIAPHRAGM .....	1	1		
10	45521-GW0-913	PLATE, DIAPHRAGM .....	1	1		
11	45530-KVY-911	CYLINDER SET, MASTER .....	1	1		
12	53175-KRS-T80	LEVER, R. STEERING HANDLE .....	1	1		
13	90102-KGH-900	BOLT, FLANGE, 6X10 .....	1	1		
14	90114-KGH-900	BOLT, HANDLE LEVER PIVOT .....	1	1		
15	90145-GAZ-981	BOLT, OIL, 10X22 .....	2	2		
16	90545-300-000	WASHER, OIL BOLT .....	4	4		
17	90651-MA5-672	CIRCLIP .....	1	1		
18	93600-04012-1G	SCREW, FLAT, 4X12 .....	2	2		
19	93893-04012-17	SCREW-WASHER, 4X12 .....	1	1		
20	94050-0600	NUT, FLANGE, 6MM .....	1	1		
21	95701-06022-01	BOLT, FLANGE, 6X22 .....	2	2		

# F-7

# HANDLE PIPE/HANDLE COVER



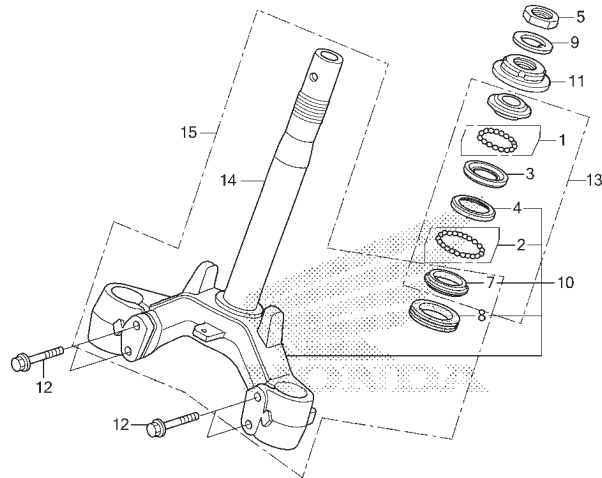
No. Ref.	L.O.N.	(Nomor ref. relatif) Deskripsi	F.R.T.
1	810100	PIPE, STEERING HANDLE .....	1,4
5		(2,3)	
	8101D6	WEIGHT B, HANDLE :LEFT .....	0,2
	8101D7	WEIGHT B, HANDLE :RIGHT .....	0,2
	8101D8	WEIGHT B, HANDLE :KEDUA-DUANYA .....	0,4
6	4131B5	COVER, HANDLE :FRONT .....	0,4
7	4131B6	COVER, HANDLE :REAR .....	0,4
	4131U1	COVER, HANDLE :KEDUA-DUANYA .....	0,5

3

No. Ref.	No. Part	Deskripsi	JUMLAH REVO 110 PGM-FI (AFS110) FIT&SPOKE (MS) CW (MCS) E E		No. Seri	Kode Parts Catalog
1	53100-K03-N30	PIPE COMP., STEERING HANDLE (DISK) .....	1	1		
2	53105-KWW-640	WEIGHT A, STEERING HANDLE .....	2	2		
3	53107-KW7-930	RUBBER, HANDLE WEIGHT .....	4	4		
4	53108-KR3-770	RING, HANDLE WEIGHT SNAP .....	2	2		
5	53125-KWW-640	WEIGHT B, STEERING HANDLE .....	2	2		
6	53205-K03-N30ZA	COVER FR. HANDLE(WL) *NH1* .....	1	1		
7	53206-K03-N30ZA	COVER COMP., RR. HANDLE *NH1* .....	1	1		
8	64521-MN5-000	NUT, CLIP, 4MM .....	8	8		
9	83551-376-001	GROMMET, SIDE COVER .....	1	1		
10	86150-KYS-940	EMBLEM, PRODUCT .....	1	1		
11	90102-KWW-640	BOLT, FLANGE, 10X48 .....	1	1		
12	90191-KWB-600	SCREW, OVAL, 6X45 .....	2	2		
13	90304-KGH-901	NUT, U, 10MM .....	1	1		
14	90501-KPH-880	COLLAR A, HANDLE SETTING .....	1	1		
15	90505-KPH-880	COLLAR B, HANDLE SETTING .....	1	1		
16	91509-GE2-760	SCREW, PAN, 5X11.5 .....	1	1		
17	93891-04012-07	SCREW-WASHER, 4X12 .....	2	2		
18	93891-04016-08	SCREW-WASHER, 4X16 .....	6	6		
19	93903-24481	SCREW, TAPPING, 4X16 .....	2	2		
20	5312A-KWW-A80	WEIGHT B, ASSY., STEERING HANDLE .....	2	2		

# F-9

# STEERING STEM

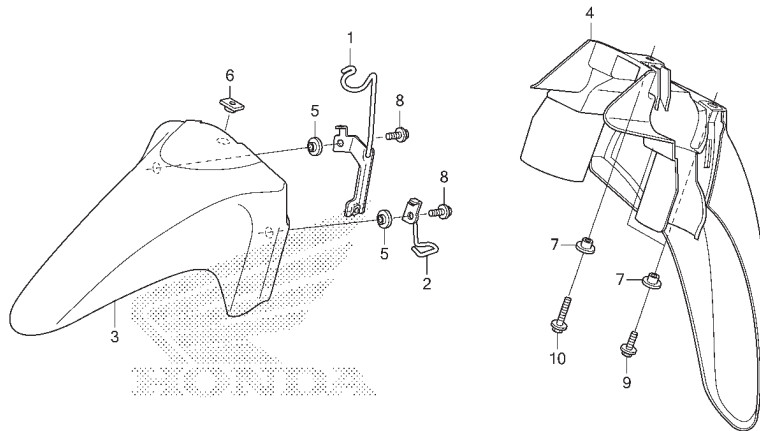


No. Ref.	L.O.N.	(Nomor ref. relatif)	Deskripsi	F.R.T.
3		(1)		
	5101A0	RACE, STEERING BALL :ATAS .....		1,7
4	5101A1	RACE, STEERING BALL :BAWAH .....		1,7
	5101C9	RACE, STEERING BALL :KEDUA-DUANYA .....		1,7
7		(2,8)		
	5101B0	RACE, STEERING BOTTOM CONE .....		1,8
10	510100	STEM ATAU SHAFT ASSY., STEERING .....		1,7
11	5101B2	THREAD, STEERING HEAD TOP .....		1,1

No. Ref.	No. Part	Deskripsi	JUMLAH REVO 110 PGM-FI (AFS110) FIT&SPOKE (MS) CW (MCS) E E		No. Seri	Kode Parts Catalog
1	06530-GBG-B20	BALL SET, STEEL, #6X23 .....	1	1		
2	06531-GBG-B20	BALL SET, STEEL, #6X29 .....	1	1		
3	50301-GN5-902	RACE, STEERING TOP BALL .....	1	1		
4	50302-GN5-901	RACE, STEERING BOTTOM BALL .....	1	1		
5	50306-GN5-901	NUT, STEERING STEM LOCK .....	1	1		
7	53212-GN5-901	RACE, STEERING BOTTOM CONE .....	1	1		
8	53214-GN5-900	DUST SEAL, STEERING HEAD .....	1	1		
9	53216-GN5-830	WASHER, STEERING STEM NUT .....	1	1		
10	53219-KWW-A80	STEM SUB ASSY., STEERING .....	1	1		
11	53220-GN5-900	THREAD COMP., STEERING HEAD TOP .....	1	1		
12	95801-10045-00	BOLT, FLANGE, 10X45 .....	4	4		
13	06535-GN5-505	RACE, STEERING KIT .....	1	1		
14	53200-KWW-A80	STEM COMP., STEERING .....	1	1		
15	5320A-KWW-A80	STEM COMP., STEERING ASSY. ....	1	1		

# F-10

# FRONT FENDER



FR.

K03EF1000

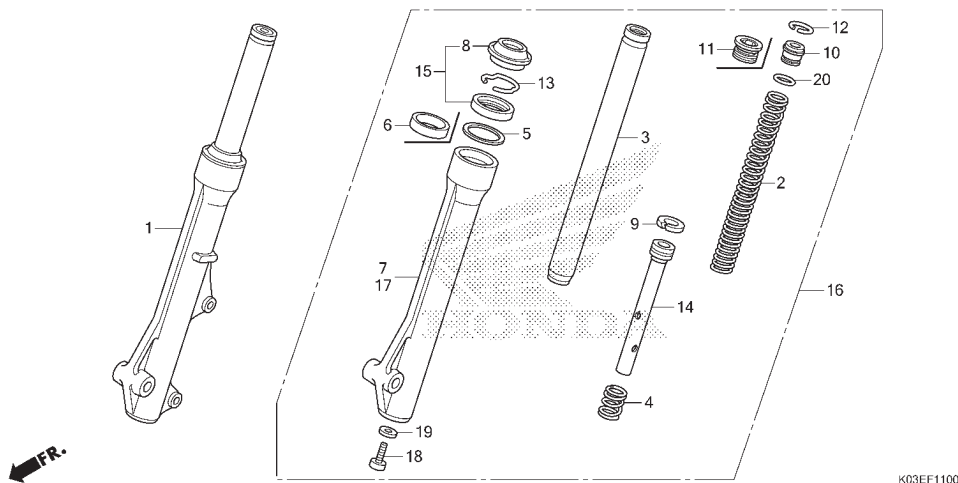
No. Ref.	L.O.N.	(Nomor ref. relatif) Deskripsi	F.R.T.
3	413103	FENDER A, FRONT .....	0,3
4	413104	FENDER B, FRONT .....	0,4
CATATAN : Termasuk No. Ref. 7			

3

No. Ref.	No. Part	Deskripsi	JUMLAH		No. Seri	Kode Parts Catalog
			REVO 110 PGM-FI (AFS110)			
			FIT&SPOKE (MS)	CW (MCS)		
			E	E		
1	45156-KWW-A00	CLAMPER, BRAKE HOSE .....	1	1		
2	45465-KWW-640	GUIDE COMP., BRAKE CABLE .....	1	1		
3	61100-K03-N30ZF	FENDER A, FR.				
	*NH1*	.....BLACK	1	1		
4	61200-KWW-640	FENDER B, FR.				
	*NH1*	.....BLACK	1	1		
5	81312-KPH-900	COLLAR, FR. FENDER .....	2	2		
6	90301-K03-N30	NUT, SPECIAL, 6MM .....	1	1		
7	90503-KBP-900	COLLAR, MAIN SIDE COVER .....	3	3		
8	96001-06012-01	BOLT, FLANGE, 6X12 .....	2	2		
9	96001-06014-00	BOLT, FLANGE, 6X14 .....	2	2		
10	96001-06025-00	BOLT, FLANGE, 6X25 .....	1	1		

# F-11

# FRONT FORK

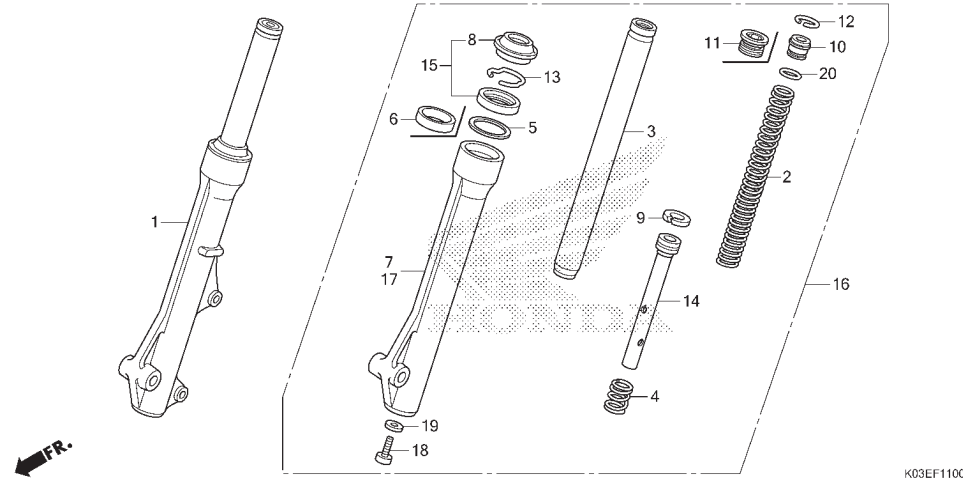


No. Ref.	L.O.N.	(Nomor ref. relatif) Deskripsi	F.R.T.
1	5111C3	FORK ASSY., FRONT :RIGHT .....	0,5
2	5111C5	SPRING, FRONT FORK :LEFT .....	0,7
	5111C6	SPRING, FRONT FORK :RIGHT .....	0,7
	5111C7	SPRING, FRONT FORK :KEDUA-DUANYA .....	1,0
3		(4,9,14)	
	5111G2	PIPE, FRONT FORK :LEFT .....	0,8
	5111G3	PIPE, FRONT FORK :RIGHT .....	0,8
	5111G4	PIPE, FRONT FORK :KEDUA-DUANYA .....	1,3
7		(6)	
	5111D2	CASE, BOTTOM :RIGHT .....	0,9
15	5.11E+10	SEAL SET, FRONT FORK :LEFT .....	0,9
	5.11E+11	SEAL SET, FRONT FORK :RIGHT .....	0,9
	5.11E+12	SEAL SET, FRONT FORK :KEDUA-DUANYA .....	1,5
16	5111C2	FORK ASSY., FRONT :LEFT .....	0,5
	5111C4	FORK ASSY., FRONT :KEDUA-DUANYA .....	0,7
17		(6)	
	5111D1	CASE, BOTTOM :LEFT .....	0,9

No. Ref.	No. Part	Deskripsi	JUMLAH REVO 110 PGM-FI (AFS110) FIT&SPOKE (MS) CW (MCS) E E		No. Seri	Kode Parts Catalog
1	51400-KWW-A81	FORK ASSY., R. FR.(SW) .....	1	1		
	51400-KWW-A92	FORK ASSY., R. FR.(CU) .....	1	1		
2	51401-KWW-641	SPRING, FR. FORK(SW) .....	2	2		
	51401-KWW-662	SPRING, FR. FORK(CU) .....	2	2		
3	51410-KWW-641	PIPE COMP., FR. FORK(SW) .....	2	2		
	51410-KWW-662	PIPE COMP., FR. FORK(CU) .....	2	2		
4	51412-GN5-901	SPRING, REBOUND(SW) .....	2	2		
	51412-KWW-662	SPRING, REBOUND(CU) .....	2	2		
5	51412-KWB-601	RING, BACK UP (SW) .....	1	1		
	51413-KWW-662	RING, BACK UP(CU) .....	2	2		
6	51414-KWW-662	BUSH, GUIDE(CU) .....	2	2		
7	51420-KWW-A81	CASE COMP., R. FR. BOTTOM(SW) .....	1	1		
	51420-KWW-A92	CASE COMP., R. FR. BOTTOM(CU) .....	1	1		
8	51425-GN5-901	SEAL, DUST(SW) .....	2	2		
	51425-KWW-662	SEAL, DUST(CU) .....	2	2		
9	51437-KWB-601	RING, PISTON(SW) .....	2	2		
	51437-KWW-662	RING, PISTON(CU) .....	2	2		
10	51454-KEV-881	SEAT B, SPRING(SW) .....	2	2		
11	51454-KWW-662	BOLT, FR. FORK(CU) .....	2	2		
12	51456-KPH-901	RING, STOPPER(SW) .....	2	2		
13	51466-065-901	RING, OIL SEAL STOPPER(SW) .....	2	2		
	51466-KWW-662	RING, OIL SEAL STOPPER(CU) .....	2	2		
14	51470-KWW-662	PIPE, SEAT(CU) .....	2	2		
	51470-KWW-A01	PIPE, SEAT(SW) .....	2	2		
15	51490-KGH-901	SEAL SET, FR. FORK(SW) .....	2	2		
	51490-KWW-662	SEAL SET, FR. FORK(CU) .....	2	2		

# F-11

# FRONT FORK



No. Ref.	L.O.N.	(Nomor ref. relatif)	Deskripsi	F.R.T.
----------	--------	----------------------	-----------	--------

5111D3	CASE, BOTTOM	:KEDUA-DUANYA	.....	1,5
--------	--------------	---------------	-------	-----

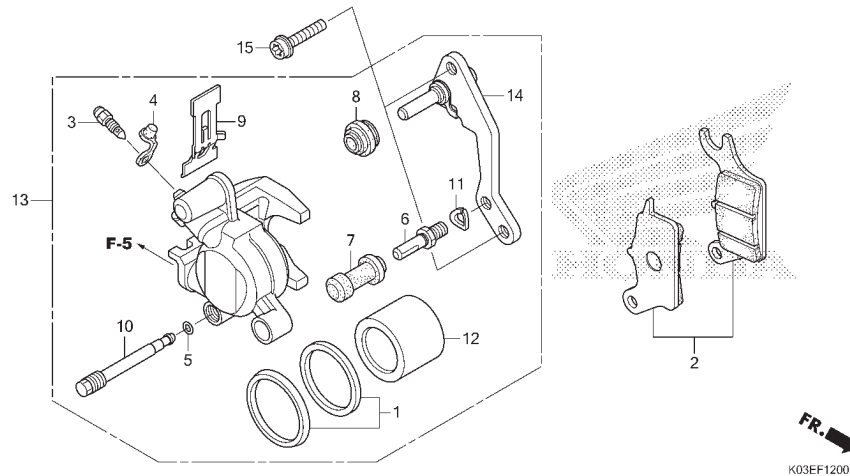
3

No. Ref.	No. Part	Deskripsi	JUMLAH		No. Seri	Kode Parts Catalog
			REVO 110 PGM-FI (AFS110)	FIT&SPOKE (MS) CW (MCS)		
16	51500-KWW-A81	FORK ASSY., L. FR.(SW)	1	1		
	51500-KWW-A92	FORK ASSY., L. FR.(CU)	1	1		
17	51520-KWW-A81	CASE COMP., L. FR. BOTTOM(SW)	1	1		
	51520-KWW-A92	CASE COMP., L. BOTTOM(CU)	1	1		
18	90116-KV3-702	BOLT, SOCKET, 8MM(SW)	2	2		
	90116-KWW-662	BOLT, SOCKET, 8MM(CU)	2	2		
19	90544-283-000	WASHER, SPECIAL, 8MM(SW)	2	2		
	90544-KRF-H71	WASHER, SPECIAL, 8MM(CU)	2	2		
20	91356-GMO-003	O-RING, 15.8X2.4(SW)	2	2		
	91356-KWW-662	O-RING, 15.8X2.85(CU)	2	2		



# F-12

# FRONT BRAKE CALIPER

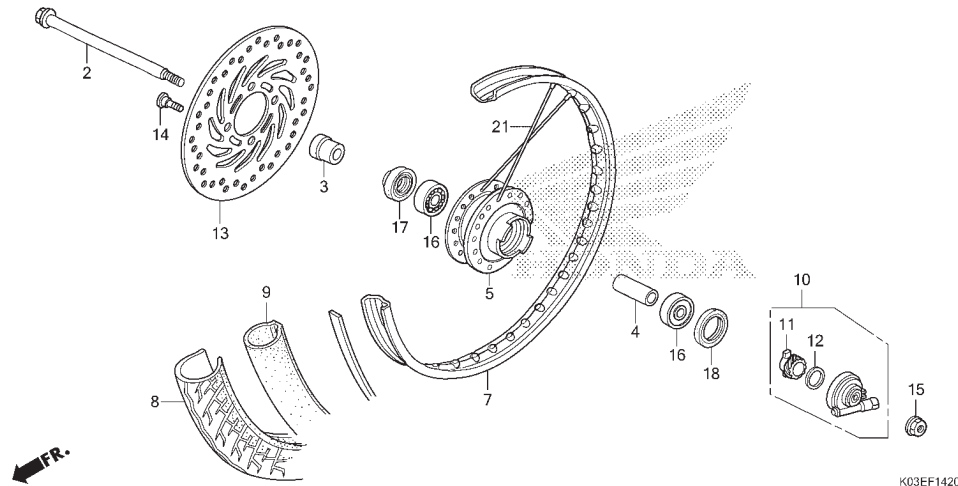


No. Ref.	L.O.N.	(Nomor ref. relatif) Deskripsi	F.R.T.
2	711115	SHOE(PAD) SET, BRAKE :FRONT ..... (1)	0,1
12	7111D1	PISTON, FRONT BRAKE CALIPER ..... .TERMASUK: Pengeluaran minyak rem	0,5
13	711130	CALIPER, FRONT BRAKE ..... .TERMASUK: Pengeluaran minyak rem	0,4
14	7111G0	BRACKET, FRONT CALIPER .....	0,2

No. Ref.	No. Part	Deskripsi	JUMLAH		No. Seri	Kode Parts Catalog
			REVO 110 PGM-FI (AFS110)			
			FIT&SPOKE (MS)	CW (MCS)		
			E	E		
1	06451-961-405	SEAL SET, PISTON .....	1	1		
2	06455-KWB-601	PAD SET, FR. ....	1	1		
3	43352-568-004	SCREW, BLEEDER(NI) .....	1	1		
4	43353-461-772	CAP, BLEEDER .....	1	1		
5	45111-MAJ-G42	RING, STOPPER .....	1	1		
6	45131-GZ0-007	BOLT, PIN .....	1	1		
7	45132-166-017	BOOT, PIN BUSH(NI) .....	1	1		
8	45133-MA3-007	BOOT B .....	1	1		
9	45208-KWB-601	SPRING, PAD .....	1	1		
10	45215-KPH-951	PIN, HANGER .....	1	1		
11	45216-166-007	WASHER, WAVE .....	1	1		
12	45218-KWB-601	PISTON .....	1	1		
13	45250-KWB-921	CALIPER SUB ASSY., R. FR.(NI) .....	1	1		
14	45290-KWB-601	BRACKET SUB ASSY., FR. ....	1	1		
15	90131-KPH-881	BOLT, TORX, 8X25 .....	2	2		

# F-14-20

# FRONT WHEEL(TIPE SPOKE&FIT)



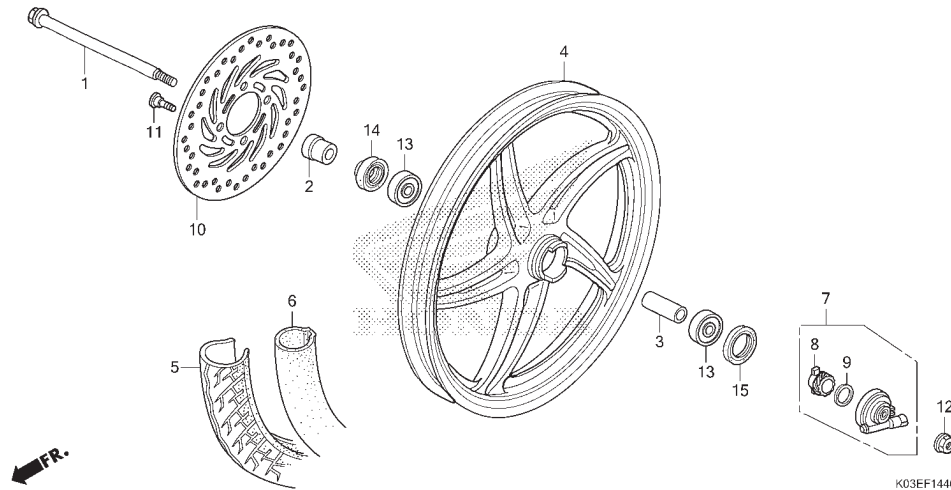
No. Ref.	L.O.N.	(Nomor ref. relatif) Deskripsi	F.R.T.
2		(17,18)	
5	710151	AXLE, FRONT WHEEL .....	0,2
		(19,20)	
7	710103	HUB, FRONT WHEEL .....	2,3
8	710109	RIM, WHEEL :DEPAN .....	2,2
		(1)	
9	710139	FRONT TIRE(SATU) .....	0,7
		(1)	
	710140	TUBE, FRONT TIRE(SATU) .....	0,7
10	710145	GEARBOX ASSY., SPEEDOMETER .....	0,2
13	711120	DISC, FRONT BRAKE .....	0,3
16	710115	BEARING, FRONT WHEEL(SATU) .....	0,4
	710115G	.Ganti 1 bearing tambahkan .....	0,1

3

No. Ref.	No. Part	Deskripsi	JUMLAH REVO 110 PGM-FI (AFS110) FIT&SPOKE (MS) CW (MCS) E E	No. Seri	Kode Parts Catalog
2	44301-KWW-640	AXLE, FR. WHEEL .....	1	-	
3	44311-KPH-900	COLLAR, FR. WHEEL SIDE .....	1	-	
4	44620-KPH-951	COLLAR, FR. AXLE DISTANCE .....	1	-	
5	44601-KWB-600	HUB SUB ASSY., FR. *NH255M*.....SHIMMER SILVER METALLIC	1	-	
7	42701-030-008	RIM, FR. WHEEL .....	1	-	
8	44711-KWB-922	TIRE, FR.(IR)(70/90-17 M/C 38P) .....	1	-	
	44711-KWW-010	TIRE, FR.(SR)(70/90-17 M/C 38P) .....	1	-	
9	2251725017NR00	TUBE, TIRE(SR)(70/90-17 M/C) .....	1	-	
10	44800-KWW-650	BOX ASSY., SPEEDOMETER GEAR .....	1	-	
11	44806-KWB-600	GEAR, SPEEDOMETER(19T) .....	1	-	
12	45001-KWW-640	WASHER, SPEEDOMETER GEAR .....	1	-	
13	45251-KWB-602	DISK, FR. BRAKE(SS) .....	1	-	
	45251-KWB-921	DISK, FR. BRAKE(YT) .....	1	-	
14	90105-KGH-901	BOLT, BRAKE DISK, 8X24 .....	4	-	
15	90306-KGH-902	NUT, U, 12MM(FJ) .....	1	-	
16	91052-K03-N41	BEARING, RADIAL BALL(6201U L)(SK) .....	2	-	
	91052-K24-901	BEARING, RADIAL BALL(6201U L)(NK) .....	2	-	
	91052-K24-903	BEARING, RADIAL BALL(6201U L)(FK) .....	2	-	
17	91251-KPH-901	DUST SEAL, 21X37X7(AR) .....	1	-	
18	91251-KWB-601	DUST SEAL, 42X54X7(AR) .....	1	-	
21	1111-183	SPOKE SET .....	1	-	

# F-14-40

# FRONT WHEEL(TIPE CW)

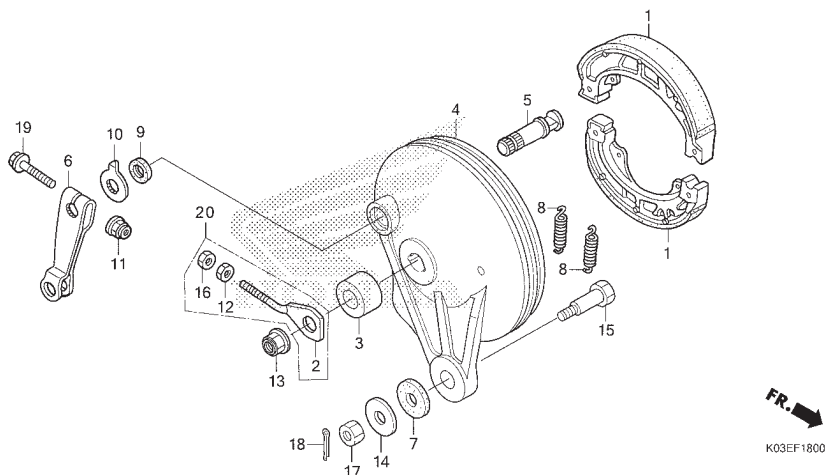


No. Ref.	L.O.N.	(Nomor ref. relatif) Deskripsi	F.R.T.
1	710151	(14,15) AXLE, FRONT WHEEL .....	0,2
4	7101D4	FRONT WHEEL .....	0,8
		CATATAN : Termasuk No. Ref. 15,13,3,14	
5	710139	FRONT TIRE(SATU) .....	0,7
6	710140	TUBE, FRONT TIRE(SATU) .....	0,7
7	710145	GEARBOX ASSY., SPEEDOMETER .....	0,2
10	711120	DISC, FRONT BRAKE .....	0,3
13	710115	BEARING, FRONT WHEEL(SATU) .....	0,4
	710115G	.Ganti 1 bearing tambahkan .....	0,1

No. Ref.	No. Part	Deskripsi	JUMLAH REVO 110 PGM-FI (AFS110) FIT&SPOKE (MS) CW (MCS) E E	No. Seri	Kode Parts Catalog
1	44301-KWW-640	AXLE, FR. WHEEL .....	-	1	
2	44311-KPH-900	COLLAR, FR. WHEEL SIDE .....	-	1	
3	44620-KPH-951	COLLAR, FR. AXLE DISTANCE .....	-	1	
4	44601-KWW-A1Z	WHEEL FR. *NH303M*.....MAT AXIS GRAY METALLIC	-	1	
5	44711-KWB-922	TIRE, FR.(IR)(70/90-17 M/C 38P) .....	-	1	
	44711-KWW-010	TIRE, FR.(SR)(70/90-17 M/C 38P) .....	-	1	
6	2251725017NR00	TUBE, TIRE(SR)(70/90-17 M/C) .....	-	1	
7	44800-KWW-650	BOX ASSY., SPEEDOMETER GEAR .....	-	1	
8	44806-KWB-600	GEAR, SPEEDOMETER(19T) .....	-	1	
9	45001-KWW-640	WASHER, SPEEDOMETER GEAR .....	-	1	
10	45251-KWB-602	DISK, FR. BRAKE(SS) .....	-	1	
	45251-KWB-921	DISK, FR. BRAKE(YT) .....	-	1	
11	90105-KGH-901	BOLT, BRAKE DISK, 8X24 .....	-	4	
12	90306-KGH-902	NUT, U, 12MM(FJ) .....	-	1	
13	91051-K03-H32	BEARING, RADIAL BALL, 6201UU(NK) .....	-	2	
	91051-K03-N41	BEARING, RADIAL BALL,(6201UU L)(SK) .....	-	2	
14	91251-KPH-901	DUST SEAL, 21X37X7(AR) .....	-	1	
15	91251-KWB-601	DUST SEAL, 42X54X7(AR) .....	-	1	

## F-18

## REAR BRAKE PANEL

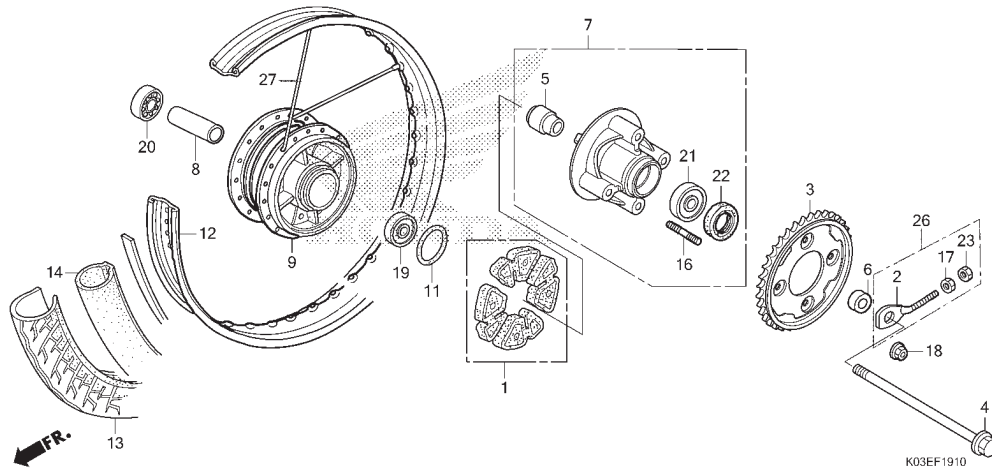


No. Ref.	L.O.N.	(Nomor ref. relatif) Deskripsi	F.R.T.
1	711140	SHOE(PAD) SET, BRAKE :REAR ..... CATATAN : Termasuk No. Ref. 8 (5)	0,4
4	7111A9	PANEL, REAR BRAKE .....	0,5
6	7111C4	ARM, BRAKE :REAR .....	0,1

No. Ref.	No. Part	Deskripsi	JUMLAH REVO 110 PGM-FI (AFS110) FIT&SPOKE (MS) CW (MCS) E E		No. Seri	Kode Parts Catalog
1	43125-KPH-903	SHOE SET, BRAKE(NI) .....	1	1		
2	40543-KWB-600	ADJUSTER, R. CHAIN .....	1	1		
3	42313-GBG-B20	COLLAR, RR. BRAKE PANEL SIDE .....	1	1		
4	43100-KWW-640ZE	PANEL COMP., RR. BRAKE *NH255M* ..... SHIMMER SILVER METALLIC	1	-		
	43100-KWW-640ZD	*NH303M* ..... MAT AXIS GRAY METALLIC	-	1		
5	43141-KTM-850	CAM, RR. BRAKE .....	1	1		
6	43410-KWB-600	ARM, RR. BRAKE .....	1	1		
7	43434-ME1-670	RUBBER, STOPPER ARM .....	1	1		
8	45133-028-000	SPRING, BRAKE SHOE .....	2	2		
9	45134-250-001	DUST SEAL, BRAKE CAM .....	1	1		
10	45145-KFM-900	INDICATOR, FR. BRAKE(RR.) .....	1	1		
11	90301-KGH-901	NUT, U, 6MM(FJ) .....	1	1		
12	90302-KBP-900	NUT, SPECIAL, 6MM .....	1	1		
13	90306-KGH-902	NUT, U, 12MM(FJ) .....	1	1		
14	90505-425-000	WASHER, 8MM .....	1	1		
15	92811-10001	BOLT A, BRAKE STOPPER .....	1	1		
16	94001-06000-0S	NUT, HEX., 6MM .....	1	1		
17	94001-08000-0S	NUT, HEX., 8MM .....	1	1		
18	94201-20150	PIN, SPLIT, 2.0X15 .....	1	1		
19	95701-06035-00	BOLT, FLANGE, 6X35 .....	1	1		
20	4054A-KWB-920	ADJUSTER R, CHAIN ASSY. ....	1	1		

# F-19-10

# REAR WHEEL(TIPE SPOKE)

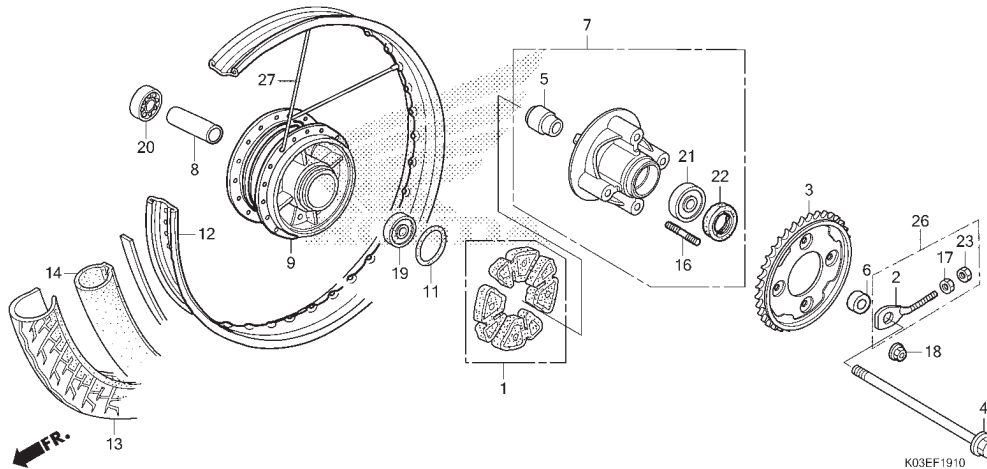


No. Ref.	L.O.N.	(Nomor ref. relatif) Deskripsi	F.R.T.
1		(11)	
710157		DAMPER, REAR WHEEL .....	0,3
3	7101A0	SPROCKET, FINAL DRIVEN .....	0,4
4		(22)	
710160		AXLE, REAR WHEEL .....	0,3
7101A5		FLANGE ASSY., FINAL DRIVEN .....	0,4
9		(24,25)	
710121		HUB, REAR WHEEL .....	2,4
12	710127	RIM, WHEEL :REAR .....	2,3
13		(15)	
710142		REAR TIRE(SATU) .....	0,8
14		(15)	
7101A7		TUBE, REAR TIRE(SATU) .....	0,8
19		(20)	
710133		BEARING, REAR WHEEL(SATU) .....	0,5
710133G		.Ganti 1 bearing tambahkan .....	0,1
21	7101D1	BEARING, FINAL DRIVEN FLANGE .....	0,5

No. Ref.	No. Part	Deskripsi	JUMLAH REVO 110 PGM-FI (AFS110) FIT&SPOKE (MS) CW (MCS) E E	No. Seri	Kode Parts Catalog
1	41241-KWB-601	DAMPER SET, WHEEL .....	1	-	
2	40543-KWB-600	ADJUSTER, R. CHAIN (L. SIDE) .....	1	-	
3	41200-KWW-A40	SPROCKET COMP., FINAL DRIVEN .....	1	-	
4	42301-KWW-640	AXLE, RR. WHEEL .....	1	-	
5	42303-KWW-B60	SLEEVE, RR. WHEEL .....	1	-	
6	42304-KFM-900	COLLAR, RR. WHEEL SIDE .....	1	-	
7	42615-K03-N30	FLANGE SUB ASSY., FINAL DRIVEN .....	1	-	
8	42620-KFL-851	COLLAR, RR. AXLE DISTANCE .....	1	-	
9	42601-KPH-900	HUB RR. *NH255M*..... SHIMMER SILVER METALLIC	1	-	
11	42653-001-004	O-RING, 40.5X3(N0) .....	1	-	
12	42701-383-703	RIM, RR. WHEEL(1.60X17) .....	1	-	
13	42711-K03-N41	TIRE, RR.(IR) .....	1	-	
	42711-K03-N42	TIRE, RR.(SR) .....	1	-	
14	2751700000NR00	TUBE, TIRE(SR)(80/90-17 M/C) .....	1	-	
16	90128-KWB-600	BOLT, STUD, 8X18 .....	4	-	
17	90302-KBP-900	NUT, SPECIAL, 6MM .....	1	-	
18	90309-KPH-971	NUT, U, 8MM(FJ) .....	4	-	
19	91052-K03-N41	BEARING, RADIAL BALL(6201U L)(SK) .....	1	-	
	91052-K24-901	BEARING, RADIAL BALL(6201U L)(NK) .....	1	-	
	91052-K24-903	BEARING, RADIAL BALL(6201U L)(FK) .....	1	-	
20	91053-K03-H02	BEARING, RADIAL BALL(6301U L)(FA) .....	1	-	
	91053-K03-N41	BEARING, RADIAL BALL(6301U L)(SA) .....	1	-	
21	91054-K03-H01	BEARING, RADIAL BALL(6203U L)(NT) .....	1	-	
	91054-K03-H02	BEARING, RADIAL BALL(6203U L)(NK) .....	1	-	

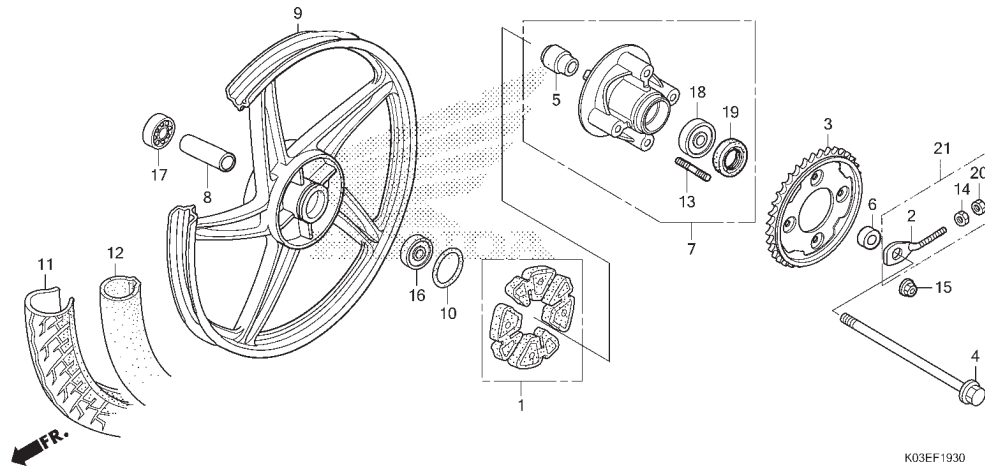
# F-19-10

# REAR WHEEL(TIPE SPOKE&FIT)



No. Ref.	No. Part	Deskripsi	JUMLAH		No. Seri	Kode Parts Catalog
			REVO 110 PGM-FI (AFS110)			
			FIT&SPOKE (MS)	CW (MCS)		
			E	E		
21)	91054-K03-H03	BEARING, RADIAL BALL(6203U L)(FA) .....	1	-		
	91054-K03-H04	BEARING, RADIAL BALL(6203U L)(FK) .....	1	-		
	91054-K03-N41	BEARING, RADIAL BALL(6203U L)(SK) .....	1	-		
22	91251-KGH-902	DUST SEAL, 27X40X4.5(AR) .....	1	-		
23	94001-06000-0S	NUT, HEX., 6MM .....	1	-		
26	4054A-KWB-920	ADJUSTER R, CHAIN ASSY. ....	1	-		
27	1110-159NS	SPOKE SET .....	1	-		

## REAR WHEEL(TIPE CW)

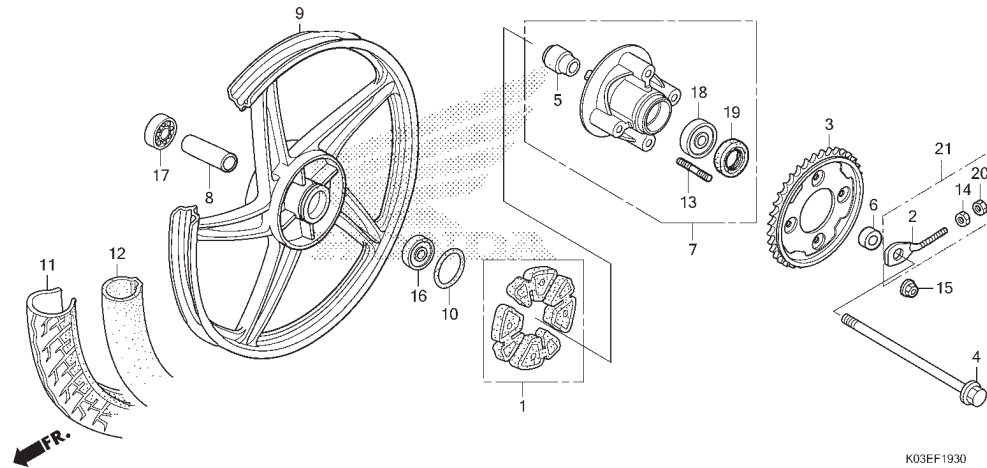


No. Ref.	L.O.N.	(Nomor ref. relatif) Deskripsi	F.R.T.
1		(10)	
	710157	DAMPER, REAR WHEEL .....	0,3
3	7101A0	SPROCKET, FINAL DRIVEN .....	0,4
4		(19)	
	710160	AXLE, REAR WHEEL .....	0,3
7	7101A5	FLANGE ASSY., FINAL DRIVEN .....	0,4
9	710118	REAR WHEEL .....	0,8
		CATATAN : Termasuk No. Ref. 8,10,16,17	
11	710142	REAR TIRE(ONE) .....	0,8
12	7101A7	TUBE, REAR TIRE(SATU) .....	0,8
16		(17)	
	710133	BEARING, REAR WHEEL(SATU) .....	0,5
	710133G	.Ganti 1 bearing tambahkan .....	0,1
18	7101D1	BEARING, FINAL DRIVEN FLANGE .....	0,5

No. Ref.	No. Part	Deskripsi	JUMLAH REVO 110 PGM-FI (AFS110) FIT&SPOKE (MS) CW (MCS) E E	No. Seri	Kode Parts Catalog
1	41241-KWB-601	DAMPER SET, WHEEL .....	-	1	
2	40543-KWB-600	ADJUSTER, R. CHAIN(L. SIDE) .....	-	1	
3	41200-KWW-A40	SPROCKET COMP., FINAL DRIVEN .....	-	1	
4	42301-KWW-640	AXLE, RR. WHEEL .....	-	1	
5	42303-KWW-B60	SLEEVE, RR. WHEEL .....	-	1	
6	42304-KFM-900	COLLAR, RR. WHEEL SIDE .....	-	1	
7	42615-K03-N30	FLANGE SUB ASSY., FINAL DRIVEN .....	-	1	
8	42620-KFL-851	COLLAR, RR. AXLE DISTANCE .....	-	1	
9	42601-KTM-872ZA	WHEEL RR. *NH303M* .....MAT AXIS GRAY METALLIC	-	1	
10	42653-001-004	O-RING, 40.5X3(ND) .....	-	1	
11	42711-K03-N41	TIRE, RR.(IR) .....	-	1	
	42711-K03-N42	TIRE, RR.(SR) .....	-	1	
12	2751700000NR00	TUBE, TIRE(SR)(80/90-17 M/C) .....	-	1	
13	90128-KWB-600	BOLT, STUD, 8X18 .....	-	4	
14	90302-KBP-900	NUT, SPECIAL, 6MM .....	-	1	
15	90309-KPH-971	NUT, U, 8MM(FJ) .....	-	4	
16	91052-K03-N41	BEARING, RADIAL BALL(6201U L)(SK) .....	-	1	
	91052-K24-901	BEARING, RADIAL BALL(6201U L)(NK) .....	-	1	
	91052-K24-903	BEARING, RADIAL BALL(6201U L)(FK) .....	-	1	
17	91053-K03-H02	BEARING, RADIAL BALL(6301U L)(FA) .....	-	1	
	91053-K03-N41	BEARING, RADIAL BALL(6301U L)(SK) .....	-	1	
18	91054-K03-H01	BEARING, RADIAL BALL(6203U L)(NT) .....	-	1	
	91054-K03-H02	BEARING, RADIAL BALL(6203U L)(NK) .....	-	1	
	91054-K03-H03	BEARING, RADIAL BALL(6203U L)(FA) .....	-	1	

# F-19-30

# REAR WHEEL(TIPE CW)



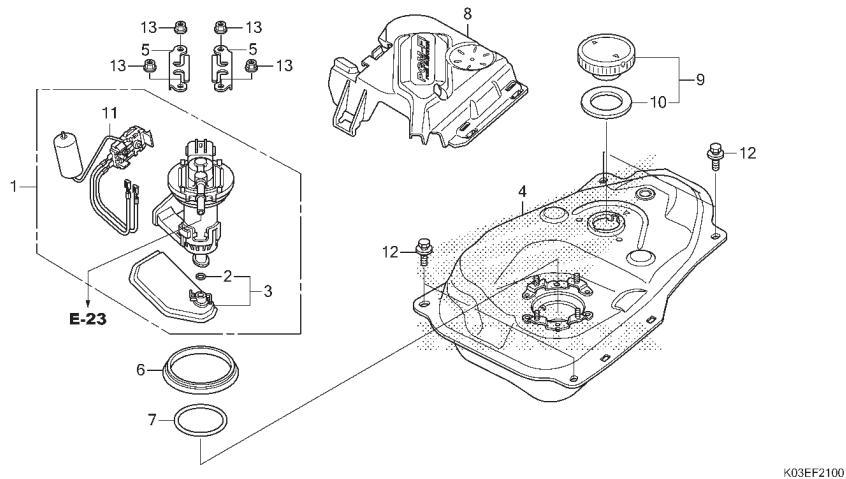
3

No. Ref.	No. Part	Deskripsi	JUMLAH		No. Seri	Kode Parts Catalog
			REVO 110 PGM-FI (AFS110)			
			FIT&SPOKE (MS)	CW (MCS)		
			E	E		
18)	91054-K03-H04	BEARING, RADIAL BALL(6203U L)(FK) .....	-	1		
	91054-K03-N41	BEARING, RADIAL BALL(6203U L)(SK) .....	-	1		
19	91251-KGH-902	DUST SEAL, 27X40X4.5(AR) .....	-	1		
20	94001-06000-0S	NUT, HEX., 6MM .....	-	1		
21	4054A-KWB-920	ADJUSTER R, CHAIN KIT ASSY. ....	-	1		



# F-21

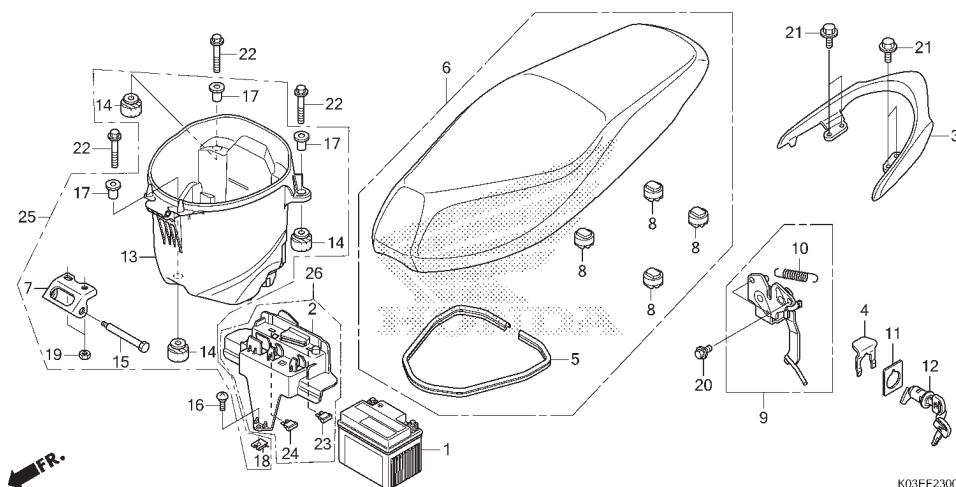
# FUEL TANK



No. Ref.	L.O.N.	(Nomor ref. relatif) Deskripsi	F.R.T.
1	310120	(6,7) PUMP ASSY., FUEL .....	0,6
3	3101C7	(2) FILTER, FUEL .....	0,7
4	310100	TANK, FUEL .....	0,6
8	413121	COVER, FUEL TANK TOP .....	0,4
11	617105	FUEL TANK SENDING UNIT .....	0,7

No. Ref.	No. Part	Deskripsi	JUMLAH		No. Seri	Kode Parts Catalog
			REVO 110 PGM-FI (AFS110)			
			FIT&SPOKE (MS)	CW (MCS)		
			E	E		
1	16700-K03-H01	PUMP ASSY., FUEL .....	1	1		
2	16706-GGL-J01	O-RING, 6.8X1.9 .....	1	1		
3	16707-KWN-711	FILTER SET .....	1	1		
4	17510-K03-N30	TANK COMP., FUEL .....	1	1		
5	17517-GGL-J00	RETAINER, FUEL PUMP .....	2	2		
6	17518-GGL-J00	DUST SEAL .....	1	1		
7	17572-GGL-J00	O-RING, FUEL PUMP .....	1	1		
8	17575-K03-N30	COVER, FUEL PUMP .....	1	1		
9	17620-KGH-600	CAP, FUEL FILLER .....	1	1		
10	17631-KEV-900	PACKING, FUEL FILLER CAP .....	1	1		
11	37800-K03-H01	FUEL UNIT(NS) .....	1	1		
12	93404-06012-08	BOLT-WASHER, 6X12 .....	4	4		
13	94050-0600	NUT, FLANGE, 6MM .....	4	4		

## SEAT/BATTERY

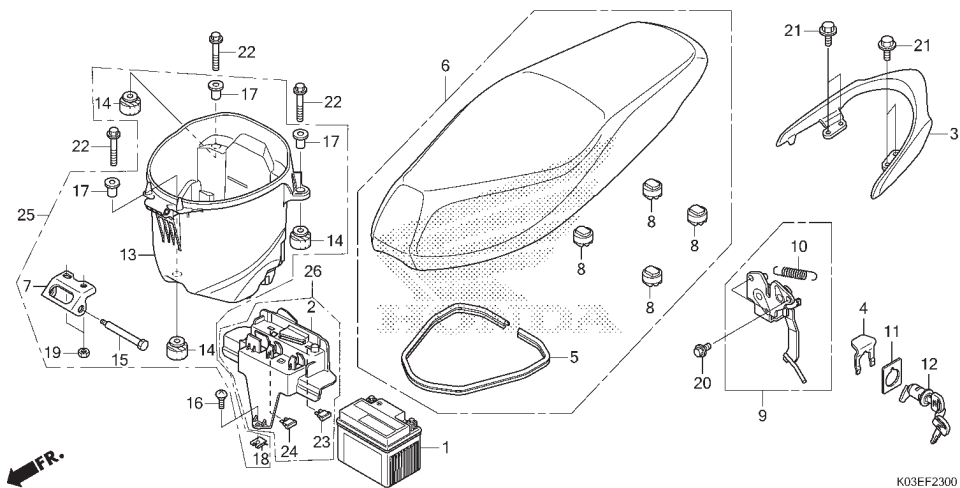


No. Ref.	L.O.N.	(Nomor ref. relatif) Deskripsi	F.R.T.
1	610100	BATTERY .....	0,2
3	4131F6	RAIL, GRAB :REAR .....	0,1
6	4131E4	SEAT :KEDUA-DUANYA .....	0,1
7	4131P0	HINGE, SEAT .....	0,1
9	4131E8	CATCH, SEAT :REAR SIDE .....	0,6
12	4131F2	KEY, SEAT LOCK .....	0,6
13	412102	BOX, LUGGAGE .....	0,6

No. Ref.	No. Part	Deskripsi	JUMLAH		No. Seri	Kode Parts Catalog
			REVO 110 PGM-FI (AFS110)			
			FIT&SPOKE (MS)	CW (MCS)		
			E	E		
1	31500-KWW-A01	BATTERY (GTZ4V) (GS) .....	1	1		
	31500-KWW-A02	BATTERY (YTZ4V) (YU) .....	1	1		
2	50381-K03-N30	COVER COMP., BATTERY .....	1	1		
3	50400-K03-N30	RAIL, RR. GRAB .....	1	1		
4	75581-GN8-920	SPRING, LOCK KEY SETTING .....	1	1		
5	77115-KWW-640	RUBBER, SEAL .....	1	1		
6	77200-K03-N30	SEAT ASSY., DOUBLE .....	1	1		
7	77201-KWB-600	HINGE, SEAT .....	1	1		
8	77214-KPH-900	RUBBER B, SEAT SETTING .....	4	4		
9	77230-K07-900	CATCH COMP., SEAT .....	1	1		
10	77234-GN2-000	SPRING, SEAT LOCK .....	1	1		
11	77236-GW0-000	WASHER, SEAT LOCK .....	1	1		
12	77240-KTM-851	LOCK ASSY., SEAT .....	1	1		
13	81250-KWW-640	BOX, LUGGAGE .....	1	1		
14	81253-KPH-900	RUBBER, LUGGAGE BOX MOUNTING .....	3	3		
15	90105-KPH-901	BOLT, SEAT HINGE .....	1	1		
16	90115-KW7-900	SCREW, VISOR SPECIAL SETTING .....	1	1		
17	90502-KPH-900	COLLAR, 6.2X20 .....	3	3		
18	90677-KAN-T00	NUT, CLIP, 5MM .....	1	1		
19	94001-06070-0S	NUT, HEX., 6MM .....	2	2		
20	95701-06012-00	BOLT, FLANGE, 6X12 .....	2	2		
21	95701-08014-00	BOLT, FLANGE, 8X14 .....	4	4		
22	96001-06030-00	BOLT, FLANGE, 6X30 .....	3	3		
23	98200-41001	FUSE, MINI (10A) .....	1	1		
24	98200-41501	FUSE, MINI (15A) .....	1	1		

# F-23

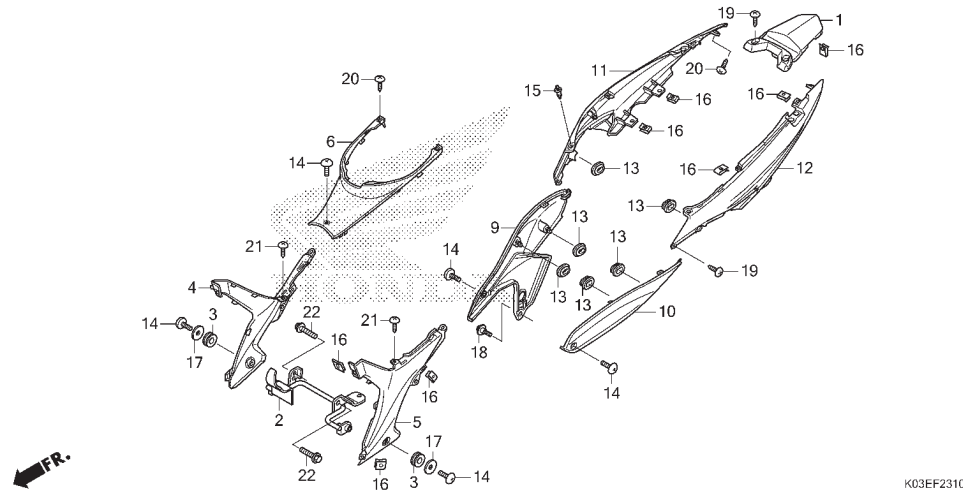
# SEAT/BATTERY



No. Ref.	No. Part	Deskripsi	JUMLAH		No. Seri	Kode Parts Catalog
			REVO 110 PGM-FI (AFS110)	FIT&SPOKE (MS) CW (MCS)		
			E	E		
25	8125A-KWW-A80	BOX ASSY., LUGGAGE .....	1	1		
26	5038A-K03-N30	COVER BATTERY ASSY. ....	1	1		

# F-23-10

# BODY COVER



K03EF2310

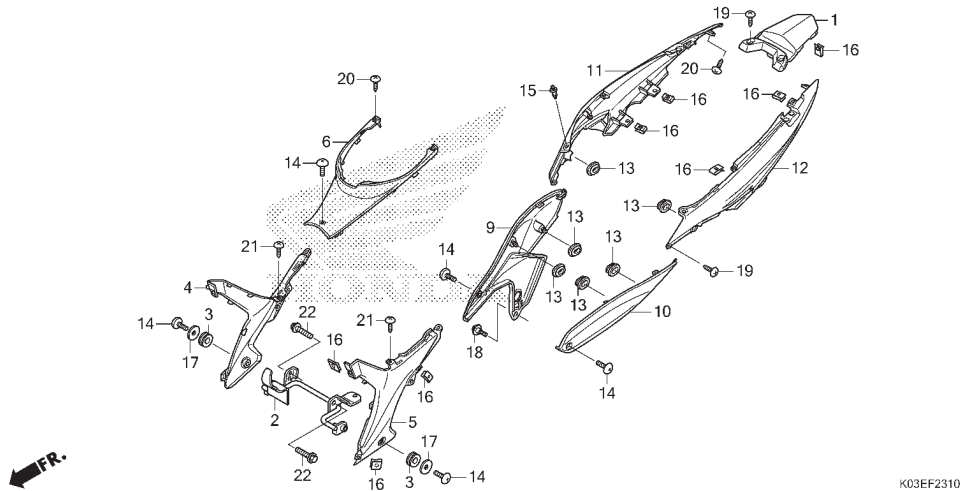
No. Ref.	L.O.N.	(Nomor ref. relatif) Deskripsi	F.R.T.
1	4131J2	COVER, BODY :REAR .....	0,4
4		(7)	
	4111H9	COVER, SIDE :RIGHT .....	0,4
5		(8)	
	4111H8	COVER, SIDE :LEFT .....	0,4
	4111J0	COVER, SIDE :KEDUA-DUANYA .....	0,5
6	4131R6	COVER, BODY :CENTER .....	0,1
9	4131J4	COVER, BODY SIDE :RIGHT .....	0,1
10	4131J3	COVER, BODY SIDE :LEFT .....	0,1
	4131L6	COVER, BODY SIDE :KEDUA-DUANYA .....	0,1
11	4131J0	COVER, BODY :RIGHT .....	0,4
12	4131H9	COVER, BODY :LEFT .....	0,4
	4131J1	COVER, BODY :KEDUA-DUANYA .....	0,4

3

No. Ref.	No. Part	Deskripsi	JUMLAH REVO 110 PGM-FI (AFS110) FIT&SPOKE (MS) CW (MCS) E E		No. Seri	Kode Parts Catalog
1	33708-K03-N30ZC	COVER, TAIL				
		*NH1* .....	BLACK	1	1	----- SPOKE,CW
	33708-K03-N50ZA	*NH1* .....	BLACK	1	-	----- FIT
2	64311-K03-N30	STAY, LOWER COVER .....		1	1	
3	64312-KWW-640	GROMMET, MAIN PIPE COVER .....		2	2	
4	64325-K03-N50ZA	COVER, R. CENTER SIDE				
		*NH1* .....	BLACK	1	-	----- FIT
	64325-K03-N30ZC	*NH177M* .....	VOSTOK SILVER METALLIC	1	1	----- SPOKE,CW
5	64330-K03-N50ZA	COVER, L. CENTER SIDE				
		*NH1* .....	BLACK	1	-	----- FIT
	64340-K03-N30ZC	*NH177M* .....	VOSTOK SILVER METALLIC	1	1	----- SPOKE,CW
6	64340-K03-N30ZA	COVER, CENTER				
		*NH1* .....	BLACK	1	1	
9	64560-K03-N30ZA	COVER, R. BODY LOWER				
		*NH1* .....	BLACK	1	1	
10	64565-K03-N30ZA	COVER, L. BODY LOWER				
		*NH1* .....	BLACK	1	1	
11	64410-K03-N30ZC	COVER, R. BODY(WL)				
		*NH1* .....	BLACK	1	1	----- SPOKE,CW,FIT
12	64420-K03-N30ZC	COVER, L. BODY(WL)				
		*NH1* .....	BLACK	1	1	----- SPOKE,CW,FIT
13	83551-GE2-000	GROMMET, AIR CLEANER CASE .....		6	6	
14	90107-KGH-600	SCREW, 6X12 .....		5	5	
15	90116-SP0-003	CLIP, BUMPER SEAL .....		2	2	
16	90302-KWW-A00	NUT, SPRING, 4MM .....		16	16	
17	90501-KST-920	WASHER, SEAT MOUNTING, 6MM .....		2	2	

# F-23-10

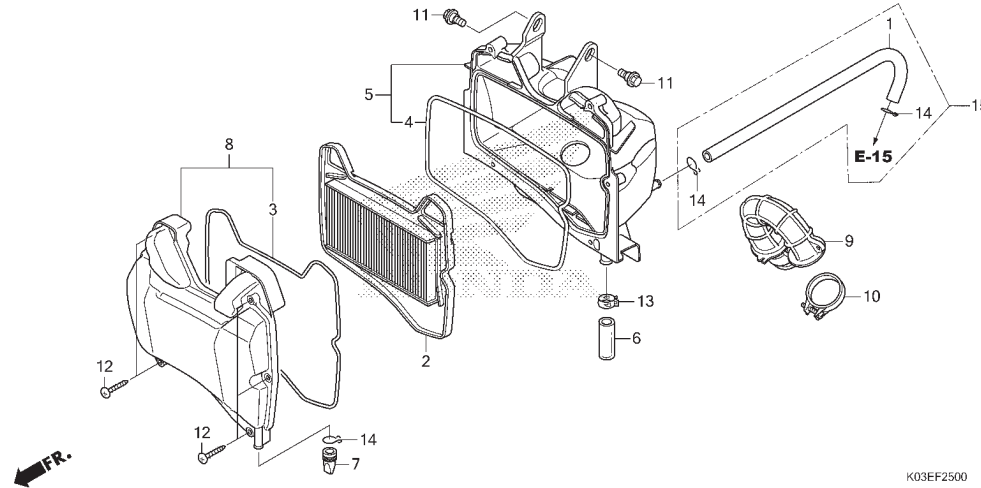
# BODY COVER



No. Ref.	No. Part	Deskripsi	JUMLAH		No. Seri	Kode Parts Catalog
			REVO 110 PGM-FI (AFS110)			
			FIT&SPOKE (MS)	CW (MCS)		
			E	E		
18	91509-GE2-760	SCREW, PAN, 5X11.5 .....	1	1		
19	93903-24310	SCREW, TAPPING, 4X12 .....	4	4		
20	93903-24380	SCREW, TAPPING, 4X12 .....	4	4		
21	93903-34310	SCREW, TAPPING, 4X12 .....	2	2		
22	96001-06020-00	BOLT, FLANGE, 6X20 .....	2	2		

# F-25

# AIR CLEANER



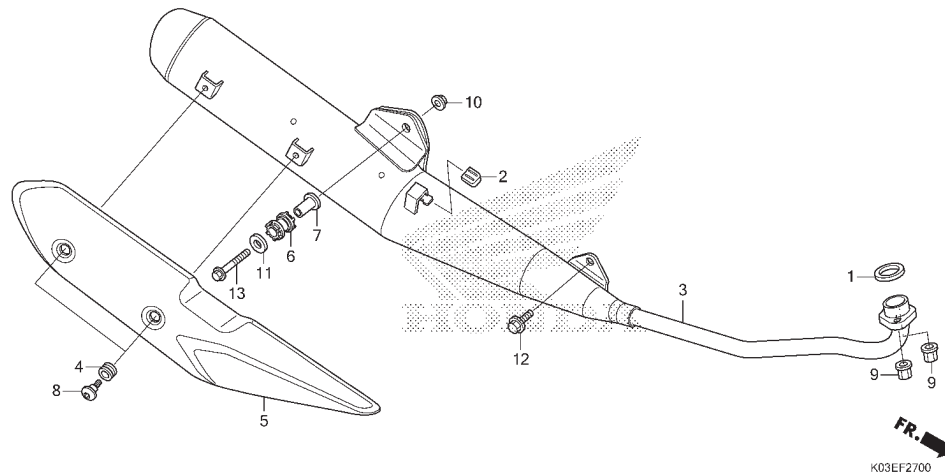
No. Ref.	L.O.N.	(Nomor ref. relatif) Deskripsi	F.R.T.
2		(3,4)	
312105		ELEMENT, AIR CLEANER .....	0,2
3121A5		CASE, AIR CLEANER .....	0,8
312102		COVER, AIR CLEANER CASE .....	0,2
3121B6		TUBE, AIR CLEANER CONNECTING .....	0,8

3

No. Ref.	No. Part	Deskripsi	JUMLAH REVO 110 PGM-FI (AFS110) FIT&SPOKE (MS) CW (MCS) E E		No. Seri	Kode Parts Catalog
1	15761-KWW-740	HOSE, BREATHER .....	1	1		
2	17210-K03-N30	ELEMENT COMP., AIR CLEANER .....	1	1		
3	17213-KWB-600	SEAL, AIR CLEANER COVER .....	1	1		
4	17214-KWB-600	SEAL, AIR CLEANER CASE .....	1	1		
5	17225-K03-N30	CASE SUB ASSY., AIR CLEANER .....	1	1		
6	17227-KYY-900	TUBE, VINYL, 11X15X40 .....	1	1		
7	17234-KCW-871	TUBE, AIR CLEANER DRAIN .....	1	1		
8	17235-K03-N30	COVER SUB ASSY., AIR CLEANER .....	1	1		
9	17253-K03-N30	TUBE, AIR CLEANER CONNECTING .....	1	1		
10	17256-KWW-640	BAND, CONNECTING TUBE(42) .....	1	1		
11	90116-KVB-900	BOLT, FLANGE, 6MM .....	2	2		
12	93903-25510	SCREW, TAPPING, 5X25 .....	5	5		
13	95002-41300-08	CLAMP, TUBE(D13) .....	1	1		
14	95002-80001	CLIP, TUBE(C12) .....	3	3		
15	1576A-K03-N30	HOSE ASSY., BREATHER .....	1	1		

# F-27

# EXHAUST MUFFLER

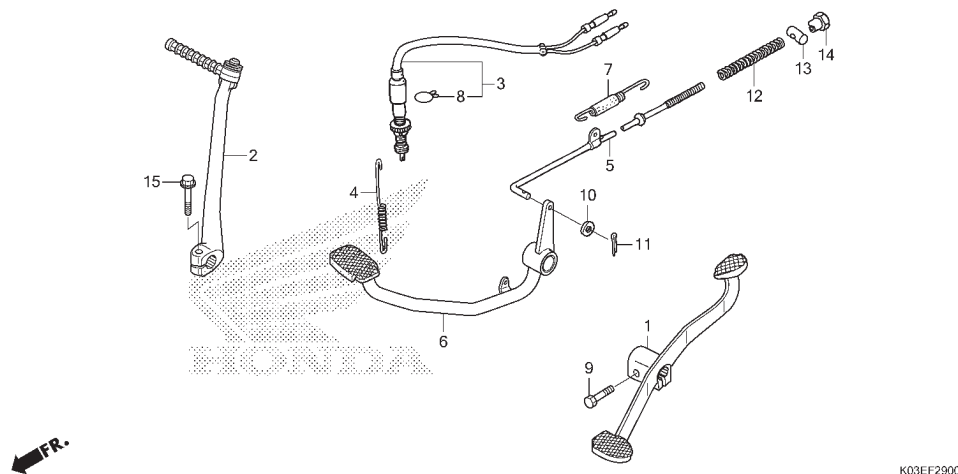


No. Ref.	L.O.N.	(Nomor ref. relatif)	Deskripsi	F.R.T.
1	3131B4		GASKET, EXHAUST PIPE .....	0,2
3	313120		MUFFLER .....	0,2
5	4111X4		COVER, MUFFLER .....	0,1

No. Ref.	No. Part	Deskripsi	JUMLAH		No. Seri	Kode Parts Catalog
			REVO 110 PGM-FI (AFS110)			
			FIT&SPOKE (MS)	CW (MCS)		
			E	E		
1	18291-GE2-920	GASKET, EX. PIPE .....	1	1		
2	18293-MCA-A20	RUBBER, PROTECTOR PACKING .....	1	1		
3	18300-K03-N30	MUFFLER COMP., EX. ....	1	1		
4	18345-MBT-610	RUBBER, PROTECTOR MOUNTING .....	2	2		
5	18355-K03-N30	COVER, MUFFLER .....	1	1		
6	18421-KBA-901	RUBBER, MUFFLER MOUNTING .....	1	1		
7	18422-KWW-A40	COLLAR, MUFFLER MOUNTING .....	1	1		
8	90113-KTA-920	SCREW, PAN, 6X12 .....	2	2		
	90113-KYJ-710	.....	2	2		
9	90301-KWB-600	NUT, FLANGE, 8MM .....	2	2		
10	94050-08000	NUT, FLANGE, 8MM .....	1	1		
11	94103-08000	WASHER, PLAIN, 8MM .....	1	1		
12	95701-08016-00	BOLT, FLANGE, 8X16 .....	1	1		
13	95701-08045-00	BOLT, FLANGE, 8X45 .....	1	1		

# F-29

# PEDAL/KICK STARTER ARM



K03EF2900

No. Ref.	L.O.N.	(Nomor ref. relatif) Deskripsi	F.R.T.
1	4101A1	PEDAL, GEAR CHANGE .....	0,1
2	112107	ARM, KICK STARTER .....	0,1
3	6151B5	SWITCH, REAR STOP :SISI PEDAL .....	0,2
5	811135	ROD, REAR BRAKE .....	0,5
6	810160	PEDAL, REAR BRAKE .....	0,5

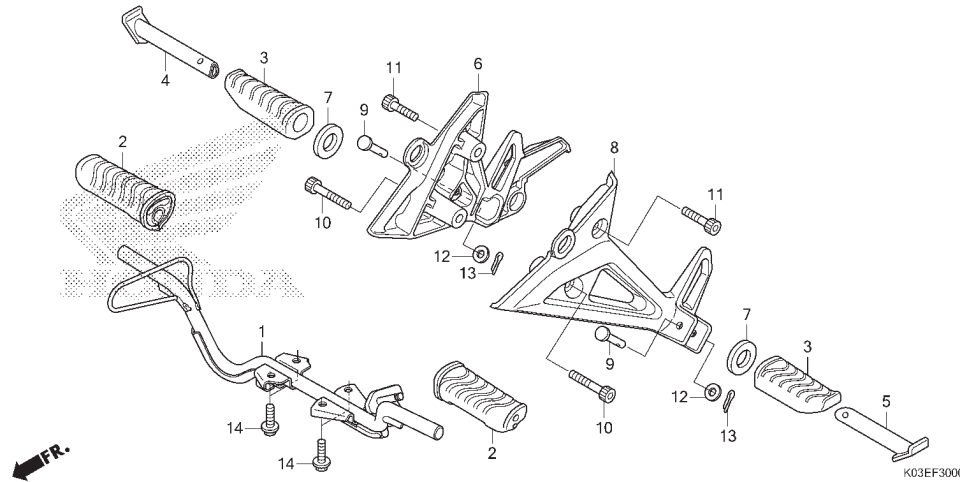
3

No. Ref.	No. Part	Deskripsi	JUMLAH REVO 110 PGM-FI (AFS110) FIT&SPOKE (MS) CW (MCS) E E		No. Seri	Kode Parts Catalog
1	24701-K03-N30	PEDAL, GEAR CHANGE .....	1	1		
2	28300-K03-N40	ARM ASSY., KICK STARTER .....	1	-		
	28300-K03-N30	.....	-	1		
3	35350-KWB-601	SWITCH ASSY., RR. STOP .....	1	1		
4	35357-KCC-900	SPRING, STOP SWITCH .....	1	1		
5	43451-KWW-640	ROD COMP., RR. BRAKE .....	1	1		
6	46500-K03-N30	PEDAL COMP., BRAKE .....	1	1		
7	46513-KZV-Y00	SPRING ASSY., RR. BRAKE RETURN .....	1	1		
8	90601-KAF-003	CLIP, SWITCH COVER .....	1	1		
9	92101-06020-1A	BOLT, HEX., 6X20 .....	1	1		
10	94101-05000	WASHER, PLAIN, 5MM .....	1	1		
11	94201-20150	PIN, SPLIT, 2.0X15 .....	1	1		
12	95014-73100	SPRING A, BRAKE ROD .....	1	1		
13	95015-32001	JOINT B, BRAKE ARM .....	1	1		
14	95015-42000	NUT B, BRAKE ROD ADJUSTING .....	1	1		
15	95701-06025-00	BOLT, FLANGE, 6X25 .....	1	1		



# F-30

# STEP

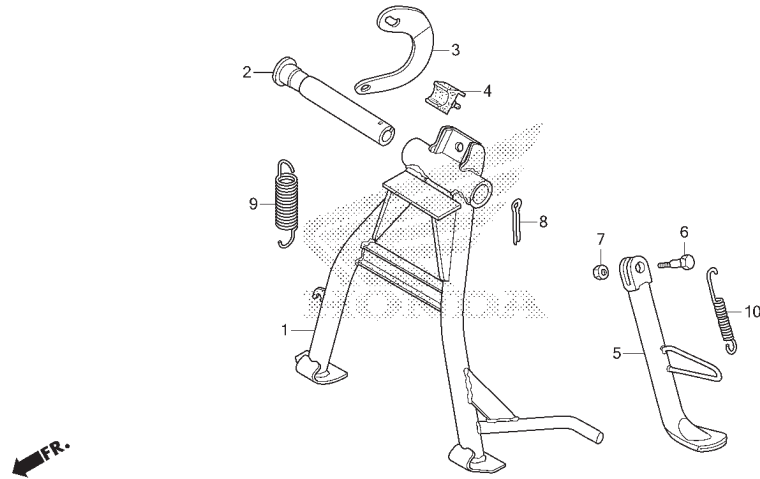


No. Ref.	L.O.N.	(Nomor ref. relatif) Deskripsi	F.R.T.
1	410145	BAR, STEP .....	0,4
2	4101D3	RUBBER, STEP :LEFT .....	0,1
	4101D4	RUBBER, STEP :RIGHT .....	0,1
	4101L8	RUBBER, STEP :KEDUA-DUANYA .....	0,1
4		(3)	
	4101C8	BAR, PILLION STEP :RIGHT .....	0,1
5		(3)	
	4101C7	BAR, PILLION STEP :LEFT .....	0,1
	4101P4	BAR, PILLION STEP :KEDUA-DUANYA .....	0,2
6	4101D0	BRACKET, PILLION STEP :RIGHT .....	0,2
8	4101C9	BRACKET, PILLION STEP :LEFT .....	0,2
	4101K4	BRACKET, PILLION STEP :KEDUA-DUANYA .....	0,4

No. Ref.	No. Part	Deskripsi	JUMLAH		No. Seri	Kode Parts Catalog
			REVO 110 PGM-FI (AFS110)			
			FIT&SPOKE (MS)	CW (MCS)		
			E	E		
1	50610-KWW-E00	BAR COMP., STEP .....	1	1		
2	50661-KWB-600	RUBBER, STEP .....	2	2		
3	50710-KWB-600	RUBBER, PILLION STEP .....	2	2		
4	50711-KBP-900	BAR, R. PILLION STEP .....	1	1		
5	50712-KBP-900	BAR, L. PILLION STEP .....	1	1		
6	50715-K03-N50	HOLDER, R. PILLION STEP .....	1	1		
7	50715-KE8-001	PLATE, PILLION STEP SIDE .....	2	2		
8	50716-K03-N50	HOLDER, L. PILLION STEP .....	1	1		
9	90131-KWB-600	PIN, PILLION STEP .....	2	2		
10	90136-K07-900	BOLT, SOCKET, 8X50 .....	2	2		
11	90136-KWB-600	BOLT, SOCKET, 8X32 .....	2	2		
12	94101-06000	WASHER, PLAIN, 6MM .....	2	2		
13	94201-16150	PIN, SPLIT, 1.6X15 .....	2	2		
14	95701-08018-01	BOLT, FLANGE, 8X18 .....	4	4		

# F-31

# STAND



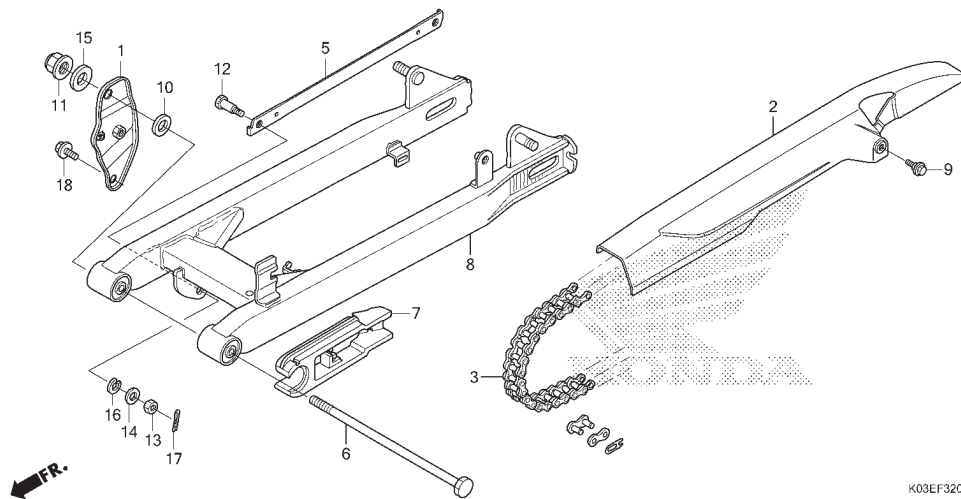
No. Ref.	L.O.N.	(Nomor ref. relatif) Deskripsi	F.R.T.
1		(2)	
5	410175	STAND, MAIN .....	0,5
9	410180	BAR, SIDE STAND .....	0,2
		(3)	
	410176	SPRING, MAIN STAND .....	0,2
10	410182	SPRING, SIDE STAND .....	0,1

3

No. Ref.	No. Part	Deskripsi	JUMLAH REVO 110 PGM-FI (AFS110) FIT&SPOKE (MS) CW (MCS) E E		No. Seri	Kode Parts Catalog
1	50500-KWW-640	STAND COMP., MAIN .....	1	1		
2	50512-KWW-620	SHAFT, RR. BRAKE PIVOT .....	1	1		
3	50523-KWB-920	HOOK, MAIN STAND SPRING .....	1	1		
4	50524-397-000	RUBBER, STAND STOPPER .....	1	1		
5	50530-KWW-640	BAR COMP., SIDE STAND .....	1	1		
6	90108-223-000	SCREW, SIDE STAND PIVOT .....	1	1		
7	94002-10000-0S	NUT, HEX., 10MM .....	1	1		
8	94201-30300	PIN, SPLIT, 3.0X30 .....	1	1		
9	95014-71102	SPRING A, MAIN STAND .....	1	1		
10	95014-72102	SPRING A, SIDE STAND .....	1	1		

# F-32

# SWINGARM

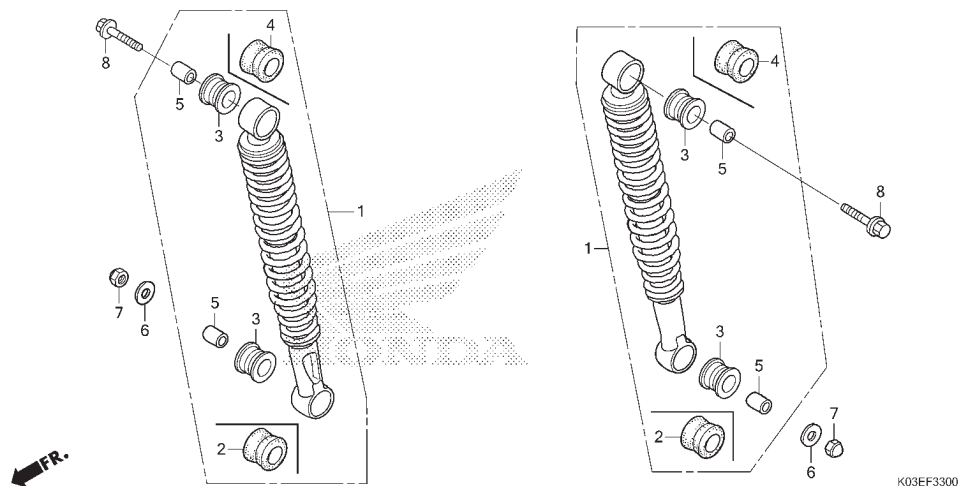


No. Ref.	L.O.N.	(Nomor ref. relatif)	Deskripsi	F.R.T.
1	3131B7	BRACKET, MUFFLER .....	0,2	
2	410195	CASE, DRIVE CHAIN .....	0,1	
3	213165	CHAIN, DRIVE .....	0,2	
5	7111H2	ARM, REAR BRAKE STOPPER .....	0,3	
7	4101E5	SLIDER, CHAIN .....	0,3	
8	5121B0	SWINGARM ASSEMBLY .....	0,8	

No. Ref.	No. Part	Deskripsi	JUMLAH REVO 110 PGM-FI (AFS110) FIT&SPOKE (MS) CW (MCS) E E		No. Seri	Kode Parts Catalog
1	18315-K03-N30	BRACKET, MUFFLER .....	1	1		
2	4051A-KWW-A80	CASE, DRIVE CHAIN .....	1	1		
3	40530-K07-901	CHAIN, DRIVE (FS) .....	1	1		
	40530-KYL-842	CHAIN, DRIVE (EL) (420SL-104RJ) .....	1	1		
	40530-KYL-843	CHAIN, DRIVE (KM) (420JB-104) .....	1	1		
5	43431-KWW-640	ARM, RR. BRAKE STOPPER .....	1	1		
6	52101-KWB-920	BOLT, SWINGARM PIVOT .....	1	1		
7	52170-KWW-C00	SLIDER, CHAIN .....	1	1		
8	5210B-KWW-A80	SWINGARM ASSY., RR. *NH1* .....	1	1		
9	90111-187-000	BOLT, FLANGE, 6MM .....	1	1		
10	90122-KWB-600	WASHER, PIVOT BOLT .....	1	1		
11	90306-KGH-902	NUT, U, 12MM (FJ) .....	1	1		
12	92812-10000	BOLT A, STOPPER ARM .....	1	1		
13	94001-08000-OS	NUT, HEX., 8MM .....	1	1		
14	94101-08000	WASHER, PLAIN, 8MM .....	1	1		
15	94101-12000	WASHER, PLAIN, 12MM .....	1	1		
16	94111-10000	WASHER, SPRING, 10MM .....	1	1		
17	94201-20150	PIN, SPLIT, 2.0X15 .....	1	1		
18	95701-08012-01	BOLT, FLANGE, 8X12 .....	1	1		

# F-33

# REAR CUSHION



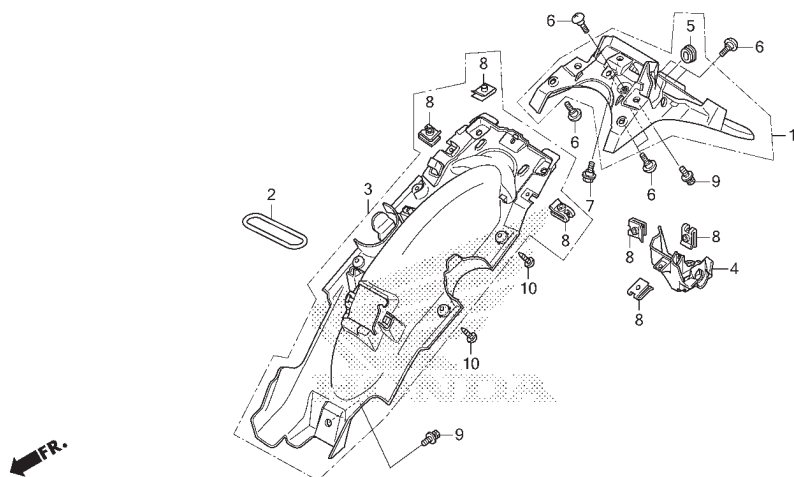
No. Ref.	L.O.N.	(Nomor ref. relatif) Deskripsi	F.R.T.
1	5121B6	CUSHION ASSY., REAR :LEFT .....	0,4
	5121B7	CUSHION ASSY., REAR :RIGHT .....	0,4
	5121B8	CUSHION ASSY., REAR :KEDUA-DUANYA .....	0,5

3

No. Ref.	No. Part	Deskripsi	JUMLAH REVO 110 PGM-FI (AFS110) FIT&SPOKE (MS) CW (MCS) E E		No. Seri	Kode Parts Catalog
1	52400-KWW-A82	CUSHION ASSY., RR.(SW) .....	2	2		
	52400-KWW-A93	CUSHION ASSY., RR.(CU) .....	2	2		
2	52485-GGC-901	BUSH, RUBBER UPPER(BAWAH) .....	2	2		
3	52485-KVY-901	BUSH, RUBBER(SW) .....	4	4		
4	52485-KWW-662	BUSH A, RUBBER(CU) .....	2	2		
5	52486-GA7-003	COLLAR, RUBBER BUSH(SW) .....	4	4		
	52486-GGC-901	COLLAR, RUBBER BUSH UPPER(CU) .....	4	4		
6	90501-KWW-640	WASHER, PLAIN, 10MM .....	2	2		
7	94021-10000-1S	NUT, CAP, 10MM .....	2	2		
8	95801-10035-00	BOLT, FLANGE, 10X35 .....	2	2		

# F-34

# REAR FENDER

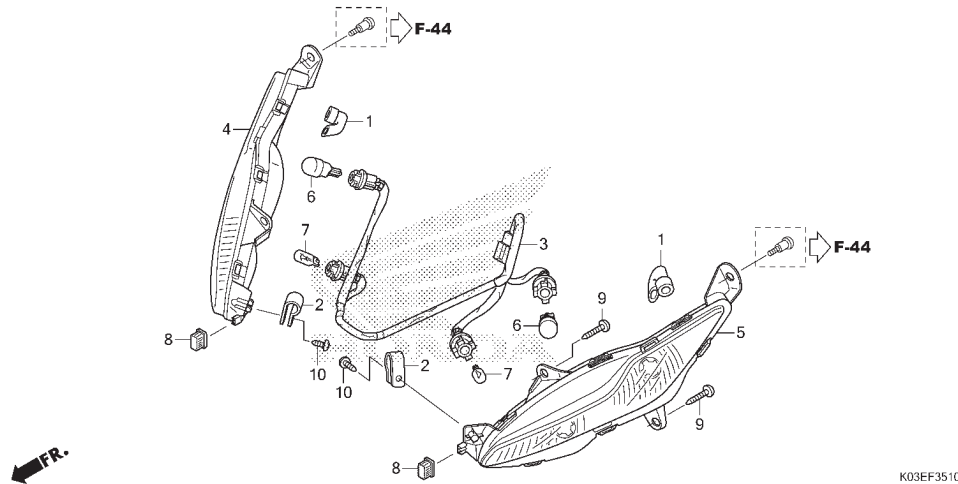


No. Ref.	L.O.N.	(Nomor ref. relatif)	Deskripsi	F.R.T.
1	413102		FENDER, REAR .....	0,5
3	4131N4		FENDER, INNER :REAR .....	0,6
4	4131Y9		COVER, SEAT LOCK KEY .....	0,6

No. Ref.	No. Part	Deskripsi	JUMLAH		No. Seri	Kode Parts Catalog
			REVO 110 PGM-FI (AFS110)			
			FIT&SPOKE (MS)	CW (MCS)		
			E	E		
1	8010A-K03-N30ZA	FENDER RR. *NH1* .....	1	1		
2	80124-KPH-700	BAND (ECU) .....	1	1		
3	8015A-K03-N30ZA	FENDER, RR. INNER *NH1* .....	1	1		
4	80160-K03-N30	COVER, KEY SET .....	1	1		
5	83551-GE2-000	GROMMET, AIR CLEANER CASE .....	1	1		
6	90115-KW7-900	SCREW, VISOR SPECIAL SETTING .....	6	6		
7	90116-KVB-900	BOLT, FLANGE, 6MM .....	1	1		
8	90677-KAN-T00	NUT, CLIP, 5MM .....	6	6		
9	93404-06012-08	BOLT-WASHER, 6X12 .....	3	3		
10	93903-24380	SCREW, TAPPING, 4X12 .....	4	4		

# F-35-10

# FRONT WINKER



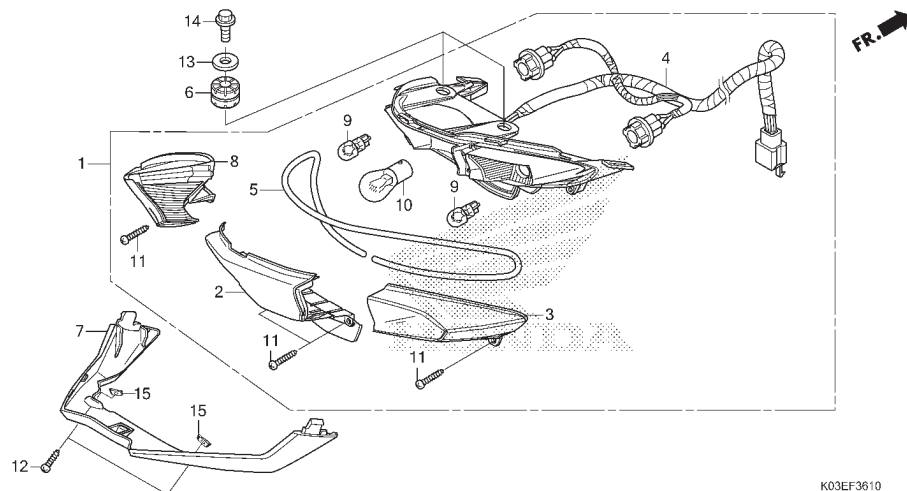
No. Ref.	L.O.N.	(Nomor ref. relatif) Deskripsi	F.R.T.
3	6161AA	SOCKET, WINKER :FRONT .....	0,3
4	6161C4	WINKER :RIGHT FRONT .....	0,3
5	6161C3	WINKER :LEFT FRONT .....	0,3
	6161C5	WINKER :DEPAN KEDUA-DUANYA .....	0,3
6	616133	BULB, WINKER :FRONT .....	0,1
		.CATATAN: Waktu sama untuk 2 unit	
	6161G0	BULB, WINKER :UNTUK 1 KENDARAAN .....	0,2
7	6161AE	BULB, POSITION LIGHT :LEFT .....	0,1
	6161AF	BULB, POSITION LIGHT :RIGHT .....	0,1
	6161AG	BULB, POSITION LIGHT :KEDUA-DUANYA .....	0,1

3

No. Ref.	No. Part	Deskripsi	JUMLAH REVO 110 PGM-FI (AFS110) FIT&SPOKE (MS) CW (MCS) E E		No. Seri	Kode Parts Catalog
1	33113-KVB-T01	PIPE, CP .....	2	2		
2	33116-KWN-901	CORD, CLAMP .....	2	2		
3	33405-K03-N31	SOCKET COMP., WINKER .....	1	1		
4	33410-K03-N31	WINKER COMP., R. FR. ....	1	1		
5	33460-K03-N31	WINKER COMP., L. FR. ....	1	1		
6	34905-KAN-W01	BULB, WINKER (12V 10W) (AMBER) (ST) .....	2	2		
7	34908-GA7-701	BULB, WEDGE BASE (T10) (12V 3,4W) (NS) .....	2	2		
8	64431-KVR-C00	RUBBER, WINKER .....	2	2		
9	93903-35220	SCREW, TAPPING, 5X12 .....	4	4		
10	93911-24310	SCREW, TAPPING, 4X12 (P0) .....	2	2		

# F-36-10

# REAR COMBINATION LIGHT

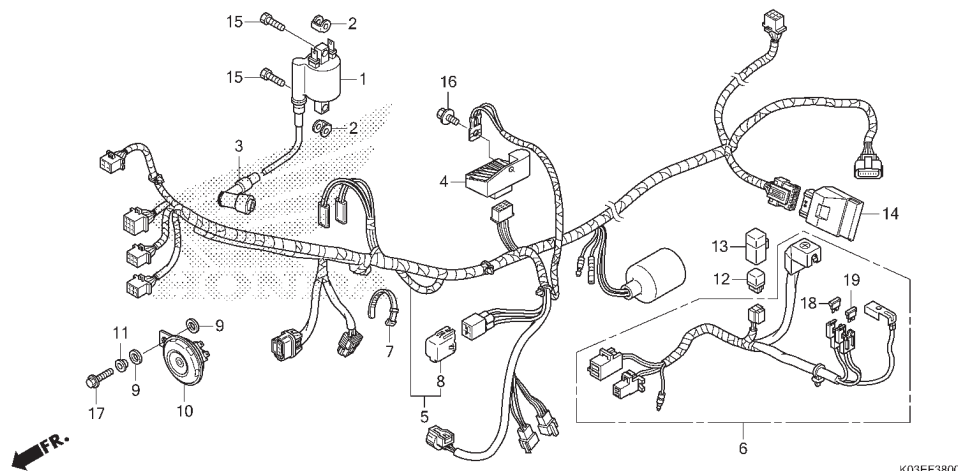


No. Ref.	L.O.N.	(Nomor ref. relatif) Deskripsi	F.R.T.
1	6161D5	TAILLIGHT UNIT .....	0,4
4	6161E2	BASE, TAILLIGHT .....	0,5
7	413124	COVER, REAR UNDER .....	0,1
9		(3,5,8)	
	616139	BULB, WINKER :REAR .....	0,1
		.CATATAN: Waktu sama untuk 2 unit	
10	6161G0	BULB, WINKER :UNTUK 1 KENDARAAN .....	0,2
		(2)	
	6161G1	BULB, TAILLIGHT .....	0,1

No. Ref.	No. Part	Deskripsi	JUMLAH		No. Seri	Kode Parts Catalog
			REVO 110 PGM-FI (AFS110)			
			FIT&SPOKE (MS)	CW (MCS)		
			E	E		
1	33700-K03-N31	LIGHT ASSY., RR. COMBINATION .....	1	1		
2	33701-K03-N31	LENS, RR. COMBINATION LIGHT .....	1	1		
3	33702-K03-N31	LENS, R. WINKER .....	1	1		
4	33704-K03-N31	BASE COMP., TAILLIGHT .....	1	1		
5	33705-K03-N31	PACKING, TAILLIGHT LENS .....	1	1		
6	33705-KW7-900	RUBBER A, TAILLIGHT MOUNTING .....	2	2		
7	33709-K03-N30ZA	COVER, TAIL LOWER				
		*NH1* .....	1	1		
8	33752-K03-N31	LENS, L. WINKER .....	1	1		
9	34905-KAN-W01	BULB, WINKER(12V 10W)(AMBER)(ST) .....	2	2		
10	34906-GB6-921	BULB, TAILLIGHT(12V 18/5W)(ST) .....	1	1		
11	93901-24480	SCREW, TAPPING, 4X16 .....	4	4		
12	93903-24380	SCREW, TAPPING, 4X12 .....	2	2		
13	94103-06000	WASHER, PLAIN, 6MM .....	2	2		
14	95701-06012-00	BOLT, FLANGE, 6X12 .....	2	2		
15	90302-KWW-A00	NUT, SPRING, 4MM .....	2	2		

# F-38

# WIRE HARNESS



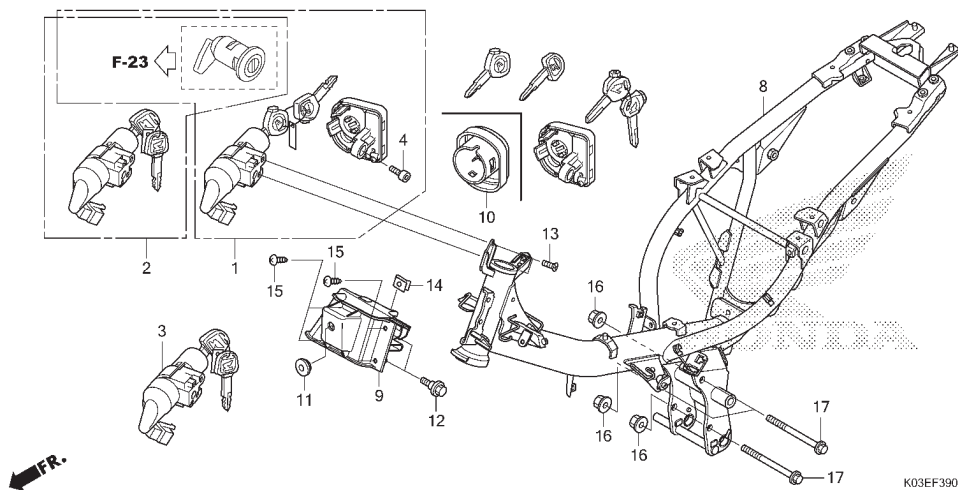
No. Ref.	L.O.N.	(Nomor ref. relatif) Deskripsi	F.R.T.
1	614105	COIL, IGNITION .....	0,6
4	6131B2	RECTIFIER, REGULATE .....	0,6
5	611100	HARNESS, WIRE .....	0,9
6	6111F8	SUB HARNESS, BATTERY .....	0,5
10	616169	HORN .....	0,1
12	6111C5	RELAY, STARTER .....	0,2
14	618135	ENGINE CONTROL MODULE (ECM) .....	0,6

3

No. Ref.	No. Part	Deskripsi	JUMLAH REVO 110 PGM-FI (AFS110) FIT&SPOKE (MS) CW (MCS) E E		No. Seri	Kode Parts Catalog
1	30510-K03-N31	COIL COMP., IGNITION .....	1	1		
2	30520-GFM-901	SPACER, IGNITION COIL .....	2	2		
3	30700-K03-N31	CAP ASSY., NOISE SUPPRESSOR .....	1	1		
	30700-KWW-641	CAP ASSY., NOISE SUPPRESSOR (NG) .....	1	1		
4	31600-KWW-641	RECTIFIER COMP., REGULATE .....	1	1		
5	32100-K03-N30	HARNESS, WIRE .....	1	1		
	32100-K03-N50	.....	1	-	----- SPOKE, CW ----- FIT	
6	32103-K03-N30	SUB HARNESS, BATTERY .....	1	1		
7	32161-KRS-600	BAND B1, WIRE .....	1	1		
8	32606-GEV-761	CAP, DUMMY (4P) (RED) .....	1	1		
9	33714-KL3-620	RUBBER, TAILLIGHT BRACKET .....	2	2		
10	38110-KWW-A41	HORN COMP. (HIGH) .....	1	1		
11	38117-KPH-880	COLLAR, HORN SETTING .....	1	1		
12	38501-KPH-901	RELAY COMP., STARTER (OM) .....	1	1		
	38501-KVB-901	RELAY COMP., STARTER .....	1	1		
13	38506-GN5-740	SUSPENSION, STARTER RELAY .....	1	1		
	38506-KWW-711	SUSPENSION, STARTER RELAY .....	1	1		
14	38770-K03-N31	PGM-FI UNIT .....	1	1		
15	90106-GFM-900	BOLT, HEX., 6X22 .....	2	2		
16	95701-06014-0	BOLT, FLANGE, 6X14 .....	1	1		
17	95701-06016-00	BOLT, FLANGE, 6X16 .....	1	1		
18	98200-41001	FUSE, MINI (10A) .....	1	1		
19	98200-41501	FUSE, MINI (15A) .....	1	1		



## FRAME BODY

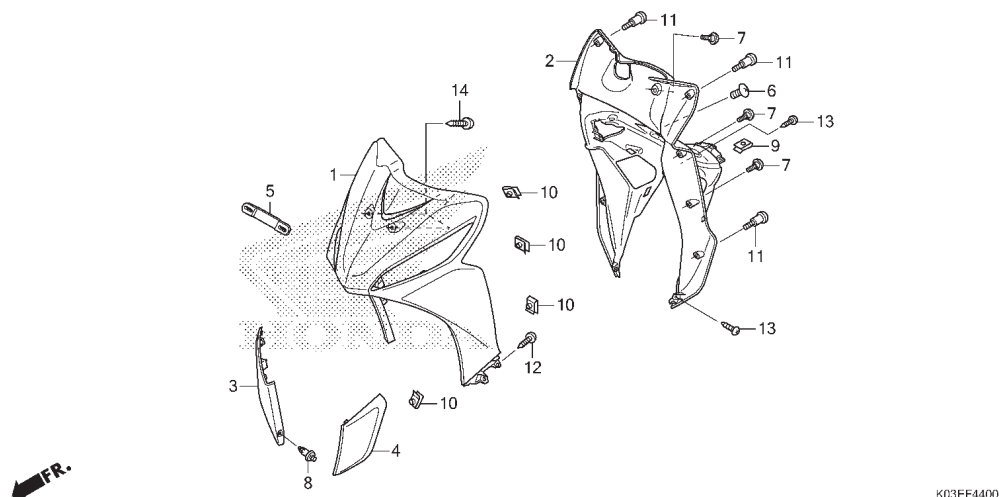


No. Ref.	L.O.N.	(Nomor ref. relatif) Deskripsi	F.R.T.
1		(2)	
	6151A1	KEY SET .....	2,2
3	615145	SWITCH, COMBINATION & LOCK .....	1,8
8	410100	BODY, FRAME .....	5,7
		.TERMASUK: Penurunan dan pemasangan mesin	

No. Ref.	No. Part	Deskripsi	JUMLAH		No. Seri		Kode Parts Catalog
			REVO 110 PGM-FI (AFS110)				
			FIT&SPOKE (MS) E	CW (MCS) E			
1	35010-K03-N30	KEY SET .....	1	1	-----	-----	SPOKE,CW
2	35010-K03-N50	KEY SET .....	1	-	-----	-----	FIT
3	35101-K03-N31	SWITCH ASSY., COMBINATION & LOCK .....	1	1	-----	-----	SPOKE,CW
	35100-K03-N51	.....	1	-	-----	-----	FIT
4	35109-KWW-A01	BOLT, SOCKET, 5X8 .....	1	1	-----	-----	SPOKE,CW
8	50100-K03-N30	BODY COMP., FRAME .....	1	1			
9	64220-K03-N30	BRACKET, FR. TOP COVER .....	1	1			
10	64315-KWW-660	COVER, COMBINATION & LOCK SWITCH .....	1	-	-----	-----	FIT
11	83601-MN5-000	GROMMET, SIDE COVER .....	1	1			
12	90116-KVB-900	BOLT, FLANGE, 6MM .....	2	2			
13	90164-028-000	SCREW, U-LOCK FLAT, 6X12 .....	2	2			
14	90302-KWW-A00	NUT, SPRING, 4MM .....	1	1			
15	93903-24380	SCREW, TAPPING, 4X12 .....	4	4			
16	94050-10080	NUT, FLANGE, 10MM .....	3	3			
17	95801-10110-08	BOLT, FLANGE, 10X110 .....	3	3			

# F-44

# FRONT COVER/MAIN PIPE COVER



K03EF4400

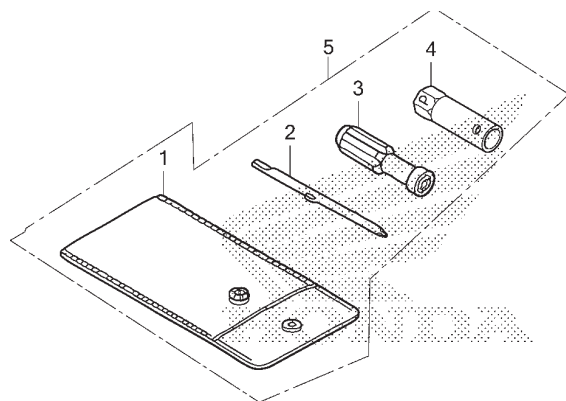
No. Ref.	L.O.N.	(Nomor ref. relatif)	Deskripsi	F.R.T.
1	4111E3	COVER, FRONT	.....	0,4
2	4111S0	PANEL, INNER	.....	0,6
3	4131FR	COVER, FRONT LOWER :RIGHT	.....	0,2
4	4131FQ	COVER, FRONT LOWER :LEFT	.....	0,2
	4131FS	COVER, FRONT LOWER :KEDUA-DUANYA	.....	0,3

3

No. Ref.	No. Part	Deskripsi	JUMLAH REVO 110 PGM-FI (AFS110) FIT&SPOKE (MS) CW (MCS) E E		No. Seri	Kode Parts Catalog
1	64500-K03-N30ZD	COVER FR. TOP				
		*NHI* .....	BLACK	1	1	----- SPOKE,CW,FIT
	64500-K03-N30ZC	*R333C* .....	CANDY SCARLET RED	1	1	----- SPOKE,CW
	64500-K03-N30ZB	*B210M* .....	VIVID BLUE METALLIC	1	1	----- SPOKE,CW
	64500-K03-N30ZA	*GY140M* .....	BRIGHT LIME GREEN	1	1	----- SPOKE,CW
2	64310-K03-N30ZA	COVER, MAIN PIPE				
		*NH1* .....	BLACK	1	1	
3	64470-K03-N30ZF	COVER, R. FR. LOWER				
		*NH1* .....	BLACK	1	1	----- SPOKE,CW
	64470-K03-N50ZA	*NH1* .....	BLACK	1	-	----- FIT
4	64475-K03-N30ZF	COVER, L. FR. LOWER				
		*NH1* .....	BLACK	1	1	----- SPOKE,CW
	64475-K03-N50ZA	*NH1* .....	BLACK	1	-	----- FIT
5	81110-KYZ-900	BRACKET, FR. NUMBER PLATE		1	1	
6	90107-KGH-600	SCREW, 6X12		2	2	
7	90115-KW7-900	SCREW, VISOR SPECIAL SETTING		5	5	
8	90116-SP0-003	CLIP, BUMPER SEAL		2	2	
9	90302-KWW-A00	NUT, SPRING, 4MM		2	2	
10	90677-KAN-T00	NUT, CLIP, 5MM		8	8	
11	91422-KVB-900	SCREW, SPECIAL PAN, 5MM		4	4	
12	93903-24310	SCREW, TAPPING, 4X12		2	2	
13	93903-24380	SCREW, TAPPING, 4X12		4	4	
14	93903-25310	SCREW, TAPPING, 5X16		2	2	

# F-48

# TOOLS



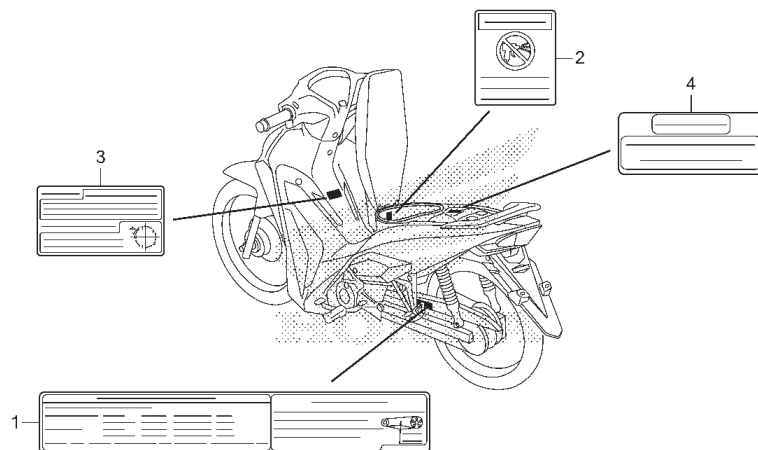
No. Ref.	L.O.N.	(Nomor ref. relatif)	Deskripsi	F.R.T.
----------	--------	----------------------	-----------	--------

TIDAK ADA INFORMASI

No. Ref.	No. Part	Deskripsi	JUMLAH		No. Seri	Kode Parts Catalog
			REVO 110 PGM-FI (AFS110)			
			FIT&SPOKE (MS)	CW (MCS)		
			E	E		
1	83642-171-000	BAG, OWNERS MANUAL .....	1	1		
2	89102-538-000	DRIVER, SCREW(NO.2 + -) .....	1	1		
3	89103-538-000	GRIP .....	1	1		
4	89216-KVY-960	WRENCH, SPARK PLUG .....	1	1		
5	8910A-KVY-960	SET TOOL & BAG .....	1	1		

# F-49

## CAUTION LABEL



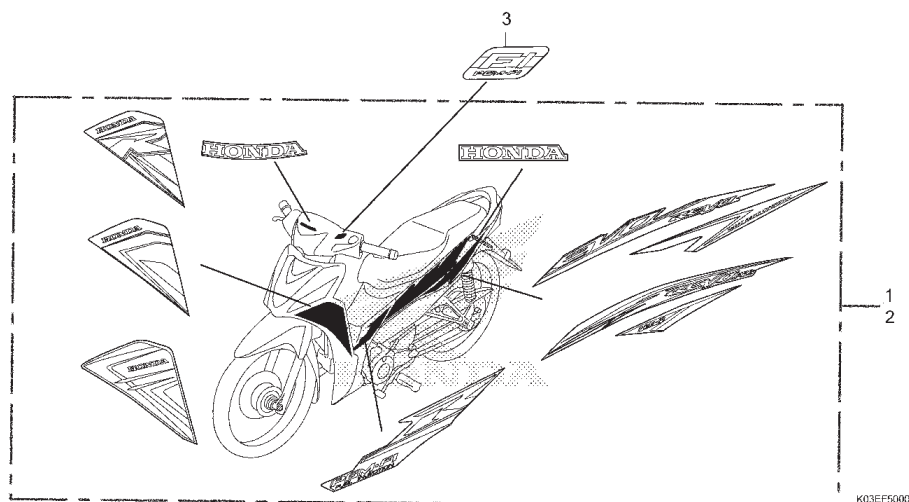
K03EF4900

No. Ref.	L.O.N.	(Nomor ref. relatif)	Deskripsi	F.R.T.
----------	--------	----------------------	-----------	--------

TIDAK ADA INFORMASI

No. Ref.	No. Part	Deskripsi	JUMLAH		No. Seri	Kode Parts Catalog
			REVO 110 PGM-FI (AFS110)			
			FIT&SPOKE (MS)	CW (MCS)		
			E	E		
1	87505-KWW-A80	LABEL, TIRE & DRIVE CHAIN .....	1	1		
2	87509-KWW-A40	LABEL, AIR CLEANER ELEMENT NOTICE .....	1	1		
3	87560-K03-N30	MARK, DRIVE CAUTION .....	1	1		
4	87586-KTM-780	LABEL, FUEL CAUTION .....	1	1		

3



No. Ref.	L.O.N.	(Nomor ref. relatif)	Deskripsi	F.R.T.
----------	--------	----------------------	-----------	--------

TIDAK ADA INFORMASI

No. Ref.	No. Part	Deskripsi	JUMLAH		No. Seri	Kode Parts Catalog
			REVO 110 PGM-FI (AFS110)			
			FIT&SPOKE (MS)	CW (MCS)		
			E	E		
1	871X0-K03-N30ZAL	STRIPE L.				
		BLACK .....	-	1	-----	CW
	871X0-K03-N30ZBL	RED BLACK .....	-	1	-----	CW
	871X0-K03-N30ZCL	BLUE BLACK .....	-	1	-----	CW
	871X0-K03-N30ZDL	GREEN BLACK .....	-	1	-----	CW
	871X0-K03-N40ZAL	BLACK .....	1	-	-----	SPOKE
	871X0-K03-N40ZBL	RED BLACK .....	1	-	-----	SPOKE
	871X0-K03-N40ZCL	BLUE BLACK .....	1	-	-----	SPOKE
	871X0-K03-N40ZDL	GREEN BLACK .....	1	-	-----	SPOKE
	871X0-K03-N50ZAL	RED .....	1	-	-----	FIT
	871X0-K03-N50ZBL	BLUE .....	1	-	-----	FIT
	871X0-K03-N50ZCL	GREEN .....	1	-	-----	FIT
2	871X0-K03-N30ZAR	STRIPE R.				
		BLACK .....	-	1	-----	CW
	871X0-K03-N30ZBR	RED BLACK .....	-	1	-----	CW
	871X0-K03-N30ZCR	BLUE BLACK .....	-	1	-----	CW
	871X0-K03-N30ZDR	GREEN BLACK .....	-	1	-----	CW
	871X0-K03-N40ZAR	BLACK .....	1	-	-----	SPOKE
	871X0-K03-N40ZBR	RED BLACK .....	1	-	-----	SPOKE
	871X0-K03-N40ZCR	BLUE BLACK .....	1	-	-----	SPOKE
	871X0-K03-N40ZDR	GREEN BLACK .....	1	-	-----	SPOKE
	871X0-K03-N50ZAR	RED .....	1	-	-----	FIT
	871X0-K03-N50ZBR	BLUE .....	1	-	-----	FIT
	871X0-K03-N50ZCR	GREEN .....	1	-	-----	FIT
3	86531-KYZ-710ZA	MARK (FI) .....	1	1	-----	CW,SPOKE,FIT

# INDEKS NOMOR PART

Nomor Part	No. Kel.	Ref	Nomor Part	No. Kel.	Ref	Nomor Part	No. Kel.	Ref	Nomor Part	No. Kel.	Ref
(00000)			14500-KWW-740	E-4	3	17510-K03-N30	F-21	4	22642-KWW-742	E-7	8
06451-961-405	F-12	1	14502-086-001	E-4	4	17517-GGL-J00	F-21	5	22643-KWW-741	E-7	9
06455-KWB-601	F-12	2	14531-KWS-900	E-4	5	17518-GGL-J00	F-21	6	22643-KWW-742	E-7	9
06530-GBG-B20	F-9	1	14541-GB4-682	E-4	6	17560-KWW-640	E-23	8	22644-KWW-741	E-7	10
06531-GBG-B20	F-9	2	14550-GB0-911	E-4	7	17570-K03-N30	E-23	9	22644-KWW-742	E-7	10
06535-GN5-505	F-9	13	1455A-KTL-6B0	E-4	21	17572-GGL-J00	F-21	7	22660-K03-H12	E-7	12
			14566-086-031	E-4	8	17575-K03-N30	F-21	8	22660-KWB-601	E-7	11
(10000)			14610-KWB-600	E-4	9	17620-KGH-600	F-21	9	22804-GB2-880	E-7	13
1110-159NS	F-19-10	27	14615-KFL-851	E-4	10	17631-KEV-900	F-21	10	22804-KWW-742	E-7	13
11101-KWW-740	E-15	1	14670-KWB-600	E-4	11	17910-K03-N31	F-4	1	22810-KTL-740	E-6	6
1111-183	F-14-20	21	14675-KWW-740	E-4	12	17914-K03-N30	F-4	2	22820-KWW-740	E-6	19
11201-KWW-740	E-15	2	14711-KWB-600	E-3	5	17920-K03-N31	F-4	3	22823-KWW-740	E-6	7
11218-KWW-740	E-15	3	14721-KVY-900	E-3	6	18291-GE2-920	F-27	1	22846-KPH-901	E-6	10
11331-KWB-600	E-6	1	14751-KWB-601	E-3	7	18293-MCA-A20	F-27	2	23120-K03-H12	E-7	30
11341-K03-H10	E-10	1	14751-KWB-921	E-3	7	18300-K03-N30	F-27	3	23120-KTL-740	E-7	14
11346-KTR-940	E-6	2	14751-KWW-B10	E-3	7	18315-K03-N30	F-32	1	23122-KTL-740	E-7	15
11346-KTR-940	E-10	2	14771-GB4-680	E-3	8	18345-MBT-610	F-27	4	23123-KFL-851	E-7	16
1136A-KWW-A80	E-10	3	14775-KVY-901	E-3	9	18355-K03-N30	F-27	5	23124-GCE-901	E-7	17
11394-KWB-920	E-6	3	14781-MA6-000	E-3	10	18421-KBA-901	F-27	6	23125-GN5-910	E-7	18
11395-KWB-920	E-10	4	15100-KVR-C00	E-14	1	18422-KWW-A40	F-27	7	23126-KWW-740	E-7	19
12100-K03-H10	E-5	1	15100-KWB-601	E-14	1				23211-KWW-740	E-17	1
12191-KWB-921	E-5	2	15119-KWB-600	E-14	2				23221-KWW-740	E-17	2
12200-K03-H10	E-2	1	15331-GF6-000	E-14	3	22110-KWW-741	E-8	2	23415-KPH-901	E-17	3
12204-KVY-305	E-2	2	15331-KVR-C00	E-14	3	22110-KWW-742	E-8-1	2	23421-K03-H10	E-17	4
12206-KPL-900	E-2	3	15332-GF6-000	E-14	4	22115-KPH-900	E-8	3	23431-K03-H10	E-17	5
12209-GB4-682	E-3	1	15332-KVR-C00	E-14	4				23441-K03-H10	E-17	6
12251-KWB-601	E-2	4	15421-KSP-910	E-14	5	22116-KWW-740	E-8	4	23451-K03-H10	E-17	7
12310-KWW-740	E-1	1	15431-HF7-010	E-7	1				23461-KWW-740	E-17	8
12391-K03-N31	E-1	2	15439-KPH-900	E-7	2	22121-KWW-741	E-8	5	23471-K03-H10	E-17	9
12391-KWB-600	E-1	2	1565A-KWB-920	E-6	20	22121-KWW-742	E-8-1	5	23481-K03-H10	E-17	10
12391-KWW-A80	E-1	2	15661-GN5-911	E-8	1	22201-K03-H12	E-8-1	6	23801-KWW-740	E-17	11
1300A-KWW-A80	E-16	8	15661-GN5-911	E-8-1	1	22201-KWW-741	E-8	6	23802-GN5-911	E-17	12
13011-K03-305	E-16	2	15761-KWW-740	F-25	1	22204-KWW-741	E-8	7	23911-KPH-901	E-17	13
13011-K03-306	E-16	2	1576A-K03-N30	F-25	15	22321-KWW-741	E-8	8	24261-121-742	E-19	2
13021-K03-305	E-16	2	16016-K03-H11	E-23	1	22321-KWW-742	E-8-1	7	24305-KWB-600	E-17	14
13021-K03-306	E-16	2	16075-KWW-641	E-23	2	22351-KWW-741	E-8	9	24306-KWB-600	E-17	15
13031-K03-305	E-16	2	16169-K18-901	E-23	3	22351-KWW-742	E-8-1	8	2430A-KWW-A80	E-19	18
13031-K03-306	E-16	2	16400-K03-N31	E-23	4	22361-KWW-741	E-8	10	24411-KWW-740	E-19	5
13041-K03-305	E-16	2	16410-K03-N31	E-23	5	22361-KWW-742	E-8-1	9	24421-200-001	E-19	6
13041-K03-306	E-16	2	16450-K03-N31	E-23	6	22401-KWW-741	E-8	11	24430-GB4-772	E-19	7
13051-K03-305	E-16	2	16472-KPC-D51	E-23	7	22401-KWW-742	E-8-1	10	24435-GF6-003	E-19	8
13051-K03-306	E-16	2	16700-K03-H01	F-21	1	22402-KWW-741	E-8	12	24610-KWW-740	E-19	9
13101-K03-H10	E-16	3	16706-GGL-J01	F-21	2	2251725017NR00	F-14-20	9	24630-KWB-600	E-19	10
13102-K03-H10	E-16	3	16707-KWN-711	F-21	3		F-14-40	6	24630-KWW-640	E-19	
13103-K03-H10	E-16	3	17100-K03-N30	E-23	16	22535-KWW-P00	E-7	3	24641-041-000	E-19	11
13104-K03-H10	E-16	3	17110-K03-H10	E-2	5	22535-KWW-P10	E-7	3	24651-041-001	E-19	12
13105-K03-H10	E-16	3	17210-K03-N30	F-25	2	22606-GN5-911	E-7	4	24652-KPH-900	E-19	13
13111-087-001	E-16	4	17213-KWB-600	F-25	3	22606-KWW-742	E-7	4	24701-K03-N30	F-29	1
13115-GN5-911	E-6	4	17214-KWB-600	F-25	4	22610-K03-H12	E-7	5	2751700000NR00	F-19-10	14
	E-16	5	17225-K03-N30	F-25	5	22610-KWW-741	E-7	5		F-19-30	12
14100-K03-N30	E-3	2	17227-KYY-900	F-25	6	22630-KWB-601	E-7	6	28110-KZV-T11	E-9	1
14321-KWW-740	E-4	1	17234-KCW-871	F-25	7	22630-KWW-742	E-7	6	28111-KWW-740	E-9	1
14401-KWB-920	E-4	2	17235-K03-N30	F-25	8	22641-KPH-901	E-7	7	28120-KPH-701	E-9	2
1443A-KWW-A80	E-3	13	17253-K03-N30	F-25	9	22641-KWW-742	E-7	7	28120-KWB-921	E-9	2
14451-KVB-S50	E-3	4	17256-KWW-640	F-25	10	22642-KWW-741	E-7	8	28130-KWW-740	E-9	3

# INDEKS NOMOR PART

Nomor Part	No. Kel.	Ref	Nomor Part	No. Kel.	Ref	Nomor Part	No. Kel.	Ref	Nomor Part	No. Kel.	Ref
28132-KPH-900	E-9	4	33752-K03-N31	F-36-10	8	38501-KPH-901	F-38	12	44311-KPH-900	F-14-40	2
28133-KWW-A80	E-9	3	34901-KVY-901	F-1	5	38501-KVB-901	F-38	12	44601-KWB-600	F-14-20	5
28211-KWW-740	E-20	1	34905-KAN-W01	F-35-10	6	38506-GN5-740	F-38	13	44601-KWW-A1Z	F-14-40	4
28221-KWW-740	E-20	2		F-36-10	9	38506-KWW-711	F-38	13	44620-KPH-951	F-14-20	4
28251-KWW-740	E-20	3	34906-GB6-921	F-36-10	10	38770-K03-N31	F-38	14		F-14-40	3
28262-KWB-600	E-20	4	34908-GA7-701	F-35-10	7				44711-KWB-922	F-14-20	8
28265-KWB-600	E-20	5	34908-KVE-900	F-2	1		(40000)			F-14-40	5
28271-KWB-600	E-20	6		F-2-1	1	4051A-KWW-A80	F-32	2	44711-KWW-010	F-14-20	8
28281-KWB-600	E-20	7	34908-KWW-641	F-2	1	40530-K07-901	F-32	3		F-14-40	5
28300-K03-N30	F-29	2		F-2-1	1	40530-KYL-842	F-32	3	44800-KWW-650	F-14-20	10
28300-K03-N40	F-29	2	34909-KVR-600	F-2	2	40530-KYL-843	F-32	3		F-14-40	7
				F-2-1	2	40543-KWB-600	F-18	2	44806-KWB-600	F-14-20	11
(30000)			34909-KWW-641	F-2	2		F-19-10	2		F-14-40	8
30510-K03-N31	F-38	1		F-2-1	2		F-19-30	2	44830-KWW-A81	F-2	13
30520-GFM-901	F-38	2	35010-K03-N30	F-39	1	4054A-KWB-920	F-18	20		F-2-1	13
30700-K03-N31	F-38	3	35010-K03-N50	F-39	2		F-19-10	26	44830-KWW-A82	F-2	13
30700-KWW-641	F-38	3	35100-K03-N51	F-39	3		F-19-30	21		F-2-1	13
31110-K03-H11	E-11	2	35101-K03-N31	F-39	3	41200-KWW-A40	F-19-10	3	45001-KWW-640	F-14-20	12
31110-K03-N32	E-11	1	35109-KWW-A01	F-39	4		F-19-30	3		F-14-40	9
31120-K03-H11	E-11	3	35160-KYZ-901	F-4	4	41241-KWB-601	F-19-30	1	45111-MAJ-G42	F-12	5
31120-K03-H32	E-11	3	35170-KYZ-901	F-4	5		F-19-10	1	45126-K03-N31	F-5	2
31204-KG8-004	E-13	1	35180-GGZ-J01	F-4	6	42301-KWW-640	F-19-10	4	45131-GZ0-007	F-12	6
31206-GW3-004	E-13	2	35200-GGZ-J01	F-4	7		F-19-30	4	45132-166-017	F-12	7
31210-KWB-921	E-13	3	35340-KWB-601	F-5	1	42303-KWW-B60	F-19-10	5	45133-028-000	F-18	8
31500-KWW-A01	F-23	1	35350-KWB-601	F-29	3		F-19-30	5	45133-MA3-007	F-12	8
31500-KWW-A02	F-23	1	35357-KCC-900	F-29	4	42304-KFM-900	F-19-10	6	45134-250-001	F-18	9
31600-KWW-641	F-38	4	35751-KPH-900	E-19	14		F-19-30	6	45145-KFM-900	F-18	10
31916-KWB-601	E-2	6	35752-KPH-901	E-19	15	42313-GBG-B20	F-18	3	45156-KWW-A00	F-10	1
31926-KWB-601	E-2		35759-KWB-921	E-15	4	42601-KPH-900	F-19-10	9	45157-KWW-A00	F-5	3
32100-K03-N30	F-38	5	35759-KWW-A41	E-15	4	42601-KTM-872ZA	F-19-30	9	45208-KWB-601	F-12	9
32100-K03-N50	F-38	5	36532-K03-N31	E-2	7	42615-K03-N30	F-19-10	7	45215-KPH-951	F-12	10
32101-GW3-780	E-13	4	37200-K03-N31	F-2	3		F-19-30	7	45216-166-007	F-12	11
32103-K03-N30	F-38	6	37200-K03-N51	F-2-1	3	42620-KFL-851	F-19-10	8	45218-KWB-601	F-12	12
32105-KWW-A81	E-13	5	37210-K03-N31	F-2	4		F-19-30	8	45250-KWB-921	F-12	13
32161-KRS-600	F-38	7	37210-K03-N51	F-2-1	4	42653-001-004	F-19-10	11	45251-KWB-602	F-14-20	13
32606-GEV-761	F-38	8	37211-K03-N31	F-2	5		F-19-30	10	45251-KWB-602	F-14-40	10
33110-K03-N31	F-1	1		F-2-1	5	42701-030-008	F-14-20	7	45251-KWB-921	F-14-20	13
33113-K20-901	F-1	2	37212-K03-N31	F-2	6	42701-383-703	F-19-10	12		F-14-40	10
33113-KVB-T01	F-35-10	1	37212-K03-N51	F-2-1	6	42711-K03-N41	F-19-10	13	45290-KWB-601	F-12	14
33115-K03-N31	F-1	3	37215-KWW-641	F-2	7		F-19-30	11	45465-KWW-640	F-10	2
33115-KBA-830	F-1	4		F-2-1	7	42711-K03-N42	F-19-10	13	45504-410-004	F-5	4
33116-KWN-901	F-35-10	2	37224-K03-N31	F-2	8		F-19-30	11	45510-K03-N30	F-5	5
33405-K03-N31	F-35-10	3	37224-K03-N51	F-2-1	8	43100-KWW-640ZD	F-18	4	45512-MA6-007	F-5	6
33410-K03-N31	F-35-10	4	37230-K03-N31	F-2	9	43100-KWW-640ZE	F-18	4	45513-GW0-913	F-5	7
33460-K03-N31	F-35-10	5		F-2-1	9	43125-KPH-903	F-18	1	45517-166-007	F-5	8
33700-K03-N31	F-36-10	1	37305-KWW-641	F-2	10	43141-KTM-850	F-18	5	45520-GW0-912	F-5	9
33701-K03-N31	F-36-10	2	37305-KWW-641	F-2-1	10	43352-568-004	F-12	3	45521-GW0-913	F-5	10
33702-K03-N31	F-36-10	3	37750-KPH-702	E-5	3	43353-461-772	F-12	4	45530-KVY-911	F-5	11
33704-K03-N31	F-36-10	4	37800-K03-H01	F-21	11	43410-KWB-600	F-18	6	46500-K03-N30	F-29	6
33705-K03-N31	F-36-10	5	38110-KWW-A41	F-38	10	43431-KWW-640	F-32	5	46513-KZV-Y00	F-29	7
33705-KW7-900	F-36-10	6	38117-KPH-880	F-38	11	43434-ME1-670	F-18	7			
33708-K03-N30ZC	F-23-10	1	38301-GBG-911	F-2	11	43451-KWW-640	F-29	5	(50000)		
33708-K03-N50ZA	F-23-10	1		F-2-1	11	44301-KWW-640	F-14-20	2	50100-K03-N30	F-39	8
33709-K03-N30ZA	F-36-10	7	38306-KJ6-740	F-2	12		F-14-40	1	50301-GN5-902	F-9	3
33714-KL3-620	F-38	9		F-2-1	12	44311-KPH-900	F-14-20	3	50302-GN5-901	F-9	4

Nomor Part	No. Kel.	Ref	Nomor Part	No. Kel.	Ref	Nomor Part	No. Kel.	Ref	Nomor Part	No. Kel.	Ref
50306-GN5-901	F-9	5	52486-GA7-003	F-33	5	77200-K03-N30	F-23	6	88220-KWW-A40	F-4	14
50381-K03-N30	F-23	2	52486-GGC-901	F-33	5	77201-KWB-600	F-23	7	89102-538-000	F-48	2
5038A-K03-N30	F-23	26	53100-K03-N30	F-7	1	77214-KPH-900	F-23	8	89103-538-000	F-48	3
50400-K03-N30	F-23	3	53105-KWW-640	F-7	2	77230-K07-900	F-23	9	8910A-KVY-960	F-48	5
50500-KWW-640	F-31	1	53107-KW7-930	F-7	3	77234-GN2-000	F-23	10	89216-KVY-960	F-48	4
50512-KWW-620	F-31	2	53108-KR3-770	F-7	4	77236-GW0-000	F-23	11			
50523-KWB-920	F-31	3	53125-KWW-640	F-7	5	77240-KTM-851	F-23	12			
50524-397-000	F-31	4	5312A-KWW-A80	F-7	20				(90000)		
50530-KWW-640	F-31	5	53140-K03-N30	F-4	8				90002-KWB-600	E-2	8
50610-KWW-E00	F-30	1	53166-KWB-600	F-4	9	(80000)			9001A-KWC-900	E-1	6
50661-KWB-600	F-30	2	53167-K03-N30	F-4	10	8010A-K03-N30ZA	F-34	1	90031-KWB-600	E-15	5
50710-KWB-600	F-30	3	53168-K03-N30	F-4	11	80124-KPH-700	F-34	2	90050-KWB-601	E-8	13
50711-KBP-900	F-30	4	53175-KRS-T80	F-5	12	8015A-K03-N30ZA	F-34	3	90050-KWW-742	E-8-1	11
50712-KBP-900	F-30	5	53200-KWW-A80	F-9	14	80160-K03-N30	F-34	4	90071-171-010	E-19	16
50715-K03-N50	F-30	6	53205-K03-N30ZA	F-7	6	81110-KYZ-900	F-44	5	90081-035-000	E-4	13
50715-KE8-001	F-30	7	53206-K03-N30ZA	F-7	7	81250-KWW-640	F-23	13	90082-KWW-740	E-4	14
50716-K03-N50	F-30	8	53209-GAH-000	F-1	6	81253-KPH-900	F-23	14	90084-K03-N30	E-10	5
51400-KWW-A81	F-11	1	5320A-KWW-A80	F-9	15	8125A-KWW-A80	F-23	25	90085-KTC-920	E-9	5
51400-KWW-A92	F-11	1	53212-GN5-901	F-9	7	81312-KPH-900	F-10	5	9008A-KFL-850	E-7	20
51401-KWW-641	F-11	2	53214-GN5-900	F-9	8	83551-376-001	F-7	9	90101-KZL-930	F-1	7
51401-KWW-662	F-11	2	53216-GN5-830	F-9	9	83551-GE2-000	F-23-10	13	90102-KGH-900	F-5	13
51410-KWW-641	F-11	3	53219-KWW-A80	F-9	10				90102-KWW-640	F-7	11
51410-KWW-662	F-11	3	53220-GN5-900	F-9	11	83601-MN5-000	F-39	11	90105-KGH-901	F-14-20	14
51412-GN5-901	F-11	4				83642-171-000	F-48	1	90105-KGH-901	F-14-40	11
51412-KWB-601	F-11	5	(60000)			86150-KYS-940	F-7	10	90105-KPH-901	F-23	15
51412-KWW-662	F-11	4	61100-K03-N30ZF	F-10	3	86531-KYZ-710ZA	F-50	3	90106-GFM-900	F-38	15
51413-KWW-662	F-11	5	61200-KWW-640	F-10	4	871X0-K03-N30ZAL	F-50	1	90107-KGH-600	F-23-10	14
51414-KWW-662	F-11	6	64220-K03-N30	F-39	9	871X0-K03-N30ZAR	F-50	2		F-44	6
51420-KWW-A81	F-11	7	64220-K03-N30	F-39	9	871X0-K03-N30ZBL	F-50	1	90108-223-000	F-31	6
51420-KWW-A92	F-11	7	64310-K03-N30ZA	F-44	2	871X0-K03-N30ZBR	F-50	2	90109-KWW-641	F-2	14
51425-GN5-901	F-11	8	64311-K03-N30	F-23-10	2	871X0-K03-N30ZCL	F-50	1		F-2-1	14
51425-KWW-662	F-11	8	64312-KWW-640	F-23-10	3	871X0-K03-N30ZCR	F-50	2	90110-KWW-641	F-2	15
51437-KWB-601	F-11	9	64315-KWW-660	F-39	10	871X0-K03-N30ZDL	F-50	1		F-2-1	15
51437-KWW-662	F-11	9	64325-K03-N30ZC	F-23-10	4	871X0-K03-N30ZDR	F-50	2	90111-187-000	F-32	9
51454-KEV-881	F-11	10	64325-K03-N50ZA	F-23-10	4	871X0-K03-N40ZAL	F-50	1	90113-KTA-920	F-27	8
51454-KWW-662	F-11	11	64330-K03-N50ZA	F-23-10	5	871X0-K03-N40ZAR	F-50	2	90113-KYJ-710	F-27	8
51456-KPH-901	F-11	12	64340-K03-N30ZA	F-23-10	6	871X0-K03-N40ZBL	F-50	1	90114-KGH-900	F-5	14
51466-065-901	F-11	13	64340-K03-N30ZC	F-23-10	5	871X0-K03-N40ZBR	F-50	2	90115-KW7-900	F-23	16
51466-KWW-662	F-11	13	64410-K03-N30ZC	F-23-10	11	871X0-K03-N40ZCL	F-50	1		F-34	6
51470-KWW-662	F-11	14	64420-K03-N30ZC	F-23-10	12	871X0-K03-N40ZCR	F-50	2		F-44	7
51470-KWW-A01	F-11	14	64431-KVR-C00	F-35-10	8	871X0-K03-N40ZDL	F-50	1	90116-KV3-702	F-11	18
51490-KGH-901	F-11	15	64470-K03-N30ZF	F-44	3	871X0-K03-N40ZDR	F-50	2	90116-KVB-900	F-25	11
51490-KWW-662	F-11	15	64470-K03-N50ZA	F-44	3	871X0-K03-N50ZAL	F-50	1		F-34	7
51500-KWW-A81	F-11	16	64475-K03-N30ZF	F-44	4	871X0-K03-N50ZAR	F-50	2		F-39	12
51500-KWW-A92	F-11	16	64475-K03-N50ZA	F-44	4	871X0-K03-N50ZBL	F-50	1	90116-KWW-662	F-11	18
51520-KWW-A81	F-11	17	64500-K03-N30ZA	F-44	1	871X0-K03-N50ZBR	F-50	2	90116-SP0-003	F-23-10	15
51520-KWW-A92	F-11	17	64500-K03-N30ZB	F-44	1	871X0-K03-N50ZCL	F-50	1	90116-SP0-003	F-44	8
52101-KWB-920	F-32	6	64500-K03-N30ZC	F-44	1	871X0-K03-N50ZCR	F-50	2	90122-KWB-600	F-32	10
5210B-KWW-A80	F-32	8	64500-K03-N30ZD	F-44	1	87505-KWW-A80	F-49	1	90128-KWB-600	F-19-10	16
52170-KWW-C00	F-32	7	64521-MN5-000	F-7	8	87509-KWW-A40	F-49	2		F-19-30	13
52400-KWW-A82	F-33	1	64560-K03-N30ZA	F-23-10	9	87560-K03-N30	F-49	3	90131-KPH-881	F-12	15
52400-KWW-A93	F-33	1	64565-K03-N30ZA	F-23-10	10	87586-KTM-780	F-49	4	90131-KWB-600	F-30	9
52485-GGC-901	F-33	2				88110-KWW-A40	F-4	17	90136-K07-900	F-30	10
52485-KVY-901	F-33	3	(70000)			88113-KWW-A00	F-4	12	90136-KWB-600	F-30	11
52485-KWW-662	F-33	4	75581-GN8-920	F-23	4	88120-KWW-A40	F-4	18	90145-GAZ-981	F-5	15
			77115-KWW-640	F-23	5	88210-KWW-A40	F-4	13	90164-028-000	F-39	13



# INDEKS NOMOR PART

Nomor Part	No. Kel.	Ref	Nomor Part	No. Kel.	Ref	Nomor Part	No. Kel.	Ref	Nomor Part	No. Kel.	Ref
90191-KWB-600	F-7	12	90485-040-001	E-6	12						
90201-GCC-000	E-2	9	90501-KPH-880	F-7	14	91054-K03-N41	F-19-30	18	93903-25510	F-44	14
90206-001-000	E-3	12	90501-KST-920	F-23-10	17		F-19-10	21	93903-34310	F-25	12
90231-087-010	E-7	21	90501-KWW-640	F-33	6	91101-GB2-001	F-19-30	18	93903-35220	F-23-10	21
90231-198-000	E-8	14	90502-KPH-900	F-23	17	91104-K03-H12	E-7	29	93903-35220	F-35-10	9
	E-8-1	12	90503-KBP-900	F-10	7	91202-KRS-971	E-7	29	93911-24310	F-35-10	10
90301-473-003	E-23	10	90505-425-000	F-18	14	91204-K03-H11	E-6	13	94001-06000-0S	F-18	16
90301-K03-N30	F-10	6	90505-KPH-880	F-7	15	91208-KWB-601	E-17	27		F-19-10	23
90301-KGH-901	F-18	11	90543-MV9-671	E-1	4	91251-KGH-902	E-15	8		F-19-30	20
90301-KWB-600	F-27	9	90544-283-000	F-11	19		F-19-30	19	94001-06070-0S	F-23	19
90302-KBP-900	F-18	12	90544-KF0-000	F-11	19	91251-KPH-901	F-19-10	22		F-18	17
	F-19-10	17	90544-KRF-H71	E-4	18		F-14-20	17		F-32	13
	F-19-30	14	90545-300-000	F-11	19	91251-KWB-601	F-14-40	14	94002-10000-0S	F-31	7
90302-KWW-A00	F-23-10	16	90601-459-000	F-5	16		F-14-20	18	94021-10000-1S	F-33	7
	F-39	14	90601-KAF-003	E-17	25	91256-KK3-840	F-14-40	15	94030-08000	E-6	16
	F-44	9	90601-KRM-840	F-29	8		F-2	16	94050-0600	F-21	13
	F-36-10	15	90603-P0X-000	E-17	26		F-2-1	16		F-5	20
90304-KGH-901	F-7	13	90605-166-720	E-7	27	91301-GGL-J02	E-23	12	94050-08000	F-27	10
90306-KGH-902	F-14-20	15	90605-200-001	E-7	28	91303-001-010	E-6	14	94050-10001	E-11	5
	F-14-40	12	90605-KWW-742	E-20	10	91304-KPH-700	E-2	12	94050-10080	F-39	16
	F-18	13	90651-MA5-672	E-7	28	91307-035-001	E-6	15	94101-05000	F-29	10
90309-KPH-971	F-32	11	90661-KPH-701	F-5	17	91308-KVR-C00	E-10	6	94101-06000	F-30	12
90309-KPH-971	F-19-10	18	90677-KAN-T00	E-23	11	91309-KEE-630	E-13	6	94101-08000	F-32	14
90314-KVR-600	F-19-30	15		F-23	18	91356-GM0-003	F-11	20	94101-12000	F-32	15
90401-GB2-000	F-4	15		F-34	8	91356-KWW-662	F-11	20	94103-06000	F-36-10	13
90401-KWW-742	E-7	22	90701-KFM-901	F-44	10	91422-KVB-900	F-44	11	94103-08000	F-27	11
90402-KWW-740	E-7	22		E-1	5	91509-GE2-760	F-7	16	94111-10000	F-32	16
90403-KN6-931	E-2	10		E-2	11		F-23-10	18	94201-16150	F-30	13
90403-KPH-901	E-5	5	90703-HC4-000	E-17	28	92101-06010	E-17	28	94201-20150	F-18	18
90404-KWW-740	E-15	9	90741-003-010	E-15	7	92101-06020-1A	F-29	9		F-29	11
90406-KWW-742	E-8	15	91001-K03-N31	E-16	6	92800-12000	E-15	9		F-32	17
90407-259-000	E-4	15	91001-K03-N32	E-16	7	92811-10001	F-18	15	94201-30300	F-31	8
90407-KWW-740	E-8-1	13	91011-KWW-741	E-9	6	92812-10000	F-32	12	94301-08141	E-6	17
90412-187-001	E-15	6	91051-K03-H32	E-2	10	92900-08032-1E	E-2	13	94301-08141	E-10	7
90412-KPH-901	E-17	16	91052-K03-N41	F-14-40	13	93101-KWB-8A0	E-15	10	94510-16001	E-20	11
90431-GN5-910	E-17	17		F-14-20	16	93404-06012-00	E-2	14	95002-41300-08	F-25	13
90432-086-000	E-7	23		F-19-10	19	93404-06012-08	F-21	12	95002-80001	F-25	14
90433-KWB-601	E-7	24		F-19-30	16	93500-05010-0A	F-34	9	95014-71102	F-31	9
90433-KWW-742	E-7	25	91052-K24-901	E-14	6	93500-05025-0G	F-4	16	95014-72102	F-31	10
90443-MB0-000	E-5	4		F-5	18	93600-04012-1G	F-7	17	95014-73100	F-29	12
90451-KGH-901	E-7	26	91052-K24-903	F-19-10	19	93891-04012-07	F-7	18	95015-32001	F-29	13
90452-413-001	E-20	8		F-19-30	16	93891-04016-08	F-7	18	95015-42000	F-29	14
90452-GB4-771	E-17	19		F-14-20	16	93892-04006-08	E-13	7	95701-06012-00	E-17	29
90454-107-002	E-17	20	91053-K03-H02	E-23	13	93892-05012-18	E-23	13		F-23	20
90455-GB2-000	E-20	9		E-13	8	93892-05016-08	E-13	8		F-36-10	14
90455-KWW-742	F-19-30	16		F-5	19	93893-04012-17	F-5	19	95701-06014-0	F-38	16
90461-035-003	F-19-10	20		F-36-10	11	93901-24480	F-23-10	19	95701-06016-00	F-38	17
90461-459-010	F-19-30	17	91053-K03-N41	F-23-10	19	93903-24310	F-44	12	95701-06018-01	E-4	19
90461-KWB-600	F-19-10	21	91053-K03-N41	F-19-30	17		F-23-10	20		E-15	11
90462-KWW-740	F-19-10	21	91054-K03-H01	F-34	10	93903-24380	F-36-10	12	95701-06020-00	E-8	17
	F-19-30	18		F-39	15		F-36-10	12		E-8-1	15
	E-8	16	91054-K03-H02	F-44	13		F-39	15	95701-06022-01	E-2	15
	E-8-1	14		F-7	19	93903-24481	F-44	13		F-5	21
90463-ML7-000	E-4	16	91054-K03-H03	F-2	17	93903-25310	F-2	17	95701-06025-00	F-29	15
90465-KWB-600	E-4	17	91054-K03-H04	F-2-1	17		F-2-1	17	95701-06028-01	E-23	14
90475-KWB-600									95701-06035-00	F-18	19

# INDEXS NOMOR PART

Nomor Part	No. Kel.	Ref	Nomor Part	No. Kel.	Ref	Nomor Part	No. Kel.	Ref	Nomor Part	No. Kel.	Ref
95701-08012-01	F-32	18									
95701-08014-00	F-23	21									
95701-08016-00	F-27	12									
95701-08018-01	F-30	14									
95701-08025-00	E-4	20									
95701-08045-00	F-27	13									
95801-10035-00	F-33	8									
95801-10045-00	F-9	12									
95801-10110-08	F-39	17									
96001-06012-01	F-10	8									
96001-06014-00	F-10	9									
96001-06016-00	E-11	6									
	E-14	7									
96001-06018-00	E-23	15									
96001-06020-00	F-23-10	22									
96001-06022-00	E-11	7									
	E-14	8									
96001-06025-00	E-10	8									
	F-10	10									
96001-06030-00	F-23	22									
96001-06032-00	E-13	9									
96001-06035-00	E-10	9									
96001-06040-00	E-6	18									
96001-06060-01	E-15	12									
96001-06075-01	E-15	13									
96001-06100-00	E-2	16									
96100-62030-01	E-17	32									
96220-30100	E-19	17									
98200-41001	F-23	23									
98200-41001	F-38	18									
98200-41501	F-38	19									
	F-23	24									
HB6001	E-17	30									
HB6200	E-8	18									
	E-8-1	16									
HB6201	E-17	31									

# INDEKS NAMA PART

Nama Part	No. Kel.	Ref	Nama Part	No. Kel.	Ref	Nama Part	No. Kel.	Ref
(A)			BOLT, CLUTCH ADJUSTING	E-6	10	BOLT, HEX., 6X22	F-38	15
ADJUSTER R, CHAIN ASSY.	F-18	20	BOLT, DRAIN PLUG, 12MM	E-15	9	BOLT, KNOCK, 6MM	E-19	16
	F-19-10	26	BOLT, FLANGE, 10X110	F-39	17	BOLT, OIL, 10X22	F-5	15
ADJUSTER R, CHAIN KIT ASSY.	F-19-30	21	BOLT, FLANGE, 10X35	F-33	8	BOLT, PIN	F-12	6
ADJUSTER, R. CHAIN	F-18	2	BOLT, FLANGE, 10X45	F-9	12	BOLT, SEALING, 14MM	E-4	13
	F-19-10	2	BOLT, FLANGE, 10X48	F-7	11	BOLT, SEAT HINGE	F-23	15
	F-19-30	2	BOLT, FLANGE, 5X12	E-2	8	BOLT, SOCKET, 5X8	F-39	4
ARM ASSY., IN VALVE ROCKER	E-3	13	BOLT, FLANGE, 6MM	F-25	11	BOLT, SOCKET, 6X14	E-9	5
ARM ASSY., KICK STARTER	F-29	2		F-32	9	BOLT, SOCKET, 8MM(CU)	F-11	
ARM COMP., CAM CHAIN TENSIONER	E-4	3		F-34	7		F-11	18
ARM COMP., GEARSHIFT	E-19	10		F-39	12	BOLT, SOCKET, 8X32	F-30	11
ARM COMP., SHIFT DRUM STOPPER	E-19	7	BOLT, FLANGE, 6X10	F-5	13	BOLT, SOCKET, 8X50	F-30	10
ARM, RR. BRAKE	F-18	6	BOLT, FLANGE, 6X100	E-2	16	BOLT, SPECIAL FLANGE, 5X16	E-8-1	11
ARM, RR. BRAKE STOPPER	F-32	5	BOLT, FLANGE, 6X12	E-17	29	BOLT, SPECIAL FLANGE, 5X8	E-7	20
AXLE, FR. WHEEL	F-14-20	2		F-10	8	BOLT, SPECIAL FLANGE, 6X16	E-8	13
	F-14-40	1		F-23	20	BOLT, STUD, 7X180.5	E-15	5
	F-19-10	4		F-36-10	14	BOLT, STUD, 8X18	F-19-10	16
	F-19-30	4	BOLT, FLANGE, 6X14	F-10	9	BOLT, STUD, 8X18	F-19-30	13
				F-38	16	BOLT, STUD, 8X32	E-2	13
(B)			BOLT, FLANGE, 6X16	E-11	6	BOLT, SWINGARM PIVOT	F-32	6
BAG, OWNERS MANUAL	F-48	1		E-14	7	BOLT, TORX, 8X25	F-12	15
BALL SET, STEEL, #6X23	F-9	1		F-38	17	BOLT, WASHER, 8X22	E-4	14
BALL SET, STEEL, #6X29	F-9	2	BOLT, FLANGE, 6X18	E-4	19	BOLT-WASHER, 6X12	E-2	14
BAND B1, WIRE	F-38	7		E-15	11		F-21	12
BAND(ECU)	F-34	2		E-23	15		F-34	9
BAND, CONNECTING TUBE(42)	F-25	10	BOLT, FLANGE, 6X20	E-8	17	BOOT B	F-12	8
BAR COMP., SIDE STAND	F-31	5		E-8-1	15	BOOT COMP.	F-5	4
BAR COMP., STEP	F-30	1		F-23-10	22	BOOT, PIN BUSH(NI)	F-12	7
BAR, L. PILLION STEP	F-30	5	BOLT, FLANGE, 6X22	E-2	15	BOX ASSY., LUGGAGE	F-23	25
BAR, R. PILLION STEP	F-30	4		E-11	7	BOX ASSY., SPEEDOMETER GEAR	F-14-20	10
BASE COMP., TAILLIGHT	F-36-10	4		E-14	8		F-14-40	7
BATTERY(GTZ4V)(GS)	F-23	1		F-5	21	BOX, LUGGAGE	F-23	13
BATTERY(YTZ4V)(YU)	F-23		BOLT, FLANGE, 6X25	E-10	8	BRACKET SUB ASSY., FR.	F-12	14
BEARING, NEEDLE, 21X27X18(NT)	E-9	6		F-10	10	BRACKET, FR. NUMBER PLATE	F-44	5
BEARING, RADIAL BALL(6201U L)(FK)	F-14-20			F-29	15	BRACKET, FR. TOP COVER	F-39	9
	F-19-10		BOLT, FLANGE, 6X28	E-23	14	BRACKET, MUFFLER	F-32	1
	F-19-30		BOLT, FLANGE, 6X30	F-23	22	BRUSH SET	E-13	4
BEARING, RADIAL BALL, 6001	E-17	30	BOLT, FLANGE, 6X32	E-13	9	BULB, HEADLIGHT(ST)(12V 32/32W)	F-1	5
BEARING, RADIAL BALL, 6200	E-8	18	BOLT, FLANGE, 6X35	E-10	9	BULB, TAILLIGHT(12V 18/5W)(ST)	F-36-10	10
	E-8-1	16		F-18	19	BULB, WEDGE BASE(T10)(12V 1,7W)	F-2	1
BEARING, RADIAL BALL, 6201	E-17	31	BOLT, FLANGE, 6X40	E-6	18		F-2-1	1
BEARING, RADIAL BALL, 6201UU(NK)	F-14-40	13	BOLT, FLANGE, 6X60	E-15	12		F-2	1
BEARING, RADIAL BALL, 6203	E-17	32	BOLT, FLANGE, 6X75	E-15	13		F-2-1	1
BEARING, RADIAL BALL, 63/22 (NK)	E-16	7	BOLT, FLANGE, 8X12	F-32	18	BULB, WEDGE BASE(T10)(12V 3,4W)	F-2	2
	E-16	7	BOLT, FLANGE, 8X14	F-23	21		F-2-1	2
BEARING, RADIAL BALL,(6201UU L)	F-14-40		BOLT, FLANGE, 8X16	F-27	12		F-35-10	7
BODY COMP., FRAME	F-39	8	BOLT, FLANGE, 8X18	F-30	14		F-2	2
BODY SET	E-23	5	BOLT, FLANGE, 8X25	E-4	20		F-2-1	2
BOLT A, BRAKE STOPPER	F-18	15	BOLT, FLANGE, 8X45	F-27	13	BULB, WINKER(12V 10W)(AMBER)(ST)	F-35-10	6
BOLT A, STOPPER ARM	F-32	12	BOLT, FR. FORK(CU)	F-11	11		F-36-10	9
BOLT HEAD COVER ASSY	E-1	6	BOLT, HANDLE LEVER PIVOT	F-5	14	BUSH A, RUBBER(CU)	F-33	4
BOLT, ADJUSTING	F-1	7	BOLT, HEX., 6X10	E-17	28	BUSH, 15MM	E-17	3
BOLT, BRAKE DISK, 8X24	F-14-20	14	BOLT, HEX., 6X14	E-15	10	BUSH, GUIDE(CU)	F-11	6
	F-14-40	11	BOLT, HEX., 6X20	F-29	9	BUSH, RUBBER UPPER(BAWAH)	F-33	2

# INDEKS NAMA PART

Nama Part	No. Kel.	Ref	Nama Part	No. Kel.	Ref	Nama Part	No. Kel.	Ref
BUSH, RUBBER(SW)	F-33	3	CLIP, PIPE	E-23	11	COVER, L. CENTER SIDE	F-23-10	5
(C)			CLIP, PISTON PIN, 13MM	E-6	4	COVER, L. CRANKCASE	E-10	1
CABLE ASSY., SPEEDOMETER	F-2			E-16	5	COVER, L. FR. LOWER	F-44	4
	F-2-1	13	CLIP, SWITCH COVER	F-29	8	COVER, MAIN PIPE	F-44	2
	F-2	13	CLIP, TUBE(C12)	F-25	14	COVER, MUFFLER	F-27	5
	F-2-1	13	CLIP, VALVE GUIDE	E-2	3	COVER, OIL FILTER	E-7	1
CABLE COMP. A, THROTTLE	F-4	1	CLUTCH ASSY., ONE WAY(EX)	E-9	2	COVER, R. BODY LOWER	F-23-10	9
CABLE COMP. B, THROTTLE	F-4	3		E-9	2	COVER, R. BODY(WL)	F-23-10	11
CALIPER SUB ASSY., R. FR.(NI)	F-12	13	CLUTCH, LIFTER ASSY.	E-6	19	COVER, R. CENTER SIDE	F-23-10	4
CAM, RR. BRAKE	F-18	5	COIL COMP., IGNITION	F-38	1	COVER, R. FR. LOWER	F-44	3
CAMSHAFT COMP.	E-3	2	COLLAR A, HANDLE SETTING	F-7	14	COVER, TAIL	F-23-10	1
CAP ASSY., NOISE SUPPRESSOR	F-38	3	COLLAR B, HANDLE SETTING	F-7	15	COVER, TAIL LOWER	F-36-10	7
CAP ASSY., NOISE SUPPRESSOR(NG)	F-38		COLLAR, 19.1X30X4	E-7	19	CRANKCASE COMP., L.	E-15	2
CAP, 14MM	E-10	5	COLLAR, 6.2X20	F-23	17	CRANKCASE COMP., R.	E-15	1
CAP, BLEEDER	F-12	4	COLLAR, CAM CHAIN TENSIONER	E-4	5	CRANKSHAFT, ASSY	E-16	8
CAP, CHANGE SWITCH CONTACT	E-19	14	COLLAR, CLUTCH OUTER	E-8	4	CUSHION ASSY., RR.(CU)	F-33	
CAP, DUMMY(4P)(RED)	F-38	8		E-8-1	4	CUSHION ASSY., RR.(SW)	F-33	1
CAP, FUEL FILLER	F-21	9	COLLAR, FR. AXLE DISTANCE	F-14-20	4	CYLINDER COMP.	E-5	1
CAP, LOCK NUT	F-4	12		F-14-40	3	CYLINDER SET, MASTER	F-5	11
CAP, MASTER CYLINDER	F-5	7	COLLAR, FR. FENDER	F-10	5	CYLINDER SUB ASSY., FR. BRAKE	F-5	5
CASE COMP., L. BOTTOM(CU)	F-11		COLLAR, FR. WHEEL SIDE	F-14-20	3			
CASE COMP., L. FR. BOTTOM(SW)	F-11	17		F-14-40	2	(D)		
CASE COMP., R. FR. BOTTOM(CU)	F-11		COLLAR, HORN SETTING	F-38	11	DAMPER SET, WHEEL	F-19-10	1
CASE COMP., R. FR. BOTTOM(SW)	F-11	7	COLLAR, KICK SPRING	E-20	5		F-19-30	1
CASE COMP., UNDER	F-2	6	COLLAR, LOCK PLATE	E-17	13	DIAPHRAGM	F-5	9
CASE COMP., UNDER	F-2-1	6	COLLAR, MAIN SIDE COVER	F-10	7	DISK B, CLUTCH FRICTION	E-8	7
CASE SUB ASSY., AIR CLEANER	F-25	5	COLLAR, MUFFLER MOUNTING	F-27	7	DISK, CLUTCH FRICTION(EX)	E-8-1	6
CASE, DRIVE CHAIN	F-32	2	COLLAR, RR. AXLE DISTANCE	F-19-10	8		E-8	6
CATCH COMP., SEAT	F-23	9		F-19-30	8	DISK, FR. BRAKE(SS)	F-14-20	13
CENTER, CLUTCH(EX)	E-8-1	5	COLLAR, RR. BRAKE PANEL SIDE	F-18	3		F-14-40	10
	E-8	5	COLLAR, RR. WHEEL SIDE	F-19-10	6		F-14-20	
CHAIN, CAM(90L)(FS)	E-4	2		F-19-30	6		F-14-40	
CHAIN, DRIVE(EL)(420SL-104RJ)	F-32		COLLAR, RUBBER BUSH UPPER(CU)	F-33		DOWEL PIN, 10X14	E-15	7
CHAIN, DRIVE(FS)	F-32	3	COLLAR, RUBBER BUSH(SW)	F-33	5	DOWEL PIN, 8X14	E-6	17
CHAIN, DRIVE(KM)(420JB-104)	F-32		CONTACT ASSY., CHANGE SWITCH(TD)	E-15	4		E-10	7
CIRCLIP	F-5	17	CORD, CLAMP	F-35-10	2	DOWEL PIN, SPECIAL, 8X14	E-2	11
CIRCLIP, 17MM	E-17	26	CORD, HEADLIGHT	F-1	3		E-1	5
CIRCLIP, 20MM	E-17	25	COTTER, VALVE	E-3	10		E-5	5
CIRCLIP, 7MM(EX)	E-7	28	COUNTERSHAFT	E-17	2	DRIVER, SCREW(NO.2 + -)	F-48	2
	E-7	28	COVER BATTERY ASSY.	F-23	26	DRUM, ASSY GEAR SHIFT	E-19	18
CIRCLIP, EXTERNAL, 16MM	E-20	11	COVER COMP., BATTERY	F-23	2	DUST SEAL	F-21	6
CIRCLIP, INTERNAL, 45MM(EX)	E-7	26	COVER COMP., CYLINDER HEAD	E-1	1	DUST SEAL, 21X37X7(AR)	F-14-20	17
	E-7	26	COVER COMP., L. RR.	E-10	3		F-14-40	14
CLAMP	F-2-1	7	COVER COMP., R. CRANKCASE	E-6	1	DUST SEAL, 27X40X4.5(AR)	F-19-10	22
	F-2	7	COVER COMP., RR. HANDLE	F-7	7		F-19-30	19
CLAMP, TUBE(D13)	F-25	13	COVER FR. HANDLE(WL)	F-7	6	DUST SEAL, 42X54X7(AR)	F-14-20	18
CLAMPER A, OIL TEMP SENSOR	E-10	2	COVER FR. TOP	F-44	1		F-14-40	15
CLAMPER A, OIL TEMP SENSOR CORD	E-6	2	COVER SUB ASSY., AIR CLEANER	F-25	8	DUST SEAL, BRAKE CAM	F-18	9
CLAMPER B, BRAKE HOSE	F-5	3	COVER, CENTER	F-23-10	6	DUST SEAL, STEERING HEAD	F-9	8
CLAMPER, BRAKE HOSE	F-10	1	COVER, COMBINATION & LOCK SWITCH	F-39	10			
CLIP, BUMPER SEAL	F-23-10	15	COVER, FUEL PUMP	F-21	8	(E)		
	F-44	8	COVER, KEY SET	F-34	4	ELEMENT COMP., AIR CLEANER	F-25	2
CLIP, HEADLIGHT	F-1	6	COVER, L. BODY LOWER	F-23-10	10	EMBLEM, PRODUCT	F-7	10
			COVER, L. BODY(WL)	F-23-10	12			

# INDEKS NAMA PART

Nama Part	No. Kel.	Ref	Nama Part	No. Kel.	Ref	Nama Part	No. Kel.	Ref
(F)						(M)		
FENDER A, FR.	F-10	3	GROMMET, SIDE COVER	F-39	11	MAINSHAFT(13T)	E-17	1
FENDER B, FR.	F-10	4	GUIDE COMP., BRAKE CABLE	F-10	2	MARK (FI)	F-50	3
FENDER RR.	F-34	1	GUIDE, CLUTCH OUTER	E-8	3	MARK, DRIVE CAUTION	F-49	3
FENDER, RR. INNER	F-34	3	GUIDE, VALVE(O.S.)	E-8-1	3	METER COMP., SPEED & FUEL	F-2	4
FILTER SET	F-21	3		E-2	2		F-2-1	4
FLANGE SUB ASSY., FINAL DRIVEN	F-19-10	7	(H)			MIRROR ASSY., L. BACK	F-4	18
	F-19-30	7	HARNESS, WIRE	F-38	5	MIRROR ASSY., R. BACK	F-4	17
FLYWHEEL COMP.(DS)	E-11	1	HEAD COMP., CYLINDER	E-2	1	MIRROR COMP., L.	F-4	14
	E-11	2	HEAD, CAM CHAIN TENSIONER PUSH ROD	E-4	8	MIRROR COMP., R.	F-4	13
FORK ASSY., L. FR.(CU)	F-11	16	HEADLIGHT UNIT	F-1	1	MOTOR UNIT, STARTER	E-13	3
	F-11	1	HINGE, SEAT	F-23	7	MUFFLER COMP., EX.	F-27	3
FORK ASSY., R. FR.(CU)	F-11	1	HOLDER, L. PILLION STEP	F-30	8	(N)		
	F-11	1	HOLDER, MASTER CYLINDER	F-5	8	NUT B, BRAKE ROD ADJUSTING	F-29	14
FUEL UNIT(NS)	F-21	11	HOLDER, R. PILLION STEP	F-30	6	NUT B, LOCK, 14MM	E-8	14
FUSE, MINI(10A)	F-23	23	HOOK, MAIN STAND SPRING	F-31	3	NUT B, LOCK, 14MM	E-8-1	12
	F-38	18	HORN COMP.(HIGH)	F-38	10	NUT, ADJUST	F-1	4
FUSE, MINI(15A)	F-23	24	HOSE ASSY., BREATHER	F-25	15	NUT, CAP, 10MM	F-33	7
	F-38	19	HOSE COMP., FR. BRAKE	F-5	2	NUT, CLIP, 4MM	F-7	8
(G)			HOSE COMP., FUEL FEED	E-23	9	NUT, CLIP, 5MM	F-23	18
GASKET, CYLINDER	E-5	2	HOSE, BREATHER	F-25	1		F-34	8
GASKET, CYLINDER HEAD	E-2	4	HOUSING, FR. THROTTLE	F-4	10		F-44	10
GASKET, EX. PIPE	F-27	1	HOUSING, RR. THROTTLE	F-4	11	NUT, FLANGE, 10MM	E-11	5
GASKET, HEAD COVER	E-1	2	HUB RR.	F-19-10	9		F-39	16
GASKET, L. CRANKCASE COVER	E-10	4	HUB SUB ASSY., FR.	F-14-20	5	NUT, FLANGE, 6MM	F-5	20
GASKET, OIL FILTER	E-7	2	(I)				F-21	13
GASKET, OIL PUMP BODY	E-14	2	INDICATOR, FR. BRAKE(RR.)	F-18	10	NUT, FLANGE, 8MM	F-27	9
GASKET, R. CRANKCASE COVER	E-6	3	INJECTOR ASSY., FUEL	E-23	6		F-27	10
GAUGE ASSY., OIL LEVEL	E-6	20	INNER COMP., ONE-WAY CLUTCH(EX)	E-7	6	NUT, HEX., 10MM	F-31	7
GEAR COMP., PRIMARY DRIVE (EX)	E-7	30		E-7	6	NUT, HEX., 6MM	F-18	16
GEAR COMP., PRIMARY DRIVE(FC)	E-7	14	(J)				F-19-10	23
GEAR COMP., STARTER DRIVEN	E-9	1	JOINT B, BRAKE ARM	F-29	13		F-19-30	20
GEAR COMP., STARTER REDUCTION(55T/14T)	E-9	3	JOINT COMP., INJECTOR	E-23	8	NUT, HEX., 7MM	F-23	19
GEAR, COUNTERSHAFT FIRST(34T)	E-17	4	(K)				E-2	9
GEAR, COUNTERSHAFT FOURTH(22T)	E-17	10	KEY SET	F-39	1	NUT, HEX., 8MM	E-6	16
GEAR, COUNTERSHAFT SECOND(28T)	E-17	6	KEY SET	F-39	2		F-18	17
GEAR, COUNTERSHAFT THIRD(25T)	E-17	8	KEY, WOODRUFF, 4MM	E-16	6		F-32	13
GEAR, MAINSHAFT FOURTH(24T)	E-17	9	(L)			NUT, LOCK	F-4	15
GEAR, MAINSHAFT SECOND(18T)	E-17	5	LABEL, AIR CLEANER ELEMENT NOTICE	F-49	2	NUT, LOCK, 14MM	E-7	21
GEAR, MAINSHAFT THIRD(22T)	E-17	7	LABEL, FUEL CAUTION	F-49	4	NUT, SPECIAL, 6MM	F-10	6
GEAR, SPEEDOMETER(19T)	F-14-20	11	LABEL, TIRE & DRIVE CHAIN	F-49	1		F-18	12
GEAR, SPEEDOMETER(19T)	F-14-40	8	LENS, L. WINKER	F-36-10	8		F-19-10	17
GEAR, STARTER DRIVEN(55T)(FC)	E-9	1	LENS, R. WINKER	F-36-10	3	NUT, SPRING, 4MM	F-19-30	14
GEAR, STARTER REDUCTION(55T/14T)	E-9	3	LENS, RR. COMBINATION LIGHT	F-36-10	2		F-23-10	16
GLASS	F-2	5	LEVER COMP., CLUTCH	E-6	6		F-39	14
	F-2-1	5	LEVER, R. STEERING HANDLE	F-5	12		F-44	9
GRIP	F-48	3	LIGHT ASSY., RR. COMBINATION	F-36-10	1	NUT, STEERING STEM LOCK	F-36-10	15
GRIP COMP., THROTTLE	F-4	8	LOCK ASSY., SEAT	F-23	12	NUT, TAPPET ADJUSTING	F-9	5
GRIP, L. HANDLE	F-4	9				NUT, U, 10MM	E-3	12
GROMMET, AIR CLEANER CASE	F-23-10	13				NUT, U, 12MM(FJ)	F-7	13
	F-34	5					F-18	13
GROMMET, MAIN PIPE COVER	F-23-10	3					F-32	11
GROMMET, SIDE COVER	F-7	9					F-14-40	12
							F-14-20	15

# INDEKS NAMA PART

Nama Part	No. Kel.	Ref	Nama Part	No. Kel.	Ref	Nama Part	No. Kel.	Ref
NUT, U, 6MM(FJ)	F-18	11	PIPE COMP., FR. FORK(CU)	F-11		RETAINER, FUEL PUMP	F-21	5
NUT, U, 6MM(FU)	E-23	10	PIPE COMP., FR. FORK(SW)	F-11	3	RETAINER, KICK SPINDLE	E-20	4
NUT, U, 8MM(FJ)	F-19-30	15	PIPE COMP., IN.	E-2	5	RETAINER, SPRING(FC)	E-7	16
	F-19-10	18	PIPE COMP., STEERING HANDLE (DISK)	F-7	1	RETAINER, VALVE SPRING	E-3	8
			PIPE, CP	F-1	2	RIM, FR. WHEEL	F-14-20	7
(O)			PIPE, CP	F-35-10	1	RIM, RR. WHEEL(1.60X17)	F-19-10	12
OIL SEAL, 11.6X22X7	E-15	8	PIPE, SEAT(CU)	F-11	14	RING SET, PISTON(0.25)(RK)	E-16	2
OIL SEAL, 13.8X24X5	E-6	13	PIPE, SEAT(SW)	F-11			E-16	2
OIL SEAL, 17X29X5	E-17	27	PISTON	F-12	12	RING SET, PISTON(0.50)(RK)	E-16	2
O-RING	E-13	6	PISTON(0.25)	E-16	3		E-16	2
O-RING	E-23	2	PISTON(0.50)	E-16	3	RING SET, PISTON(0.75)(RK)	E-16	2
O-RING, 10X1.5	F-2	16	PISTON(0.75)	E-16	3		E-16	2
	F-2-1	16	PISTON(1.00)	E-16	3	RING SET, PISTON(1.00)(RK)	E-16	2
O-RING, 13.8X2.5	E-10	6	PISTON(STD.)	E-16	3		E-16	2
O-RING, 15.8X2.4(SW)	F-11	20	PLATE ASSY., REFLECTING	F-2	9	RING SET, PISTON(STD.)(RK)	E-16	2
O-RING, 15.8X2.85(CU)	F-11			F-2-1	9		E-16	2
O-RING, 18X3	E-6	15	PLATE COMP., PRIMARY DRIVE(EX)	E-7	5	RING, BACK UP (SW)	F-11	5
O-RING, 29X2.4	E-2	12		E-7	5	RING, BACK UP(CU)	F-11	
O-RING, 40.5X3(ND)	F-19-30	10	PLATE, CLUTCH	E-8	8	RING, HANDLE WEIGHT SNAP	F-7	4
O-RING, 40.5X3(NO)	F-19-10	11	PLATE, CLUTCH LIFTER	E-8	10	RING, OIL SEAL STOPPER(CU)	F-11	
O-RING, 6.3X2.2	E-23	12		E-8-1	9	RING, OIL SEAL STOPPER(SW)	F-11	13
O-RING, 6.8X1.9	F-21	2	PLATE, CLUTCH LIFTER CAM	E-6	7	RING, PISTON(CU)	F-11	
O-RING, 8MM	E-6	14	PLATE, CLUTCH PRESSURE(EX)	E-8-1	8	RING, PISTON(SW)	F-11	9
O-RING, FUEL PUMP	F-21	7	PLATE, CLUTCH PRESSURE(FC)	E-8	9	RING, SEAL	E-23	7
OUTER ASSY., PRIMARY CLUTCH(EX)	E-7	12	PLATE, CLUTCH SIDE(EX)	E-7	10	RING, STOPPER	F-12	5
	E-7	11		E-7	10	RING, STOPPER(SW)	F-11	12
OUTER COMP., CLUTCH(69T)(EX)	E-8-1	2	PLATE, CLUTCH(EX)	E-8-1	7	ROD COMP., RR. BRAKE	F-29	5
OUTER COMP., CLUTCH(FC)	E-8	2	PLATE, DIAPHRAGM	F-5	10	ROD COMP., TENSIONER PUSH	E-4	7
			PLATE, DRUM LOCK	E-17	15	ROLLER COMP., CAM CHAIN GUIDE	E-4	9
(P)			PLATE, FIXING	E-17	12	ROLLER, 3X10	E-19	17
PACKING	E-13	2	PLATE, GEARSHIFT DRUM STOPPER	E-19	5	ROLLER, 5X8(EX)	E-7	29
PACKING, DRAIN COCK, 12.5X20	E-15	6	PLATE, OIL SEPARATOR	E-8	1	ROLLER, 5X8(FC)	E-7	29
PACKING, FUEL FILLER CAP	F-21	10	PLATE, OIL SEPARATOR	E-8-1	1	ROLLER, CAM CHAIN TENSIONER	E-4	4
PACKING, TAILLIGHT LENS	F-36-10	5	PLATE, OIL STOPPER	E-15	3	ROTOR, OIL PUMP INNER	E-14	3
PAD SET, FR.	F-12	2	PLATE, PILLION STEP SIDE	F-30	7	ROTOR, OIL PUMP OUTER	E-14	4
PANEL COMP., RR. BRAKE	F-18	4	PLUG, SPARK(CPR6EA-9S)(NG)	E-2	6	RUBBER A, TAILLIGHT MOUNTING	F-36-10	6
PEDAL COMP., BRAKE	F-29	6	PLUG, SPARK(U20EPR9S)(DS)	E-2	6	RUBBER B, SEAT SETTING	F-23	8
PEDAL, GEAR CHANGE	F-29	1	PROTECTOR	F-5	6	RUBBER, CLUTCH DAMPER(EX)	E-7	13
PGM-FI UNIT	F-38	14	PUMP ASSY., FUEL	F-21	1	RUBBER, CLUTCH DAMPER(FC)	E-7	13
PIN(FC)	E-7	18	PUMP ASSY., OIL	E-14	1	RUBBER, HANDLE WEIGHT	F-7	3
PIN, GEARSHIFT DRUM	E-19	6	PUSH ROD ASSY., TENSIONER	E-4	21	RUBBER, LUGGAGE BOX MOUNTING	F-23	14
PIN, GEARSHIFT FORK GUIDE	E-19	2				RUBBER, MOUNTING	E-1	4
PIN, GUIDE ROLLER	E-4	10	(R)			RUBBER, MUFFLER MOUNTING	F-27	6
PIN, HANGER	F-12	10	RACE, STEERING BOTTOM BALL	F-9	4	RUBBER, PILLION STEP	F-30	3
PIN, PILLION STEP	F-30	9	RACE, STEERING BOTTOM CONE	F-9	7	RUBBER, PROTECTOR MOUNTING	F-27	4
PIN, PISTON	E-16	4	RACE, STEERING KIT	F-9	13	RUBBER, PROTECTOR PACKING	F-27	2
PIN, SHIFT RETURN SPRING	E-19	13	RACE, STEERING TOP BALL	F-9	3	RUBBER, SEAL	F-23	5
PIN, SPLIT, 1.6X15	F-30	13	RAIL, RR. GRAB	F-23	3	RUBBER, STAND STOPPER	F-31	4
PIN, SPLIT, 2.0X15	F-18	18	RATCHET, STARTER DRIVE	E-20	2	RUBBER, STEP	F-30	2
	F-29	11	RECTIFIER COMP., REGULATE	F-38	4	RUBBER, STOPPER ARM	F-18	7
	F-32	17	RELAY COMP., STARTER	F-38		RUBBER, TAILLIGHT BRACKET	F-38	9
PIN, SPLIT, 3.0X30	F-31	8	RELAY COMP., STARTER(OMRON)	F-38	12	RUBBER, WINKER	F-35-10	8
PINION, KICK STARTER(23T)	E-20	1	RELAY COMP., WINKER(MB)	F-2	11			
PIPE ASSY., INLET	E-23	16		F-2-1	11			



# INDEKS NAMA PART

Nama Part	No. Kel.	Ref	Nama Part	No. Kel.	Ref	Nama Part	No. Kel.	Ref
(S)			SEAL, VALVE STEM(AR)	E-3	1	SPRING, SEAT LOCK	F-23	10
SCREEN, OIL FILTER	E-14	5	SEAT ASSY., DOUBLE	F-23	6	SPRING, SHIFT DRUM STOPPER	E-19	8
SCREW SET	E-23	1	SEAT B, SPRING(SW)	F-11	10	SPRING, SIDE FRICTION(EX)	E-7	9
SCREW, 6X12	F-23-10	14	SEAT, CLUTCH SPRING	E-8	12		E-7	9
SCREW, 6X12	F-44	6	SEAT, VALVE SPRING	E-3	9	SPRING, STOP SWITCH	F-29	4
SCREW, BLEEDER(NI)	F-12	3	SENSOR ASSY., THERMOSTAT OIL	E-5	3	SPRING, SUB GEAR(FC)	E-7	17
SCREW, FLAT, 4X12	F-5	18	SENSOR, OXYGEN(DS)	E-2	7	SPRING, VALVE	E-3	7
SCREW, OVAL, 6X45	F-7	12	SET RING, 20MM	E-20	10	SPRING, VALVE(CH)	E-3	7
SCREW, PAN, 5X10	E-14	6	SET RING, 23MM(FC)	E-7	27	SPRING, VALVE(NJ)	E-3	7
SCREW, PAN, 5X11.5	F-7	16	SET TOOL & BAG	F-48	5	SPROCKET COMP., CAM CHAIN	E-4	11
	F-23-10	18	SHAFT, REDUCTION GEAR	E-9	4	SPROCKET COMP., FINAL DRIVEN	F-19-10	3
SCREW, PAN, 5X25	F-4	16	SHAFT, ROCKER ARM	E-3	4		F-19-30	3
SCREW, PAN, 6X12	F-27	8	SHAFT, RR. BRAKE PIVOT	F-31	2	SPROCKET, CAM(32T)	E-4	1
SCREW, SIDE STAND PIVOT	F-31	6	SHOE SET, BRAKE(NI)	F-18	1	SPROCKET, DRIVE(14T)	E-17	11
SCREW, SPECIAL PAN, 5MM	F-44	11	SLEEVE, RR. WHEEL	F-19-10	5	STAND COMP., MAIN	F-31	1
SCREW, TAPPING, 4X12	F-34	10		F-19-30	5	STATOR COMP.(DS)	E-11	3
	F-23-10	19	SLIDER, CHAIN	F-32	7	STATOR COMP.(MB)	E-11	3
	F-23-10	20	SLIDER, THROTTLE CABLE	F-4	2	STAY, LOWER COVER	F-23-10	2
	F-23-10	21	SOCKET COMP.	F-2	8	STAY, WIRE	E-23	3
	F-36-10	12		F-2-1	8	STEM COMP., STEERING	F-9	14
	F-39	15	SOCKET COMP., WINKER	F-35-10	3	STEM COMP., STEERING ASSY.	F-9	15
	F-44	12	SPACER, IGNITION COIL	F-38	2	STEM SUB ASSY., STEERING	F-9	10
	F-44	13	SPEEDOMETER ASSY.(KPH)	F-2	3	STRIPE L.	F-50	1
	F-35-10	10		F-2-1	3	STRIPE R.	F-50	2
SCREW, TAPPING, 4X14	F-2	14	SPINDLE COMP., GEARSHIFT	E-19	9	SUB CORD, STARTER MOTOR (MB)	E-13	5
	F-2-1	14	SPINDLE, CAM CHAIN GUIDE	E-4	12	SUB GEAR(17T)(FC)	E-7	15
SCREW, TAPPING, 4X16	F-7	19	SPINDLE, KICK STARTER	E-20	3	SUB HARNESS, BATTERY	F-38	6
	F-36-10	11	SPOKE SET	F-14-20	21	SUSPENSION, STARTER RELAY	F-38	
SCREW, TAPPING, 5X12	F-35-10	9		F-19-10	27		F-38	13
SCREW, TAPPING, 5X16	F-2	17	SPRING A, BRAKE ROD	F-29	12		F-2	12
	F-2-1	17	SPRING A, MAIN STAND	F-31	9		F-2-1	12
	F-44	14	SPRING A, SIDE STAND	F-31	10	SWINGARM ASSY., RR.	F-32	8
SCREW, TAPPING, 5X25	F-25	12	SPRING ASSY., RR. BRAKE RETURN	F-29	7	SWITCH ASSY., COMBINATION & LOCK	F-39	3
SCREW, U-LOCK FLAT, 6X12	F-39	13	SPRING, BRAKE SHOE	F-18	8	SWITCH ASSY., FR. STOP	F-5	1
SCREW, VISOR SPECIAL SETTING	F-23	16	SPRING, CAM CHAIN TENSIONER	E-4	6	SWITCH ASSY., RR. STOP	F-29	3
	F-34	6	SPRING, CARBON BRUSH	E-13	1	SWITCH UNIT, DIMMER	F-4	5
	F-44	7	SPRING, CHANGE FRICTION	E-17	14	SWITCH UNIT, HORN(TD)	F-4	6
SCREW-WASHER, 3X22	F-2	10	SPRING, CHANGE SWITCH CONTACT	E-19	15	SWITCH UNIT, STARTER	F-4	4
	F-2-1	10	SPRING, CLUTCH(EX)	E-8-1	10	SWITCH UNIT, WINKER(TD)	F-4	7
SCREW-WASHER, 4X12	F-5	19		E-8	11			
	F-7	17	SPRING, FR. FORK(CU)	F-11		(T)		
SCREW-WASHER, 4X16	F-7	18	SPRING, FR. FORK(SW)	F-11	2	TANK COMP., FUEL	F-21	4
SCREW-WASHER, 4X6	E-13	7	SPRING, FRICTION STARTER GEAR	E-20	6	THREAD COMP., STEERING HEAD TOP	F-9	11
SCREW-WASHER, 5X12	E-23	13	SPRING, GEARSHIFT ARM	E-19	11	THROTTLE BODY ASSY.(GQRS A)	E-23	4
SCREW-WASHER, 5X16	E-13	8	SPRING, GEARSHIFT RETURN	E-19	12	TIRE, FR.(IR)(70/90-17 M/C 38P)	F-14-40	5
SCREW-WASHER, SPECIAL	F-2	15	SPRING, KICK RETURN	E-20	7		F-14-20	8
	F-2-1	15	SPRING, LOCK KEY SETTING	F-23	4		F-14-20	8
SEAL SET, FR. FORK(CU)	F-11		SPRING, LOCK KEY SETTING	F-23	4		F-14-40	
SEAL SET, FR. FORK(SW)	F-11	15	SPRING, ONE WAY RETAINER(FC)	E-7	4	TIRE, RR.(IR)	F-19-10	13
SEAL SET, PISTON	F-12	1	SPRING, ONE-WAY CLUTCH(EX)	E-7	4		F-19-30	11
SEAL, AIR CLEANER CASE	F-25	4	SPRING, PAD	F-12	9	TIRE, RR.(SR)	F-19-10	
SEAL, AIR CLEANER COVER	F-25	3	SPRING, PRIMARY CLUTCH (FC)	E-7	7		F-19-30	
SEAL, DUST(CU)	F-11			E-7	7	TUBE, AIR CLEANER CONNECTING	F-25	9
SEAL, DUST(SW)	F-11	8	SPRING, REBOUND(CU)	F-11	4	TUBE, AIR CLEANER DRAIN	F-25	7
			SPRING, REBOUND(SW)	F-11	4	TUBE, TIRE(SR)(70/90-17 M/C)	F-14-20	9
							F-14-40	6

# INDEKS NAMA PART

Nama Part	No. Kel.	Ref	Nama Part	No. Kel.	Ref	Nama Part	No. Kel.	Ref
TUBE, TIRE(SR) (80/90-17 M/C)	F-19-10	14	WASHER, THRUST, 15MM	E-17	17			
	F-19-30	12	WASHER, THRUST, 17MM	E-8	15			
TUBE, VINYL, 11X15X40	F-25	6		E-8-1	13			
				E-17	20			
(V)			WASHER, THRUST, 20MM	E-17	19			
VALVE, EX.	E-3	6		E-20	9			
VALVE, IN.	E-3	5	WASHER, WAVE	F-12	11			
			WEIGHT A, STEERING HANDLE	F-7	2			
(W)			WEIGHT B, ASSY., STEERING HANDLE	F-7	20			
WASHER B, LOCK	E-7	24	WEIGHT B, STEERING HANDLE	F-7	5			
WASHER(EX)	E-7	22	WEIGHT SET, PRIMARY CLUTCH(EX)	E-7	3			
WASHER, 10X24	E-11	4		E-7	3			
WASHER, 14.1MM	E-8	16	WHEEL FR.	F-14-40	4			
	E-8-1	14	WHEEL RR.	F-19-30	9			
WASHER, 17X23X1.5(EX)	E-7	25	WINKER COMP., L. FR.	F-35-10	5			
WASHER, 17X23X1.5(FC)	E-7	25	WINKER COMP., R. FR.	F-35-10	4			
WASHER, 30X45X0.8 (FC)	E-7	22	WRENCH, SPARK PLUG	F-48	4			
WASHER, 6.2X19X2.3	E-17	16						
WASHER, 7.2X16X2.5	E-2	10						
WASHER, 8.5X26X2.3	E-4	15						
WASHER, 8MM	E-4	17						
	E-6	12						
	F-18	14						
WASHER, CLUTCH SIDE(EX)	E-7	8						
	E-7	8						
WASHER, LOCK	E-7	23						
WASHER, LOCK, 20MM	E-17	24						
WASHER, OIL BOLT	F-5	16						
WASHER, PIVOT BOLT	F-32	10						
WASHER, PLAIN, 10MM	F-33	6						
WASHER, PLAIN, 12MM	F-32	15						
WASHER, PLAIN, 5MM	F-29	10						
WASHER, PLAIN, 6MM	F-30	12						
	F-36-10	13						
WASHER, PLAIN, 8MM	F-27	11						
	F-32	14						
WASHER, SEALING, 10MM	E-5	4						
WASHER, SEALING, 14MM	E-4	18						
WASHER, SEALING, 6.5MM	E-4	16						
WASHER, SEAT LOCK	F-23	11						
WASHER, SEAT MOUNTING, 6MM	F-23-10	17						
WASHER, SPECIAL, 12X23	E-17	18						
WASHER, SPECIAL, 14MM	E-20	8						
WASHER, SPECIAL, 8MM(CU)	F-11							
	F-11	19						
WASHER, SPEEDOMETER GEAR	F-14-20	12						
	F-14-40	9						
WASHER, SPLINE, 17MM	E-17	21						
WASHER, SPLINE, 20MM	E-17	22						
	E-17	23						
WASHER, SPRING, 10MM	F-32	16						
WASHER, STEERING STEM NUT	F-9	9						





# **PT Astra Honda Motor**

## **TECHNICAL SERVICE DIVISION**

Dipublikasikan oleh :  
Honda Motor Co., Ltd.  
Dicetak di Indonesia

ID.TMG.4500.2013.12.13