

97.81K
Sum of VideoGames

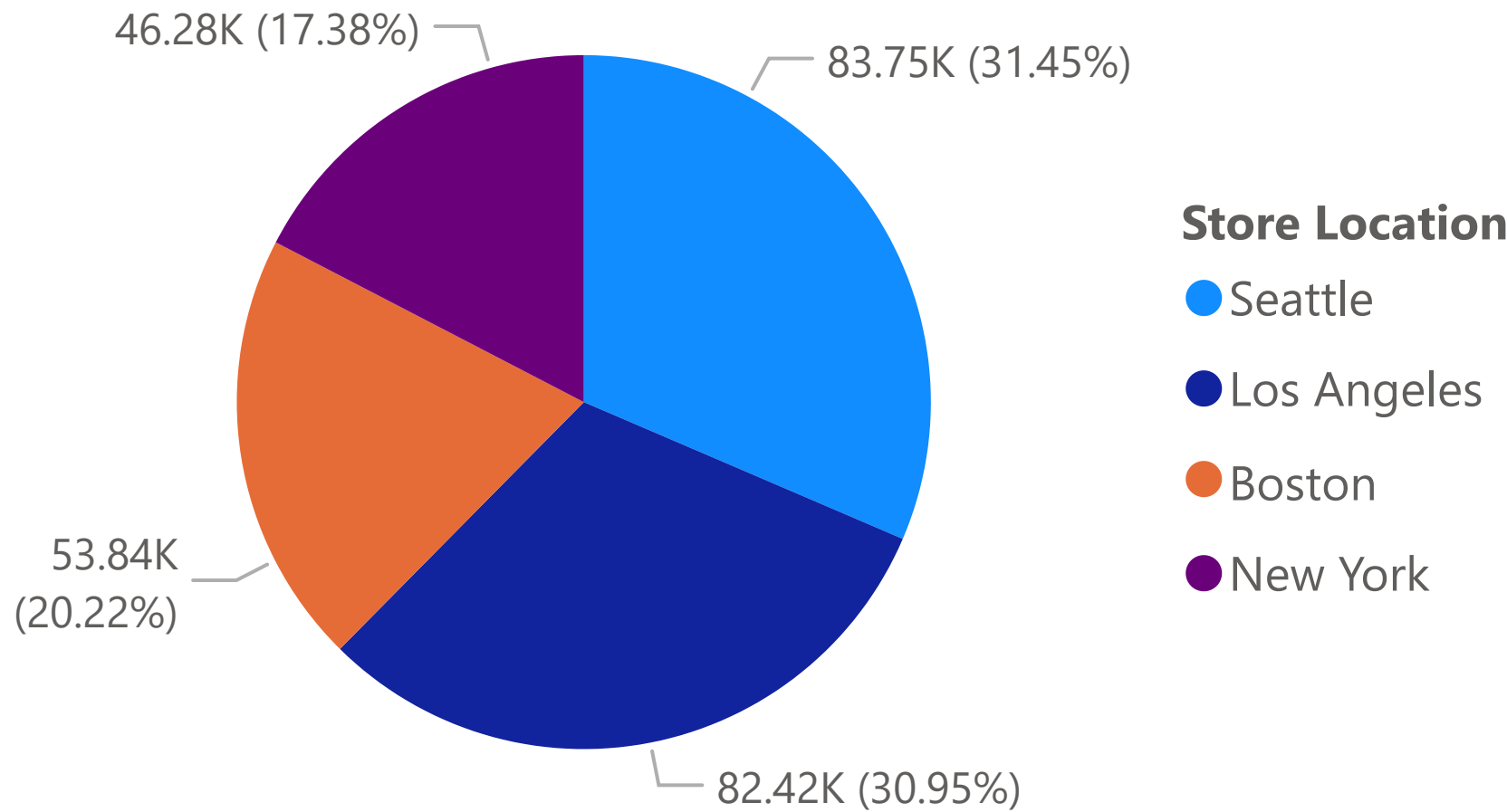
14.38
Average of Age

0.11M
Sum of OutDoor SportKits

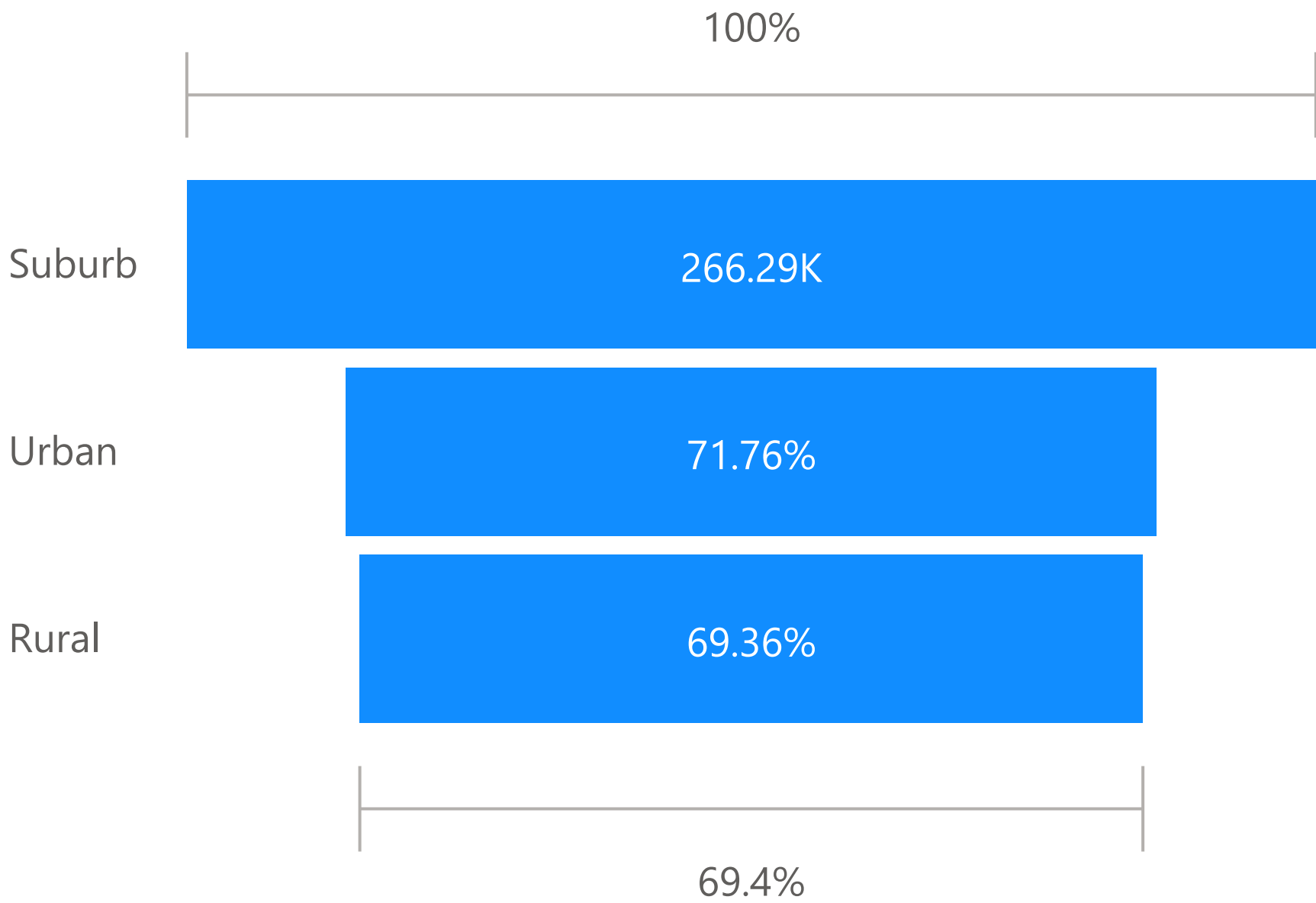
50.04K
Sum of InDoor SportKits

- Store Setting
- ☐ Rural
- ☐ Suburb
- ☐ Urban
- Store Location
- ☐ Boston
- ☐ Los Angeles
- ☐ New York
- ☐ Seattle

Sum of Total Amount of Purchases by Store Location and Store Setting



Sum of Total Amount of Purchases by Store Setting




Age	Rural	Suburb	Urban	Total
20	3,370.44	3,111.24	3,621.95	10,103.63
8	1,485.23	5,198.76	3,380.07	10,064.06
16	2,267.56	4,660.62	2,437.52	9,365.70
18	2,513.88	4,417.54	1,740.91	8,672.33
7	3,232.70	2,343.82	2,230.18	7,806.70
10	866.29	3,128.24	3,016.29	7,010.82
17	253.79	2,962.89	3,404.16	6,620.84
14	2,282.82	1,925.39	2,305.94	6,514.15
13	1,916.92	2,353.29	2,158.33	6,428.54
11	1,834.96	2,826.51	1,712.76	6,374.23
21	756.32	4,171.83	1,313.52	6,241.67
19	2,094.33	2,479.28	1,477.14	6,050.75
12	815.53	2,435.98	2,547.73	5,799.24
15	2,590.77	2,678.28	336.36	5,605.41
22	1,571.70	2,307.84	1,718.32	5,597.86
Total	30,034.43	48,694.18	35,033.11	1,13,761.72



Student Analytics Dashboard

by Akshay Biradar



Undo Redo Clear selection Isolate Exclude Stop filtering



ALL ROWS	FILTERED	SELECTED
16	0	0



CHART

- ☐ Grid
- ☐ Bar
- ☐ Scatter
- ☐ Treemap
- ☐ Density
- ☐ Strips
- ☒ Column
- ☐ Stacks



COLUMN MAPPING

X Axis

Sum of InDoor SportKits

X axis max bins

10

Z Axis

-- none --

Color by

Age



Age

- < 9.14
- 9.14 – 11.3
- 11.3 – 13.4
- 13.4 – 15.6
- 15.6 – 17.7
- 17.7 – 19.9
- ≥ 19.9



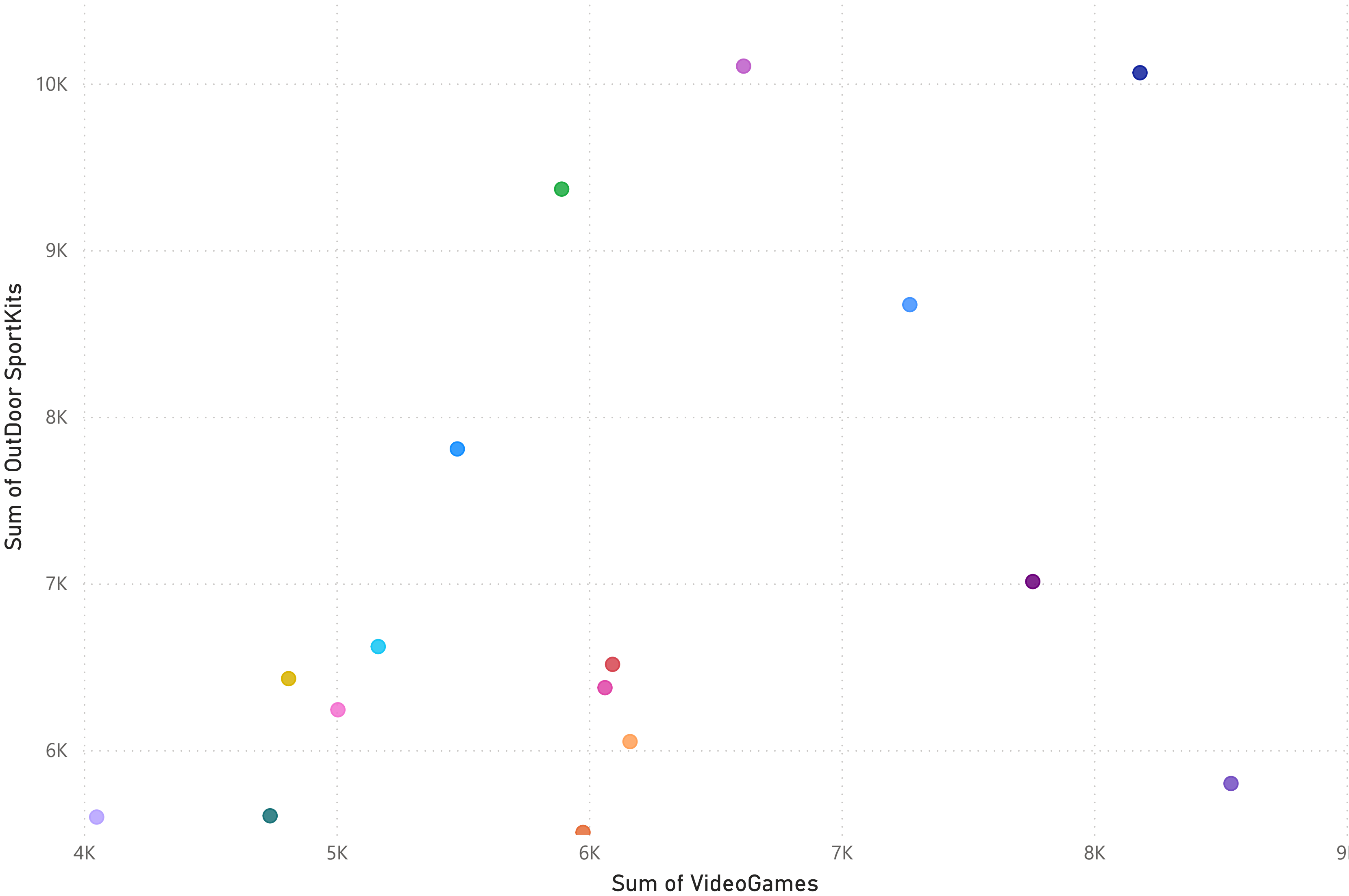
Student Analytics Dashboard

by Akshay Biradar

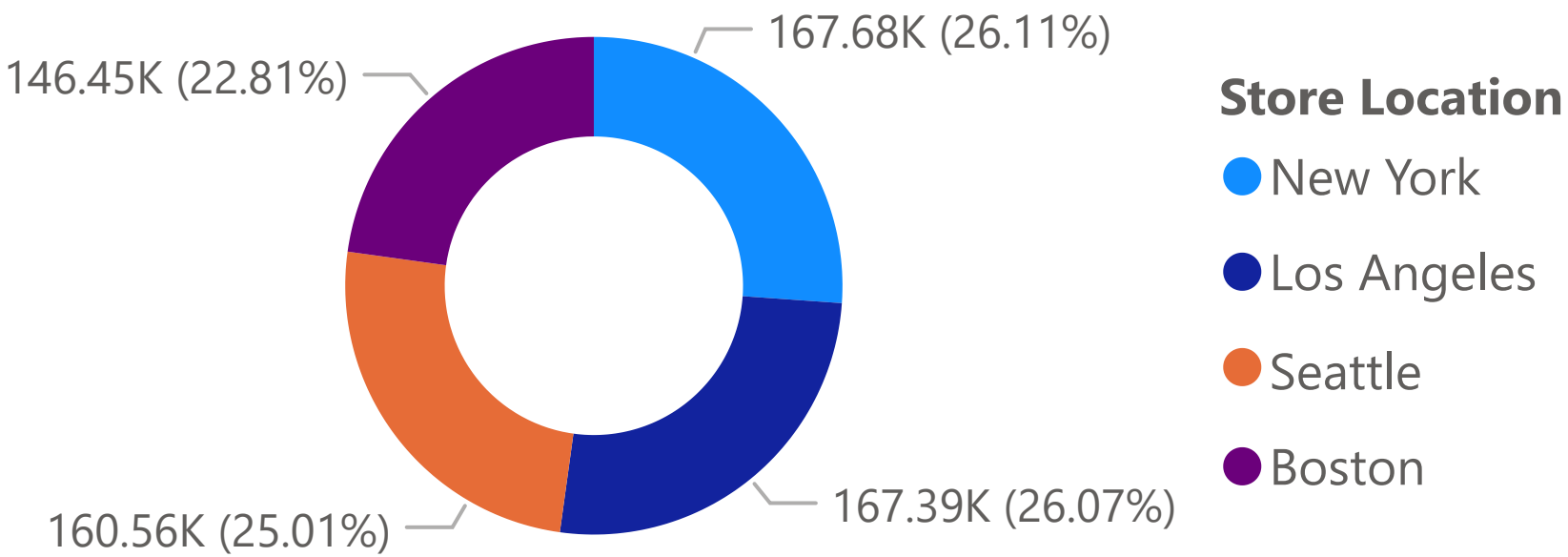


Sum of VideoGames and Sum of OutDoor SportKits by Age

Age 7 8 9 10 11 12 13 14 15 16 17 18 19 20 21 22



Sum of Total Amount of Purchases by Store Location



Store Setting	Store Location	Sum of Total Amount of Purchases
Rural	Los Angeles	30,009.48
Urban	Seattle	33,586.53
Rural	Boston	42,016.81
Rural	Seattle	43,228.34
Suburb	New York	46,284.58
Urban	Boston	50,595.51
Urban	New York	51,948.32
Suburb	Boston	53,835.98
Urban	Los Angeles	54,964.79
Rural	New York	69,444.55
Suburb	Los Angeles	82,419.92
Suburb	Seattle	83,749.20
Total		6,42,084.01