


# 2022 Online Sports Sales & Customer Analysis Dashboard

please use the charts below to filter and icons on the left to navigate



#Orders

2847

Total Revenue

\$459.4K

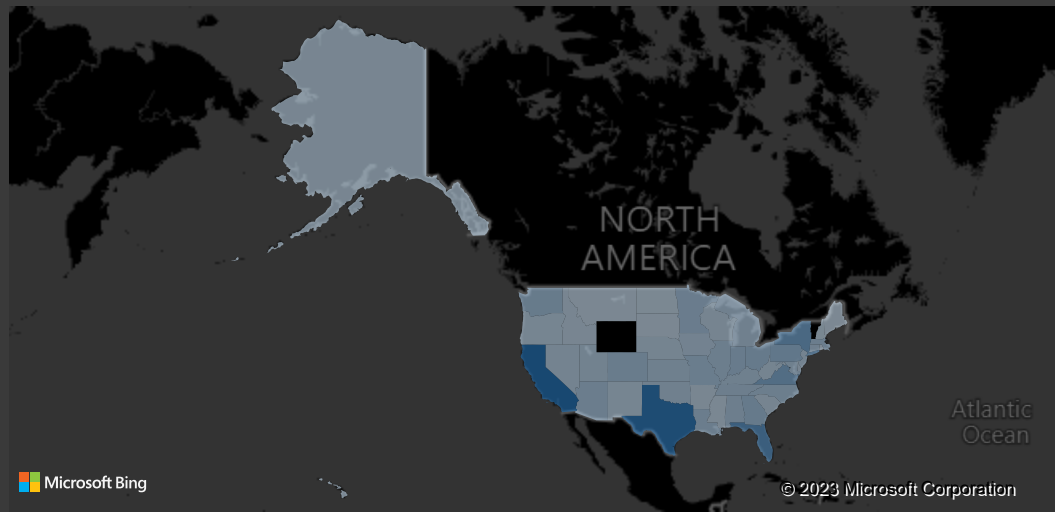
Total Profit

\$284.8K

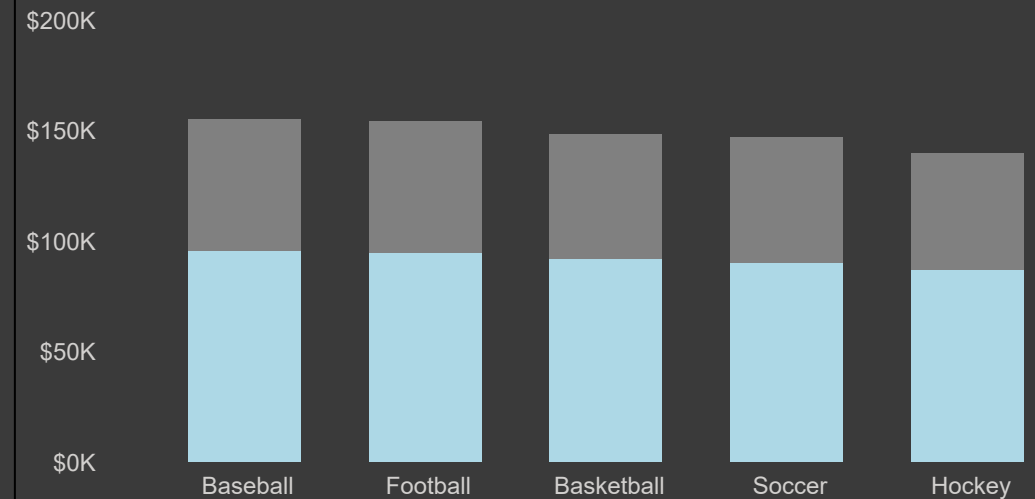
Profit Margin

62%

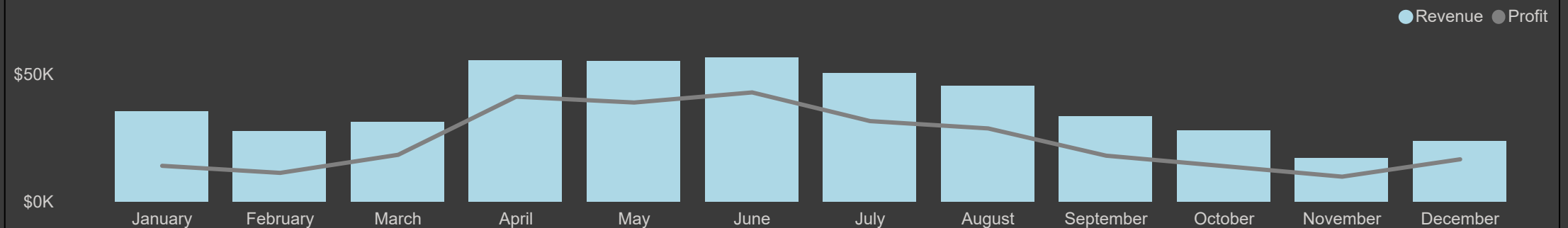
State Profit



Sport Sales



Monthly Sales





# 2022 Online Sports Sales & Customer Analysis Dashboard

please use the charts below to filter and icons on the left to navigate

Rating

1



#Rating

1193

Avg Rating

3.13

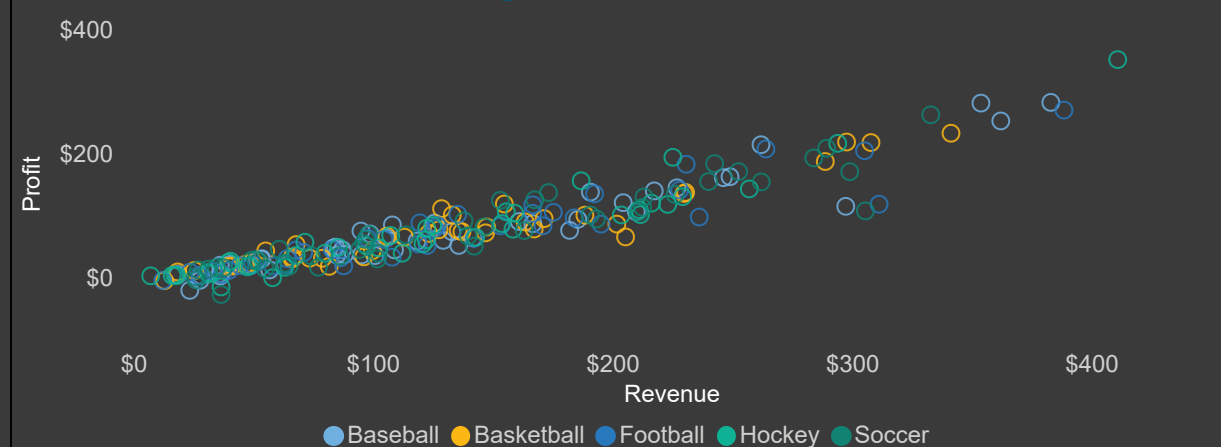
% of Customer Reviews

41.9%

## Overall Ratings Info

Sport	Revenue	Profit	Profit Margin
Hockey	\$5,115	\$2,967	58%
Basketball	\$5,172	\$2,976	58%
Football	\$5,475	\$3,061	56%
Baseball	\$6,292	\$3,625	58%
Soccer	\$6,543	\$3,712	57%
Total	\$28,597	\$16,340	57%

## Ratings Profit/Revenue



## Rating Monthly Sales

