

INSURANCE RISK & CLAIMS ANALYSIS

Select Measure

Total Policies

Total Policies

37542

Total Claim Amount

\$187.8M

Average of Claim Freq

0.5



Male

18.7K

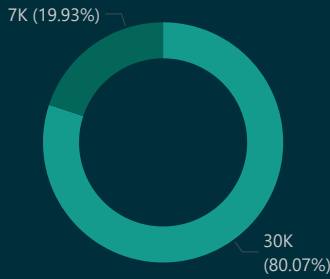


Female


18.8K

Developed By :
Abdelrahman Ahmed

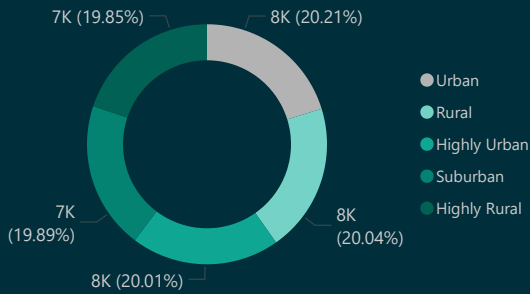
Total Policies by Car Use



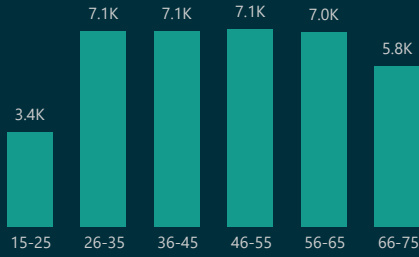
Total Policies by Car Make



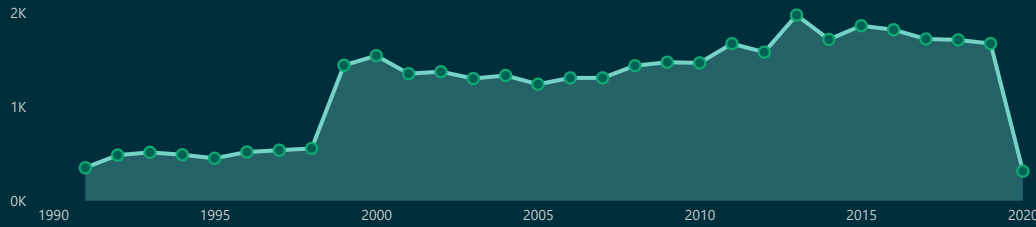
Total Policies by Coverage Zone



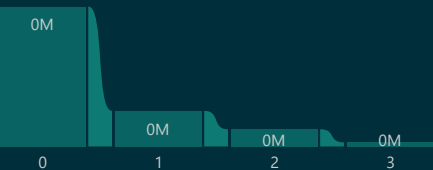
Total Policies by Age Group



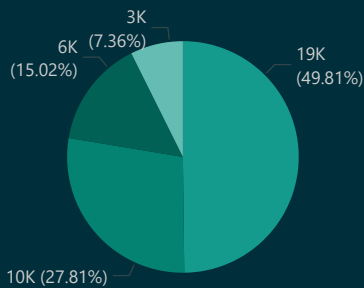
Total Policies by Car Year



Total Policies by Kids Driving



Total Policies by Education



Claim Amount By Education & Marital Status

| Education | Divorced | Married | Seperated | Single |
|-------------|----------|---------|-----------|---------|
| PhD | \$2.3M | \$4.8M | \$1.1M | \$5.5M |
| Masters | \$4.6M | \$9.5M | \$2.2M | \$11.9M |
| High School | \$2.9M | \$5.2M | \$3.5M | \$40.2M |
| Bachelors | \$16.5M | \$31.1M | \$7.7M | \$38.7M |
| Total | \$26.4M | \$50.6M | \$14.5M | \$96.3M |