

CAR SALES DASHBOARD | HOME PAGE

Sales Insight

Menu

Home

Details 1

Details 2

Filters

Car Make

All

Body Style

All

Year

All

Year

All

Transmission

All

state

All

Clear Filter

Total Sales

2,3M

3450%

\$5,91bn

MTD Total Sales: 0

Avg Price

-11,09K

-49,52%

13,41K

MTD Avg Price: 0

Cars Sold

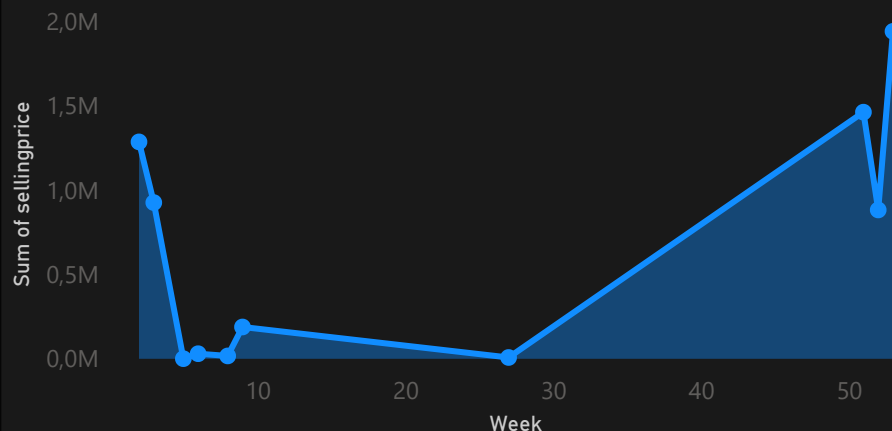
-404

-65,69%

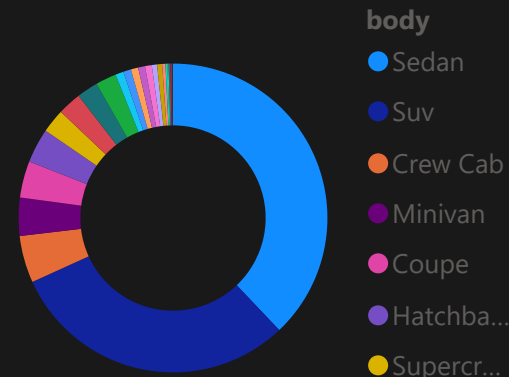
440K

MTD Cars Count: 0

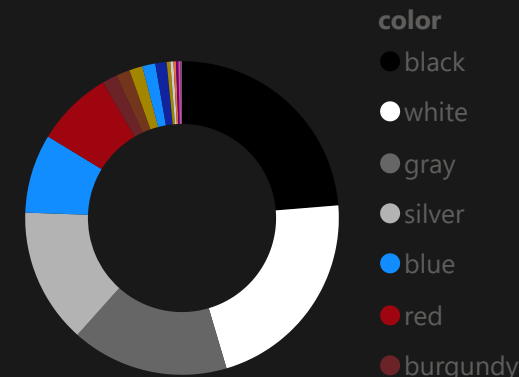
Total Price by Week



Total Sales by Body Style



Total Sales by Colour



Total Cars Sold by State



Company wise Sales Trend

Company	Avr Selling Price	Total Cars Sold	Total Sales	%GT Total Sales
Acura	13,03K	4399	\$57,31M	0,97%
Aston Martin	55,23K	22	\$1,22M	0,02%
Audi	19,53K	4490	\$87,68M	1,48%
Bentley	72,79K	100	\$7,28M	0,12%
BMW	20,40K	15927	\$324,83M	5,50%
Buick	10,51K	4335	\$45,57M	0,77%
Cadillac	14,65K	6163	\$90,28M	1,53%
Chevrolet	11,80K	5104	\$614,73M	10,41%
Chrysler	10,56K	14564	\$153,81M	2,60%
Daewoo	0,40K	3	\$0,00M	0,00%
Dodge	10,04K	25056	\$282,87M	4,81%



CAR SALES DASHBOARD | DETAILS 1



Help

Sales Insight

Menu

Home

Details 1

Details 2

Filters

Car Make

All

Body Style

All

Year

All

Year

All

Transmission

All

state

All

Clear Filter

Total Sales

2,3M

3450%

\$5,91bn

MTD Total Sales: 0

Avg Price

-11,09K

-49,52%

13,41K

MTD Avg Price: 0

Cars Sold

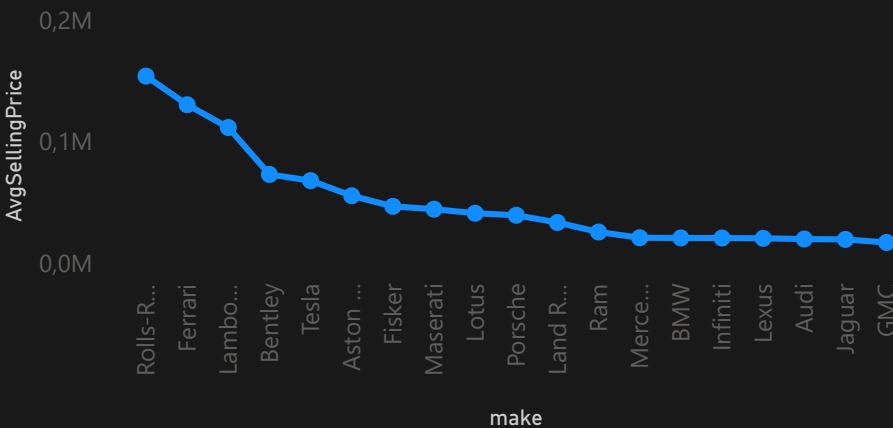
-404

-65,69%

440K

MTD Cars Count: 0

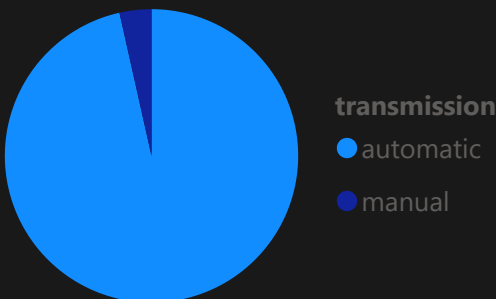
Avg Selling Price by Company



Top 5 Car Brands by Sales Volume

Company	TotalSalesVolume
Dodge	25956
Toyota	33789
Nissan	40655
Chevrolet	52104
Ford	70125
Total	222629

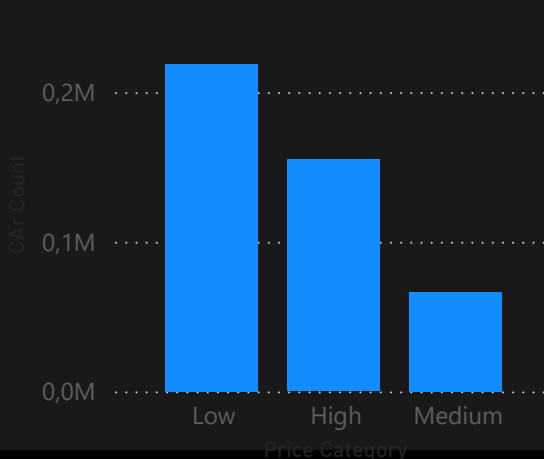
Count of Body Style by Transmission



Total Price by Diller



Cars by Price Category



body	Avg Condition
Xtracab	22,39
Wagon	29,92
Van	28,35
Tsx Sport Wagon	33,75
Transit Van	29,75
Suv	31,89
Supercrew	33,58
Supercab	29,84
Total	30,61

CAR SALES DASHBOARD | DETAILS

Sales Insight

Menu

Home

Details 1

Details 2

Filters

Car Make

All

Body Style

All

Year

All

Year

All

Transmission

All

state

All

Clear Filter

Total Sales

2,3M

3450%

\$5,91bn

MTD Total Sales: 0

Avg Price

-11,09K

-49,52%

13,41K

MTD Avg Price: 0

Cars Sold

-404

-65,69%

440K

MTD Cars Count: 0

Vin Code	Date	Seller	Company	Color	Interior	Model	Condition	Total sales
1fmcu9j98eua23833	25.02.2015	ford-lincoln dealer program	Ford	green	tan	Escape	43	230000
zff67nfa1b0178698	17.06.2015	platinum motor cars	Ferrari	red	black	458 Italia	46	183000
wddug7kb2fa102347	21.05.2015	mercedes-benz usa	Mercedes-Benz	white	white	S-Class	41	173000
sca664s52dux52152	17.06.2015	flag/landrover southpointe	Rolls-Royce	white	beige	Ghost	42	171500
sca664s58cux50727	14.01.2015	braman motorcars	Rolls-Royce	black	beige	Ghost	45	169500
sca664l50cux65625	18.06.2015	bentley scottsdale	Rolls-Royce	white	black	Ghost	36	169000
sca664s59cux50803	18.06.2015	financial services remarketing (bmw int)	Rolls-Royce	white	tan	Ghost	44	167000
wby2z2c57evx64261	10.02.2015	american bank auto liquidators	BMW	white	beige	i8	5	165000
wby2z2c59evx64214	15.01.2015	ferrari of orange county	BMW	white	brown	i8	5	165000
sca664s58bux50113	28.01.2015	financial services remarketing (bmw int)	Rolls-Royce	black	black	Ghost	42	163000
scbgt3za7dc084568	12.02.2015	the collection	Bentley	black	red	Continental GTC	44	163000
wby2z2c58evx64401	26.02.2015	phelps auto sales	BMW	white	gray	i8	44	161000
wby2z2c57evx64633	12.02.2015	pacoima motors	BMW	white	black	i8	48	160000
wby2z2c5xevx64349	10.02.2015	auto plaza motor sports llc	BMW	gray	brown	i8	5	159000
scbgr3za1dc079560	26.02.2015	jaguar san diego	Bentley	black	brown	Continental GTC	43	158000
Total							13298435	5905269286