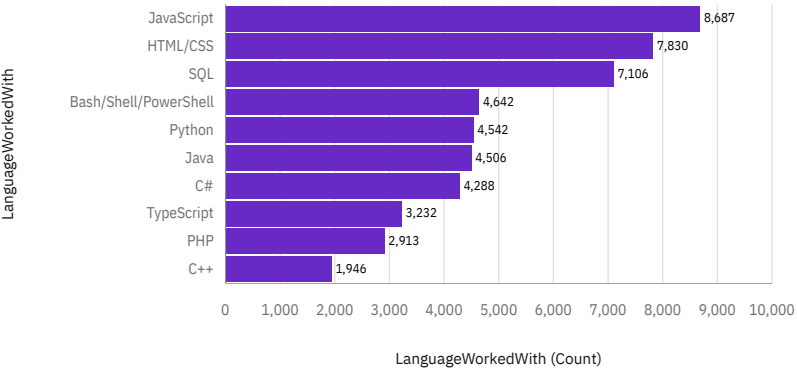
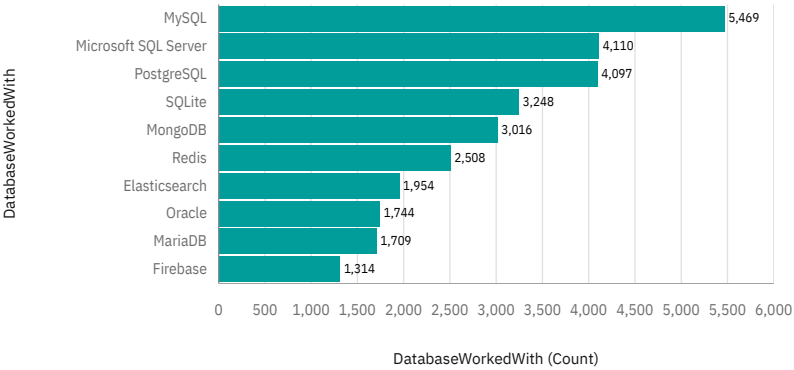


Current Technology Usage

Top 10 Language Worked With



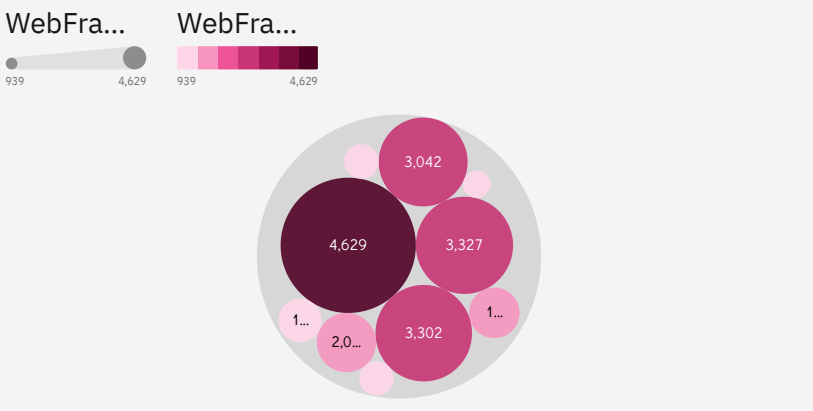
Top 10 DB Worked With



Word cloud for the platform worked with

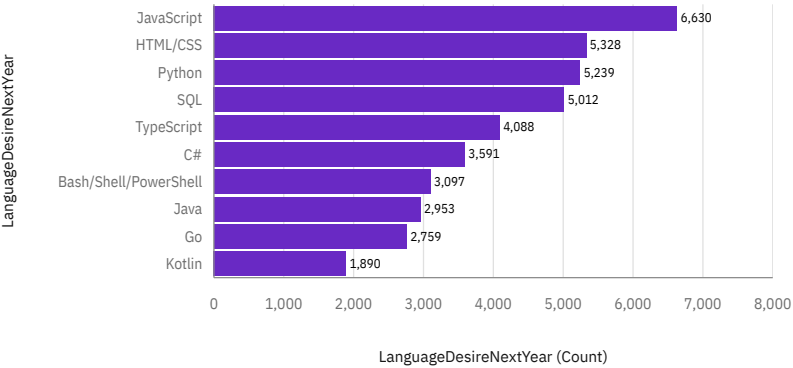


Top 10 WebFrame Worked With

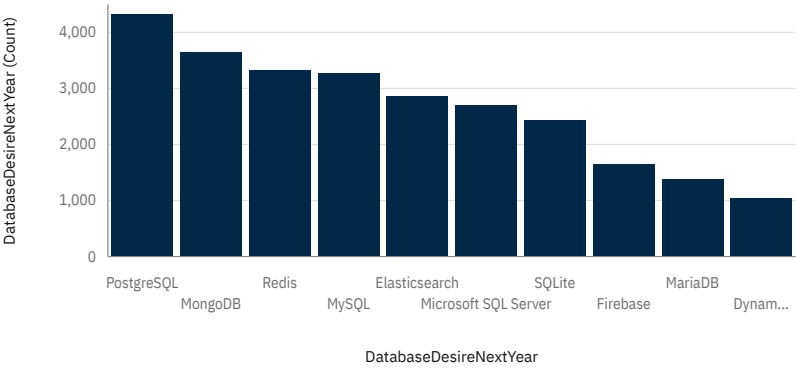


Future Technology Trend

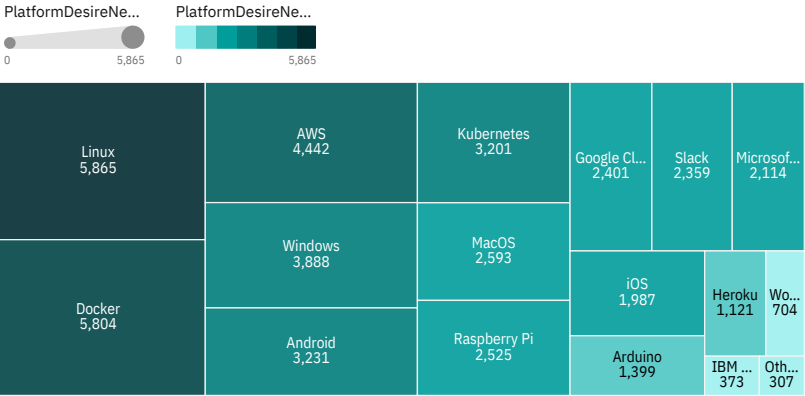
Top 10 LanguageDesireNextYear



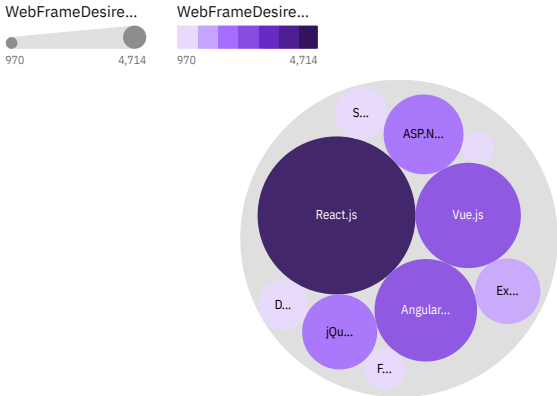
Top 10 DatabaseDesireNextYear



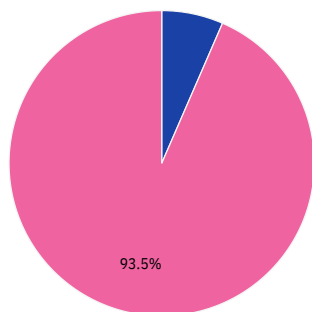
PlatformDesireNextYear



Top 10 WebFrameDesireNextYear



● Woman ● Man



Respondent (Cou...
1

© Mapbox © OpenStreetMap

Line graph showing Respondent (Count) vs Age for the 'Very Dissatisfied' group. The count peaks at age 28 (787) and drops to near zero for ages 50 and above.

Age	Respondent (Count)
16	3
17	6
18	29
19	109
20	203
21	406
22	581
23	679
24	722
25	738
26	722
27	787
28	787
29	722
30	651
31	531
32	511
33	483
34	395
35	308
36	393
37	232
38	187
39	279
40	136
41	162
42	95
43	66
44	66
45	64
46	64
47	64
48	64
49	57
50	32
51	13
52	13
53	11
54	11
55	11
56	10
57	5
58	5
59	5
60	5
61	5
62	5
63	5
64	5
65	5
66	5
67	5
68	5
69	5
70	5
71	5
72	5
73	5
74	5
75	5
76	5
77	5
78	5
79	5
80	5
81	5
82	5
83	5
84	5
85	5
86	5
87	5
88	5
89	5
90	5
91	5
92	5
93	5
94	5
95	5
96	5
97	5
98	5
99	287

EdLevel

- Associate degree
- Bachelor's degree (BA, BS, B.Eng., ...)
- I never completed any formal edu...
- Master's degree (MA, MS, M.Eng., ...)
- Other doctoral degree (Ph.D, Ed.D....)
- Primary/elementary school
- Professional degree (JD, MD, etc.)
- Secondary school (e.g. American ...)
- Some college/university study wit...

Gender	Associate degree	Bachelor's degree (BA, BS, B.Eng., ...)	I never completed any formal edu...	Master's degree (MA, MS, M.Eng., ...)	Other doctoral degree (Ph.D, Ed.D....)	Primary/elementary school	Professional degree (JD, MD, etc.)	Secondary school (e.g. American ...)	Some college/university study wit...
Man	~500	~5,200	~0	~2,800	~200	~0	~0	~600	~1,300
Woman	~0	~500	~0	~50	~0	~0	~0	~50	~50

Respondent (Count distinct)