



HR ANALYSIS DASHBOARD




Total Compensation
54.9m



Total Employees
694



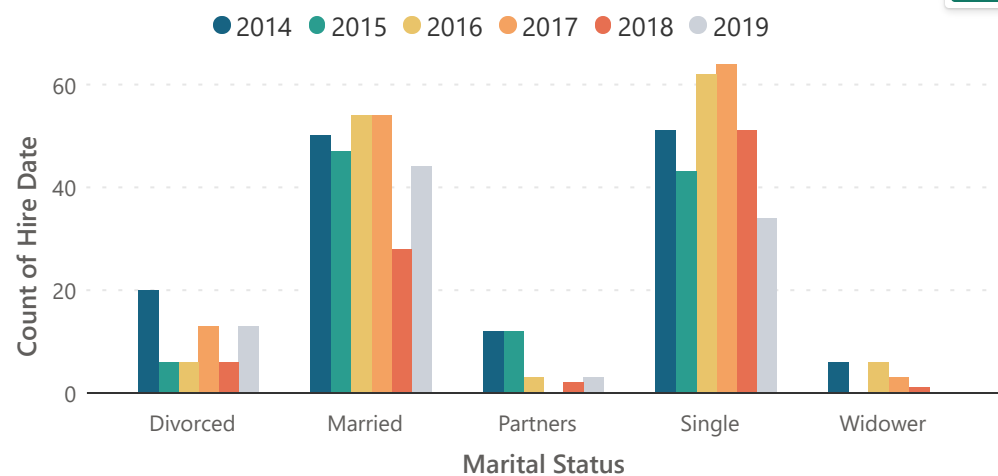
Male
382



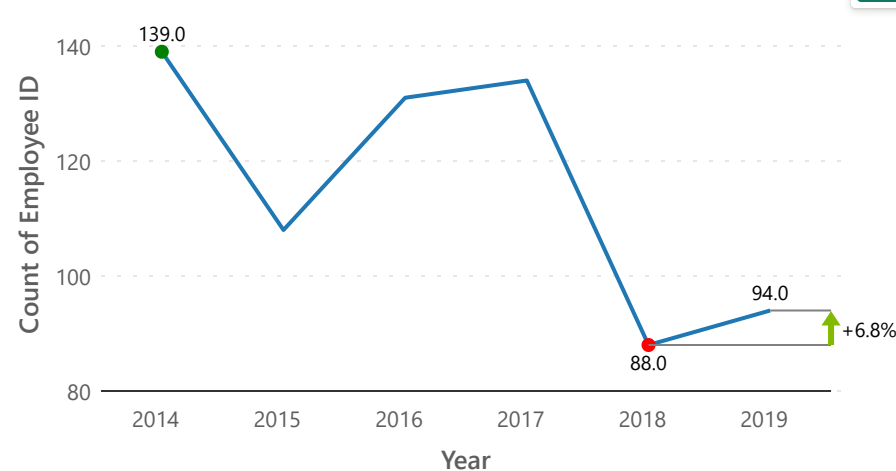
Female
312



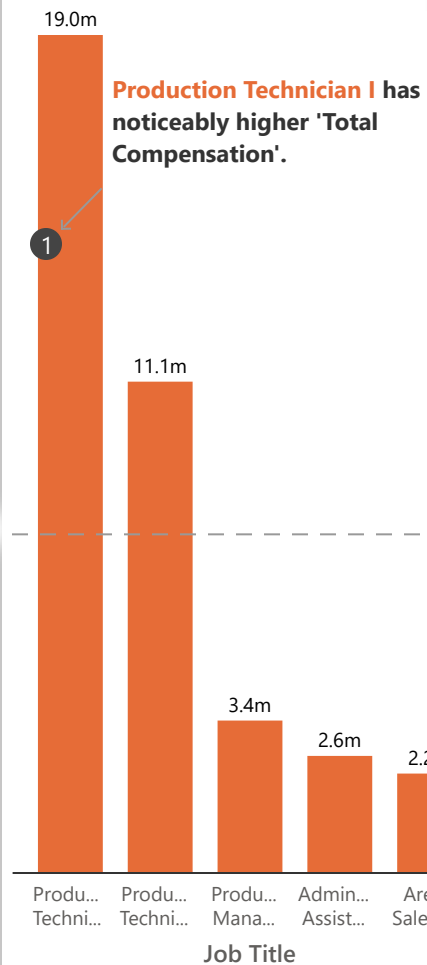
+ Count of Hire Date by Marital Status



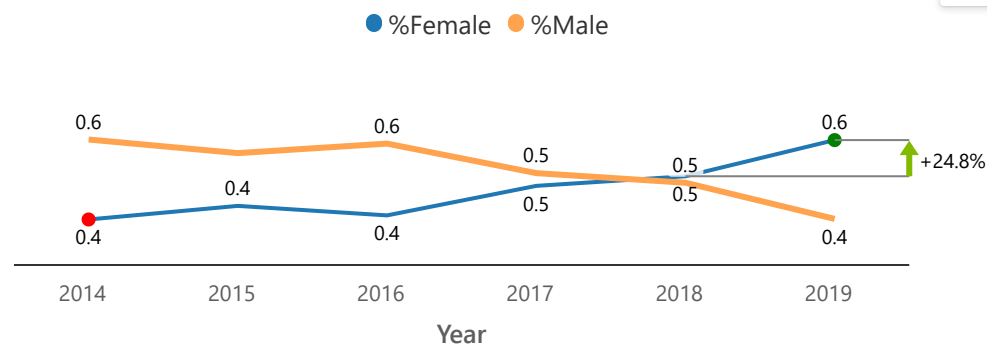
+ Employee Hire Over the years



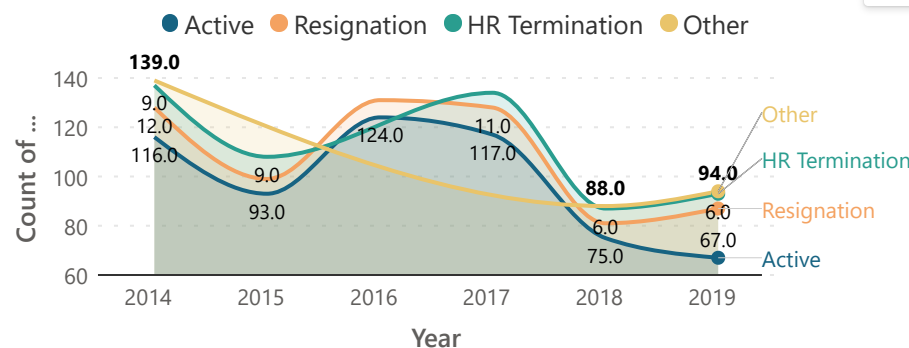
+ Highest ...



+ Gender Ratio




+ Count of Employee ID by Year




HR ANALYSIS DASHBOARD



Total Compensation
54.9m



Total Employees
694



Male
382



Female
312

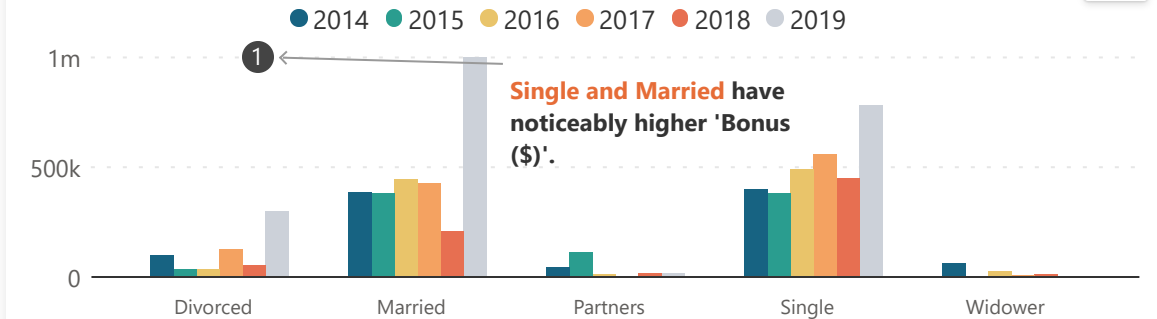


+ Sum of Bonus (\$)



	Fully Meets	Exceeds	Needs Improvement	PIP
2014	Fully Meets 833.5k	Exceeds 64.8k	Needs Improvement 61.6k	PIP 30.3k
2015	Fully Meets 684.5k	Exceeds 173.5k	Needs Improvement 34.0k	PIP 12.4k
2016	Fully Meets 847.6k	Exceeds 94.3k	Needs Improvement 41.1k	PIP 21.2k
2017	Fully Meets 788.1k	Exceeds 214.6k	Needs Improvement 82.0k	PIP 33.8k
2018	Fully Meets 549.1k	Exceeds 144.1k	Needs Improvement 11.1k	PIP 28.9k
2019	Fully Meets 1.7m	Exceeds 230.2k	Needs Improvement 186.9k	PIP 18.3k

+ Sum of Bonus (\$) by Marital Status



+ Sum of Annual Salary (\$) by Department

