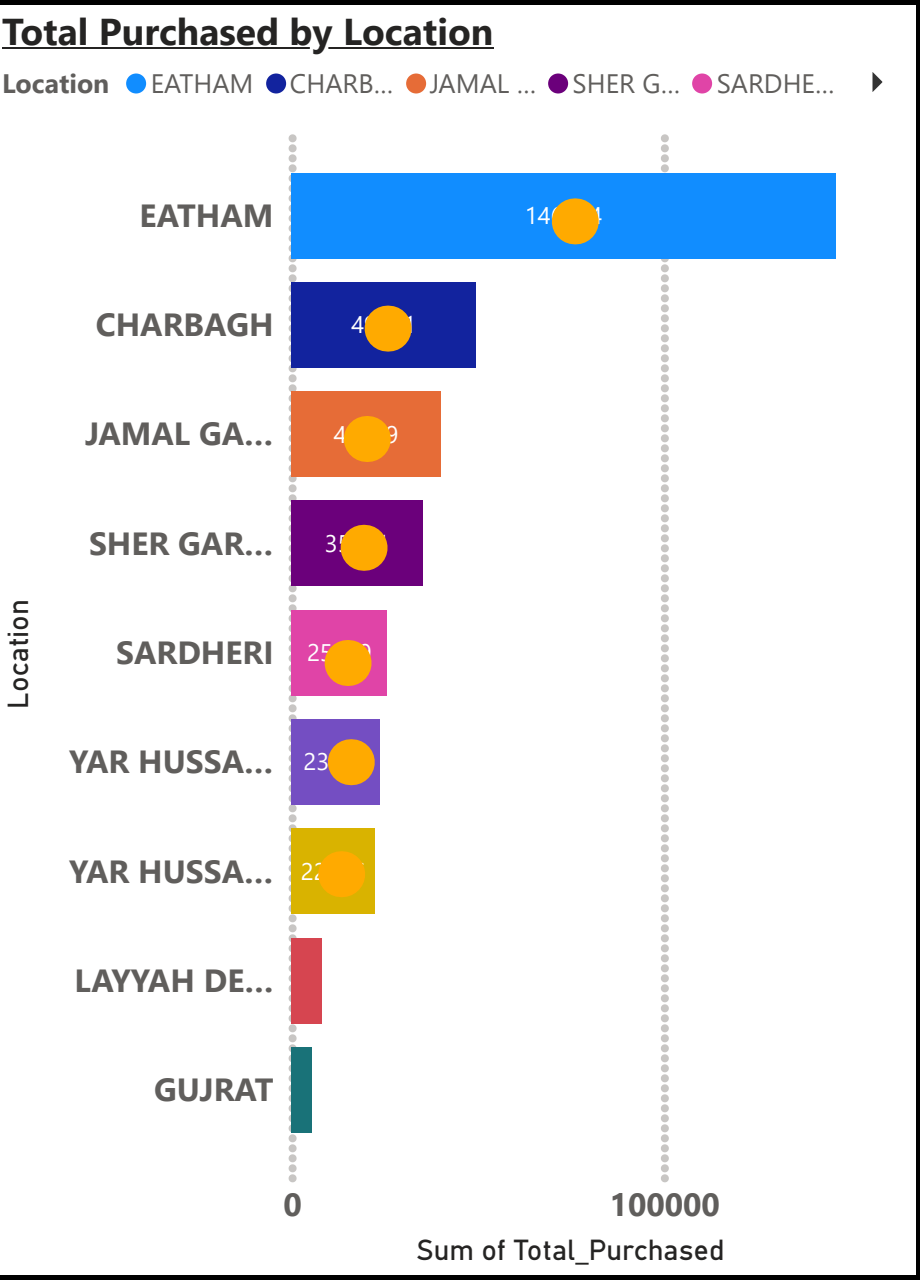


Total Purchased By Locations Report

| Location         | Grades | Type      | Bales | Weight       |
|------------------|--------|-----------|-------|--------------|
| EATHAM           | B4F    | FCV - IPS | 32328 | 1,799,072.40 |
| CHARBAGH         | B4F    | FCV - IPS | 15149 | 849,857.50   |
| EATHAM           | B3F    | FCV - IPS | 14900 | 838,294.80   |
| EATHAM           | C4F    | FCV - IPS | 12025 | 659,752.80   |
| JAMAL GARHI      | B4F    | FCV - IPS | 10149 | 561,589.50   |
| EATHAM           | B4F    | FCV-LSI   | 9620  | 535,477.80   |
| YAR HUSSAIN      | B4F    | FCV - IPS | 8480  | 470,350.20   |
| EATHAM           | X4F    | FCV - IPS | 8155  | 443,293.60   |
| SARDHERI         | B4F    | FCV - IPS | 7630  | 410,109.90   |
| EATHAM           | B3L    | FCV - IPS | 7353  | 407,212.20   |
| YAR HUSSAIN-2 Dp | B4F    | FCV - IPS | 7250  | 404,305.80   |
| SHER GARH-2      | B4F    | FCV - IPS | 7174  | 394,057.10   |
| EATHAM           | X3L    | FCV - IPS | 6534  | 354,046.90   |
| SHER GARH-2      | B3F    | FCV - IPS | 6204  | 345,883.90   |
| JAMAL GARHI      | B3F    | FCV - IPS | 5751  | 321,918.20   |
| EATHAM           | C3L    | FCV - IPS | 5526  | 300,770.20   |
| EATHAM           | C3F    | FCV - IPS | 4778  | 264,987.80   |
| EATHAM           | X4FR   | FCV - IPS | 4735  | 249,096.80   |
| EATHAM           | B3F    | FCV-LSI   | 4400  | 245,597.90   |
| CHARBAGH         | C4F    | FCV - IPS | 4098  | 229,380.30   |
| EATHAM           | C4F    | FCV-LSI   | 3948  | 215,923.00   |
| CHARBAGH         | X4F    | FCV - IPS | 3848  | 211,140.20   |
| CHARBAGH         | B4F    | FCV-LSI   | 3599  | 201,264.80   |
| EATHAM           | C4L    | FCV - IPS | 3680  | 198,124.70   |
| SHER GARH-2      | B3F    | FCV-LSI   | 3336  | 185,933.90   |
| EATHAM           | X4F    | FCV-LSI   | 3325  | 179,935.90   |
| CHARBAGH         | B3F    | FCV - IPS | 3151  | 178,303.70   |
| JAMAL GARHI      | B4F    | FCV-LSI   | 3288  | 176,258.60   |
| Total            |        |           | 18    | 198.40       |



PurchaseDate

7/2/20249/11/2024

Location

All

InternalGrades

All

StorageNo

All

Type

All

Total Bales

18

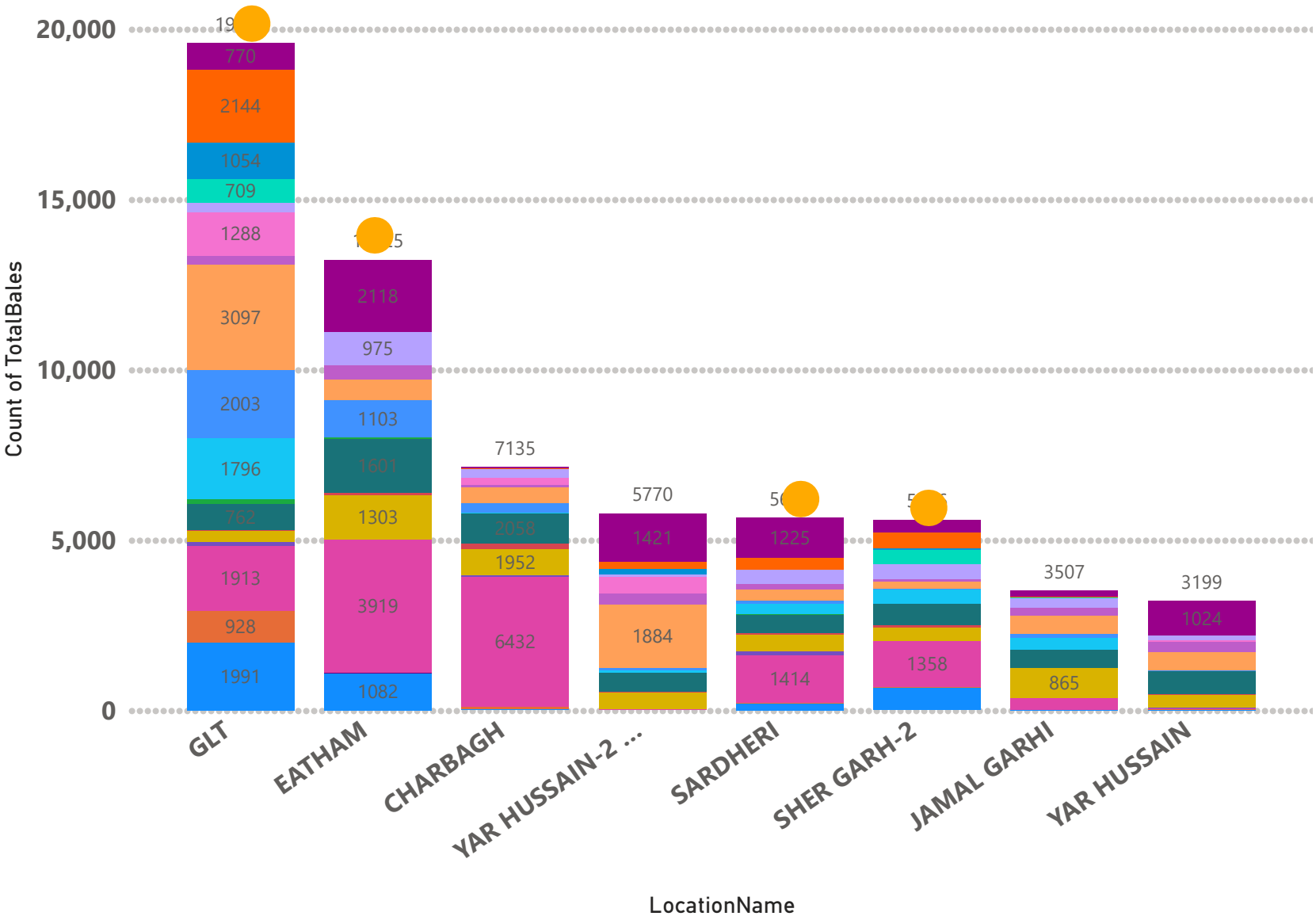
Total KG's

198.40

# Green Bin Management Report

BinMaxCap, TotalBales by Location and Grades

Grades B3F B3FD B3L B3RS B4F B4FO B4FR B5K BND BV C3F C3L C4F C4FR C4L G NDD



LocationName

All

Grades

All

BinNo

All

Type

All

| BinNo          | Grades | Bales | NetWeight | Location  |
|----------------|--------|-------|-----------|-----------|
| A - (B4F) C    | B4F    | 311   | 16,604.40 | SARDHERI  |
| A1             | B3L    | 16    | 889.10    | SHER GARH |
| A-1            | C3L    | 3     | 163.10    | CHARBAGH  |
| A-1            | C4F    | 3     | 168.00    | EATHAM    |
| A--1           | B4FR   | 110   | 5,684.90  | JAMAL GAR |
| A-1 (B3F)      | B3F    | 7     | 393.10    | SARDHERI  |
| A--1 (B4F-LSI) | B4F    | 1     | 43.00     | JAMAL GAR |
| A-1 (X3L-LSI)  | X3L    | 3     | 163.40    | JAMAL GAR |
| A-1 X4FR LSI   | X4FR   | 16    | 881.30    | CHARBAGH  |
| A-1 XFR        | X4FR   | 4     | 203.90    | CHARBAGH  |
| A-10           | B3L    | 27    | 1,371.70  | SARDHERI  |
| Total          |        | 3     |           |           |

# TSA Stock Movements Report

| Bales | Status   | FromLocation | ToLocation | Grades |
|-------|----------|--------------|------------|--------|
| 867   | Received | CHARBAGH     | EATHAM     | B3F    |
| 51    | Received | CHARBAGH     | EATHAM     | B4F    |
| 5     | Received | LAYYAH DEPOT | EATHAM     | B3RS   |
| 5     | Received | LAYYAH DEPOT | EATHAM     | NDS    |

462

Location...

All

LocationTo

All

Grades

All

TSANo

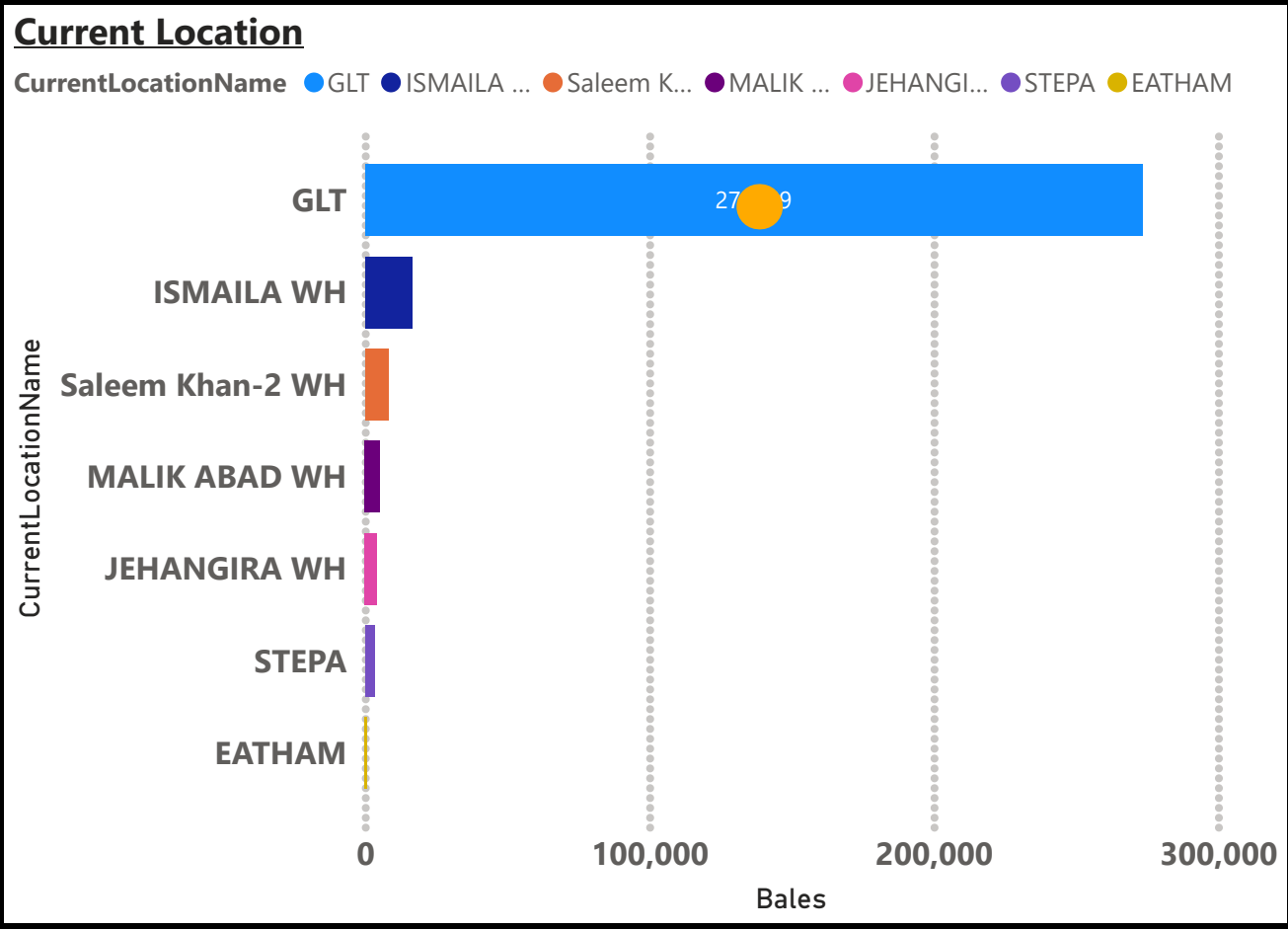
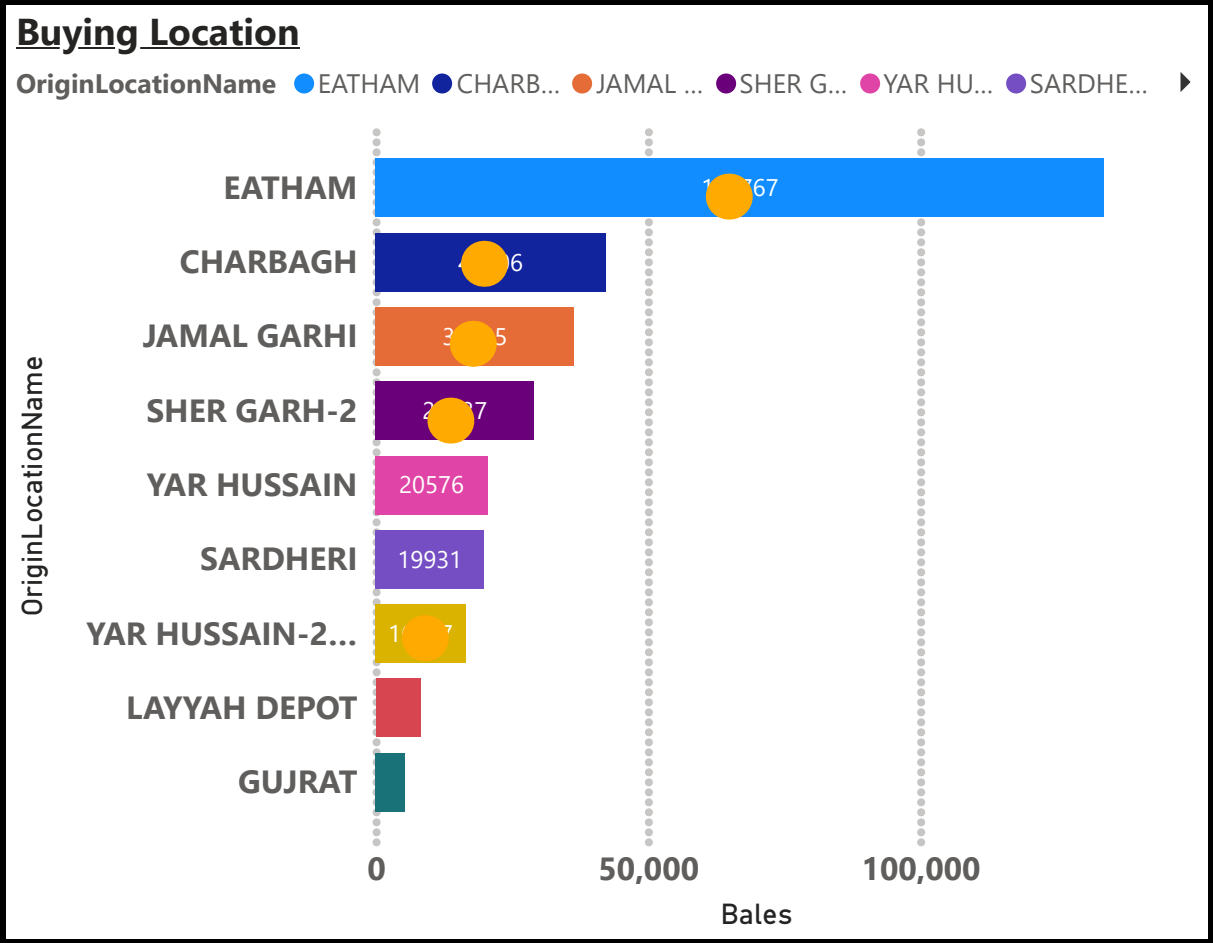
All

Status

All

StorageNo

All



Current Inventory Report

| Location | Type      | Grades | Bales | Weight |
|----------|-----------|--------|-------|--------|
| GLT      | DAC-IPS   | B3FD   | 4     | 21     |
| GLT      | DAC-IPS   | NDD    | 2     | 8      |
| GLT      | DAC-IPS   | X3FD   | 2     | 10     |
| GLT      | DAC-IPS   | X3LD   | 1     | 5      |
| GLT      | FCV - IPS | B3F    | 591   | 33,47  |
| GLT      | FCV - IPS | B3L    | 91    | 4,87   |
| GLT      | FCV - IPS | B4F    | 259   | 14,42  |
| GLT      | FCV - IPS | B4FO   | 61    | 3,28   |
| Total    |           |        | 23    | 1,004  |

Date

7/1/2024

9/11/2024

Location

GLT

Type

All

Grades

All

Storage...

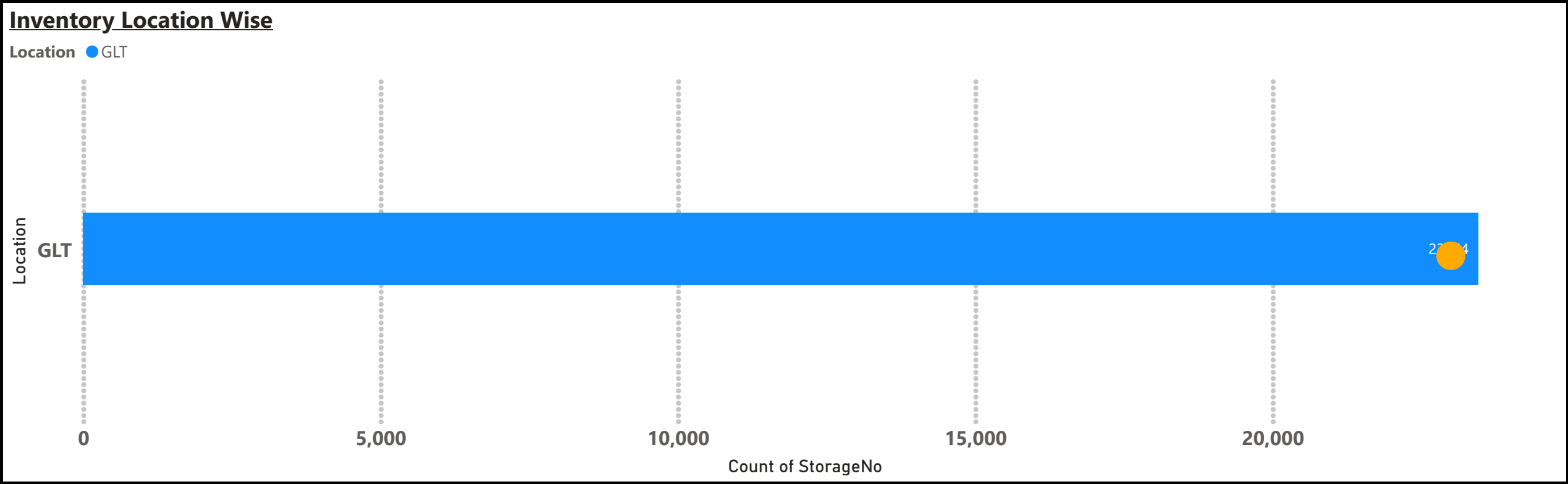
All

Total Bales

2364

Total KG's

10,448.70



GLT Processing Report

| OrderNo   | PackGrade    | EstimatedQty | Bales  | GLTProcess |
|-----------|--------------|--------------|--------|------------|
| 101225554 | CXCKF LSI D  | 60,000.00    | 270    |            |
| 101226005 | CXCKF LSI D  | 60,000.00    | 1865   |            |
| 101226591 | CXCKF LSI D  | 60,000.00    | 5004   | 20         |
| 101226827 | ROC-DK-V     | 20,000.00    | 528    | 2          |
| 101226855 | CXCKF IPS -E | 40,000.00    | 107    |            |
| 101226855 | CXCKF IPS -E | 50,000.00    | 1174   |            |
| 101226855 | CXCKF IPS -E | 60,000.00    | 1980   | 10         |
| 101227001 | CXCKF IPS -E | 60,000.00    | 3641   | 19         |
| Total     |              |              | 24,978 | 175        |

ProcessDate

7/18/2024

9/10/2024

PackGradeDesc

All

OrderNo

All

Location

All

Type

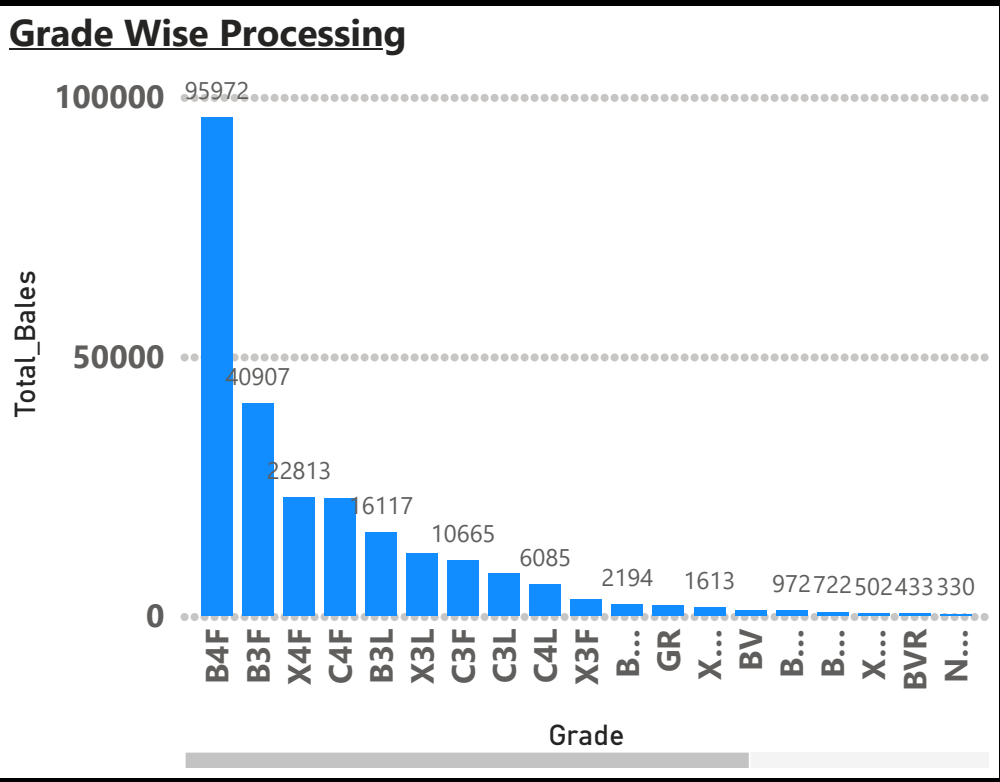
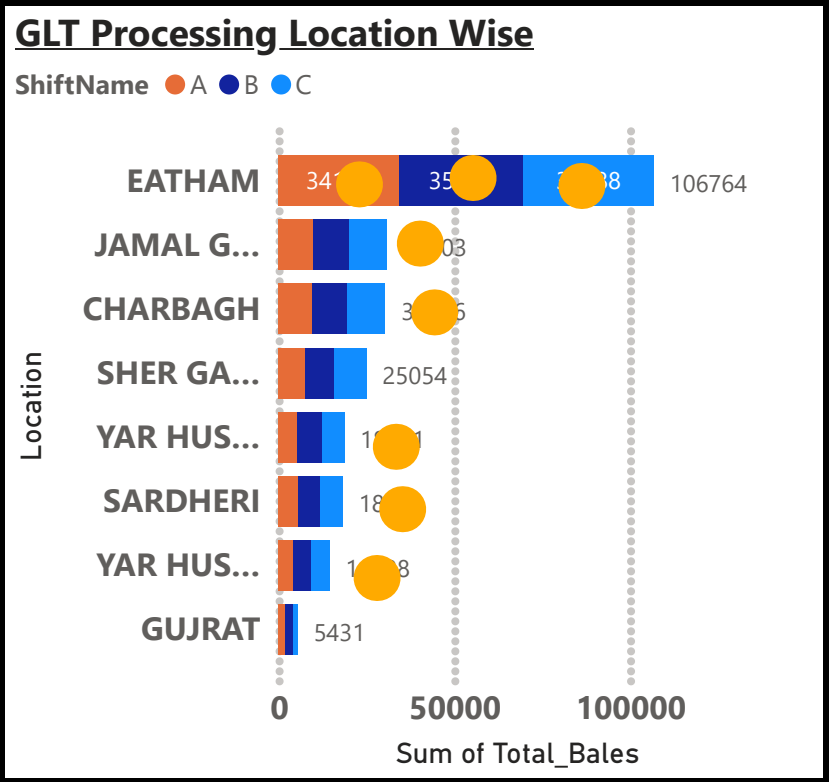
All

Grad...

All

Storag...

All



Total Bales

24,978

Total KG's

1,034,000

