

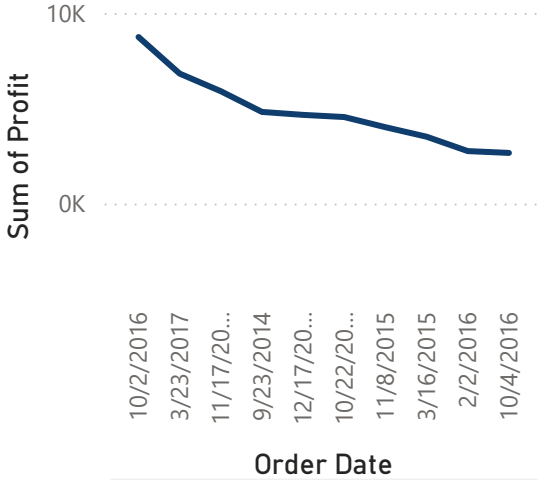
Sum of Sales

2.30M

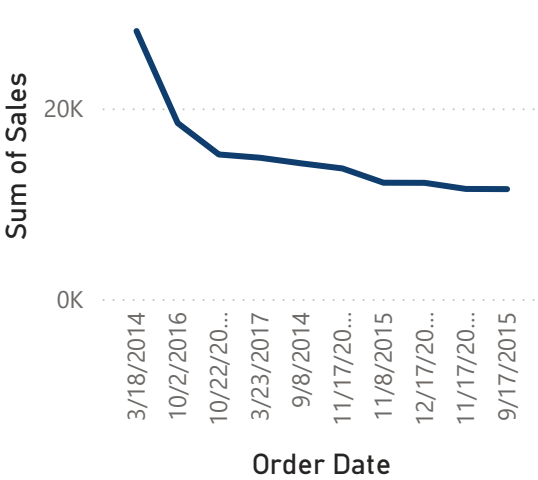
Sum of Profit

286.40K

Sum of Profit by Order Date



Sum of Sales by Order Date



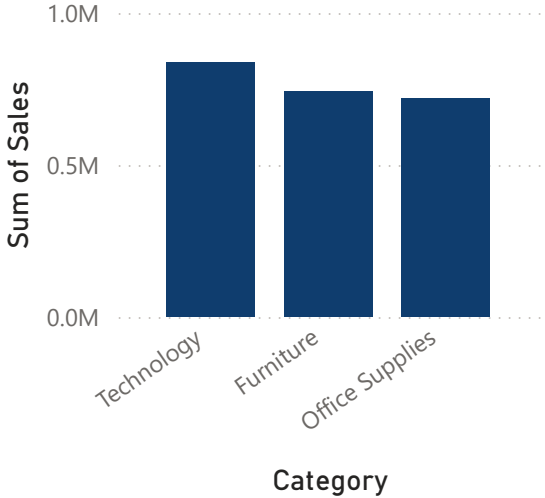
Order Count

5K

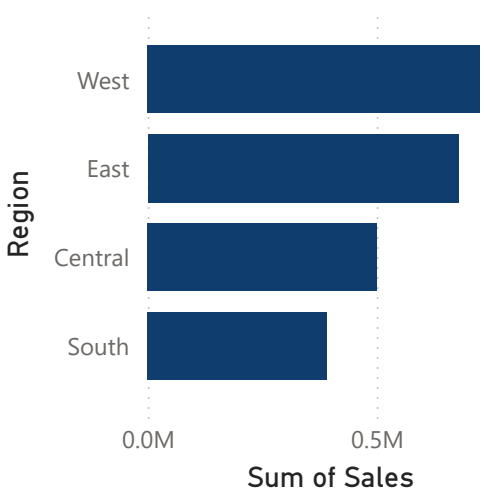
Profit Margin

0.12

Sum of Sales by Category



Sum of Sales by Region



Region

- ☐ Central
- ☐ East
- ☐ South
- ☐ West

Category

- ☐ Furniture
- ☐ Office Supplies
- ☐ Technology

Segment

- ☐ Consumer
- ☐ Corporate
- ☐ Home Office

Order Date

- ☐ 1/1/2017
- ☐ 1/10/2014
- ☐ 1/10/2015
- ☐ 1/10/2016
- ☐ 1/11/2014
- ☐ 1/11/2016