



# AtliQ Presence Insights

91.83%

Presence %

10.00%

WFH %

1.10%

SL %

99

Employees count

Apr 22

May 22

Jun 22

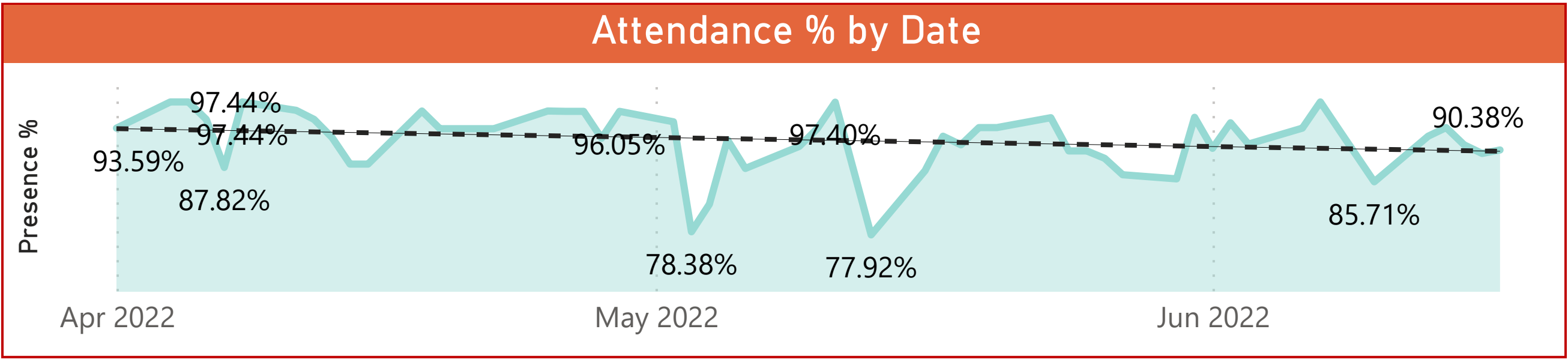
01/04/2022



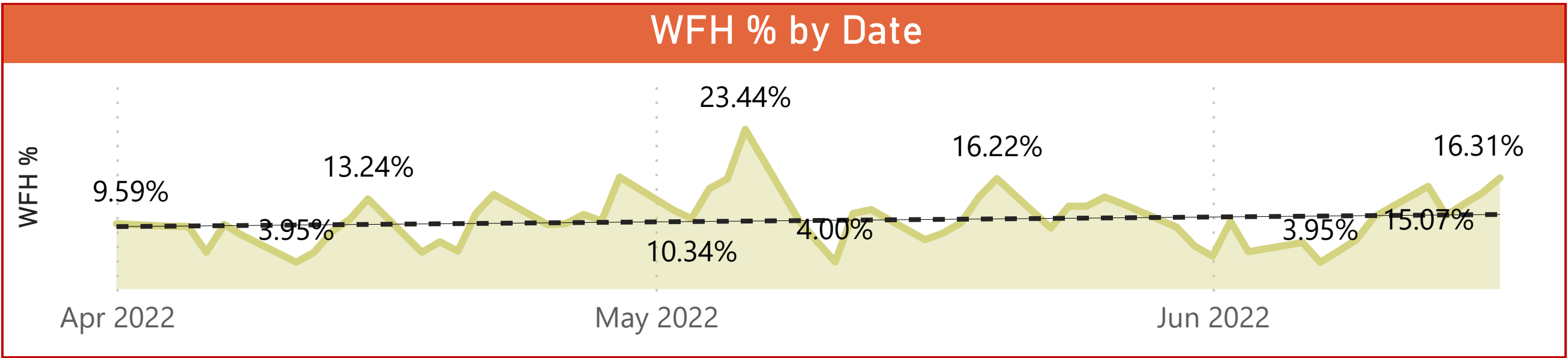
01/06/2022



Name	Presence %	WFH %	SL %
Alexander Davenport	100.00%	100.00%	0.00%
Alyson Huber	100.00%	0.00%	0.00%
Charity Singleton	100.00%	0.00%	0.00%
Ciara Allison	100.00%	0.00%	0.00%
Greta Horton	100.00%	4.76%	0.00%
Gustavo Ritter	100.00%	100.00%	0.00%
Isabella Pittman	100.00%	0.00%	0.00%
Isiah Small	100.00%	0.00%	0.00%
Jaime Ritter	100.00%	0.00%	0.00%
Jarvis Singh	100.00%	0.00%	0.00%
Julien Hamilton	100.00%	0.00%	0.00%
Keaton Nixon	100.00%	0.00%	0.00%
Leslie Navarro	100.00%	100.00%	0.00%
Loki Lal	100.00%	1.79%	0.00%
Lyric Bartlett	100.00%	1.79%	0.00%
Total	91.83%	10.00%	1.10%

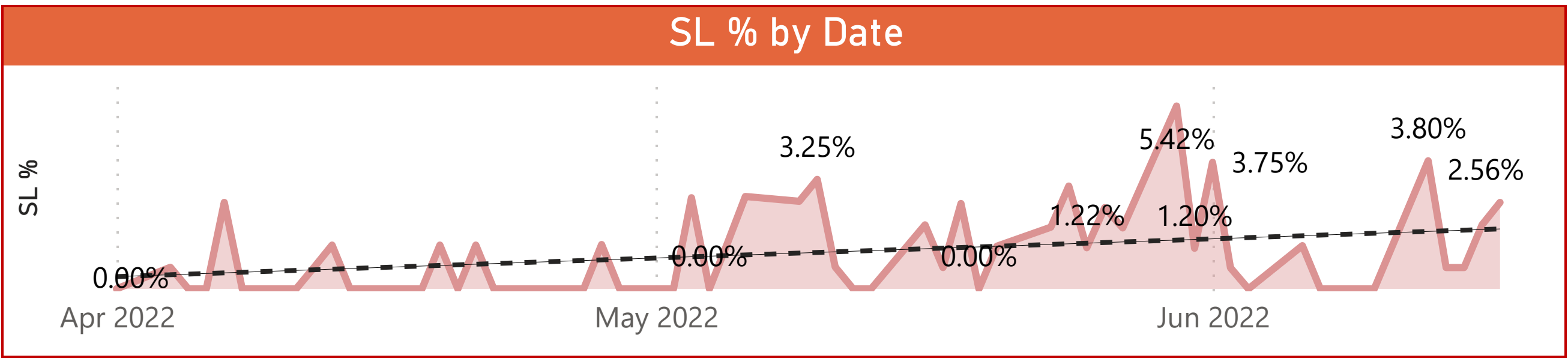


Day of week	Presence %
Mon	93.21%
Tue	93.03%
Wed	92.11%
Thu	90.72%
Fri	90.19%
Total	91.83%



Day of week	WFH %
Fri	13.01%
Thu	11.51%
Mon	8.77%
Wed	8.43%
Tue	8.11%
Total	10.00%

Name	01 April 2022	04 April 2022	05 April 2022
Aditya Walls			
Adriel Pace	P	P	P
Adyson Moyer	P	P	P
Alexander Davenport			
Alyson Huber			
Ana Little	P	P	HPL
Andrew Cummings	P	P	P
April Ayers	P	P	P



Day of week	SL %
Mon	1.62%
Tue	1.22%
Thu	1.05%
Wed	0.93%
Fri	0.70%
Total	1.10%

SL - Sick Leave, WFH - Work From Home