

PIZZA SALES REPORT

JAN '15 - DEC '15

Pizza Category

All

BUSIEST DAYS & TIMES

DAYS

Fridays and Saturdays were the most popular days to order a pizza.

MONTHLY

There were maximum orders from month of July and January.

SALES PERFORMANCE

CATEGORY

Classic Category is the most popular pizza category, with 27% of total sales

SIZE

Large size pizza is the most popular pizza size with 46% of total sales

817.9K

Total Revenue

38.31

Avg Order Value

49,574

Total Pizzas Sold

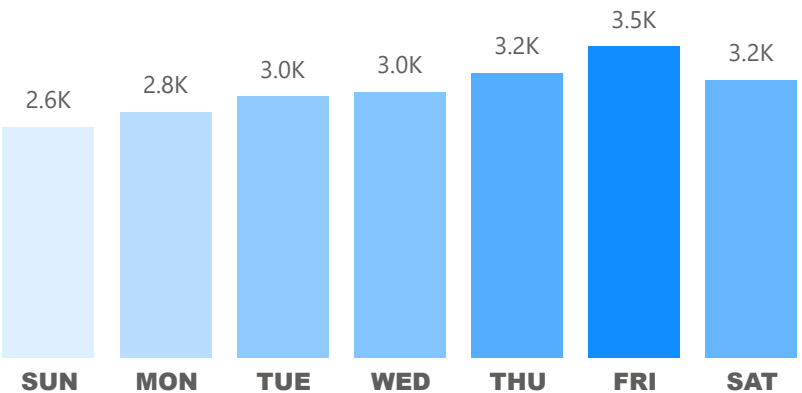
21,350

Total Orders

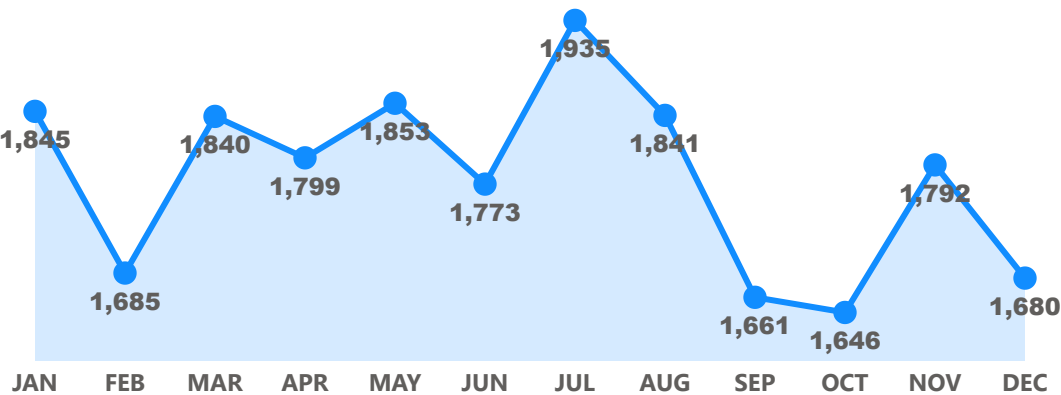
2.3

Avg Pizzas per Order

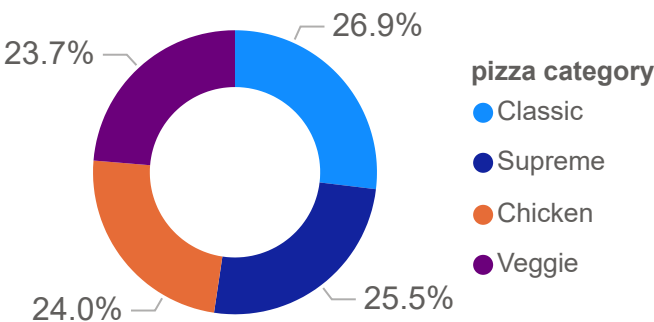
Total Orders by Order Day



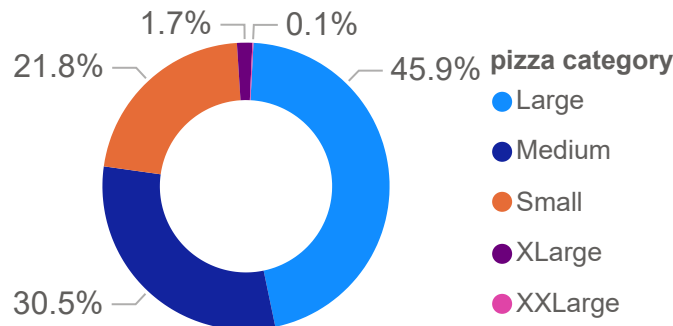
Total Orders by Order Month



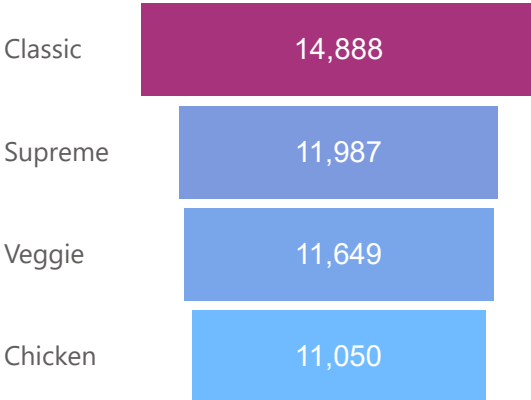
Total Revenue by Pizza Category



% of Sales by Pizza Category



Total Pizzas Sold by Pizza Category



Build visuals with your data

Select or drag fields from the **Data** pane onto the report canvas.

