

Years

2019

2020

Quarter

QTR 1

QTR 2

QTR 3

QTR 4

Rank

Store 1

Store 2

Store 3

Store 4

127.41M

Total Revenue

39.04K

Average Revenue

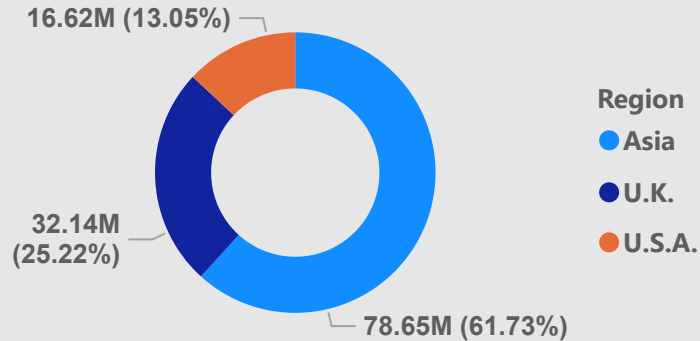
9

Total Country

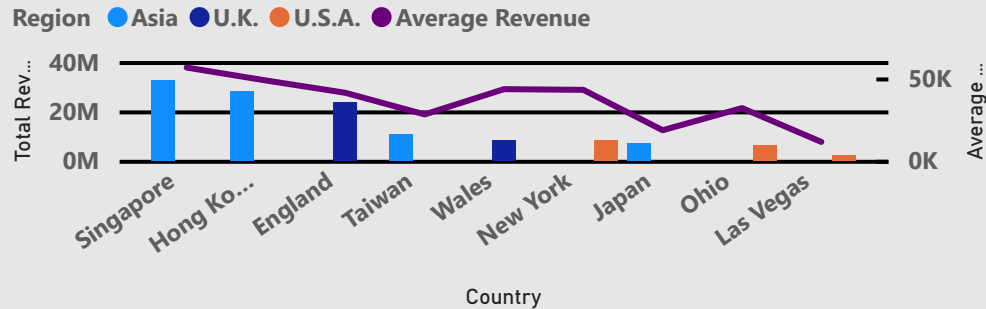
3264

Total Transaction

Total Revenue by Region



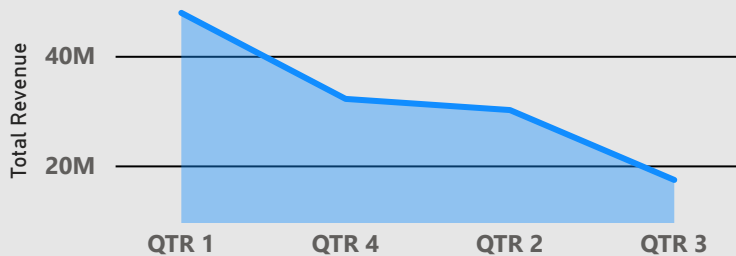
Total Revenue and Average Revenue by Country and Region



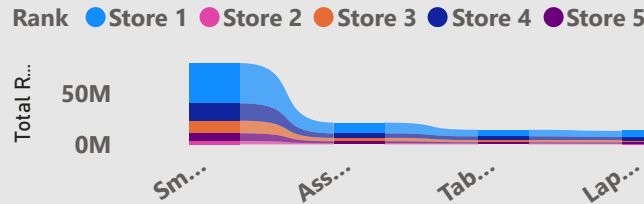
Total Revenue by Store



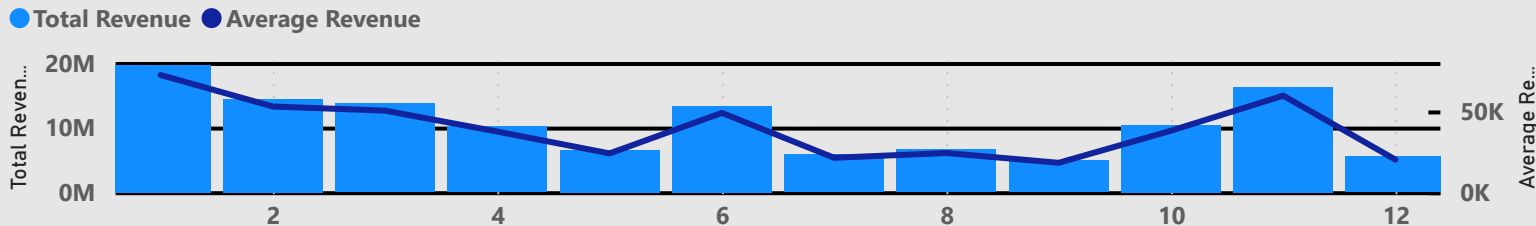
Total Revenue by Quarter



Total Revenue by Products and Rank



Total Revenue and Average Revenue by Month



Sales Reps	Total Transaction	Total Revenue
Aaron C.	192	2,163,330.7
Andrew T.	192	20,920,686.9
Bryan K.	192	8,273,187.8
Claire P.	192	6,930,946.2
Dennis C.	192	8,649,488.0
Edson L.	192	3,453,300.7
Emma J.	192	2,200,990.7
George C.	192	6,147,842.0
Jansen B.	192	13,743,773.0
Jason W.	192	8,313,976.4
Louis N.	192	19,008,610.8
Michelle L.	192	3,384,749.7
Simon W.	192	3,112,132.0
Toshiro T.	192	3,919,573.1
Trevor P.	192	8,352,822.3
Total	3264	127,414,058.9