

BANGLADESH UNIVERSITY OF BUSINESS AND TECHNOLOGY (BUBT)



DOCUMENTATION ON UNIVERSITY MANAGEMENT SYSTEM (ANNEX BUBT)

Course Name: Software Development II

Course Code: CSE 200

Submitted by,

Name	ID
Abdul Kader	17182103236
Tanjib Jahangir Tushar	17182103231
Dil Afrose Roshne	17182103235
Md. Saidul Islam Talukder	17182103257

Submitted to,

Nahid Anwar

Assistant Professor on Bangladesh
University of Business and Technology
(BUBT)

Department of CSE

Date of Submission: 24 February 2020

INTRODUCTION

- This system is user friendly to use for student and teacher.
- It has three-part Student, Teacher and Admin.
- Student and Teacher can Sign up their account by Registration.
- Admin Account is Defined in Program by Developer.

APPLICATION MAIN FROM:



STUDENT

- Student can create an Account by using University Student ID number.
- Student can view their information by login with Student ID and valid password.
- They can't write Data but they have access to read their information.


WHEN A STUDENT SUCCESSFULLY LOGIN

- They can see their name in top of the page.
- They can see their Routine, Summery, Present Course and Previous Course information

STUDENT LOGIN FORM:

Students Login Page

STUDENT LOGIN



Sign up

Student ID

Password

Cancel Login

STUDENT REGISTRATION FORM:

Student Registration Page

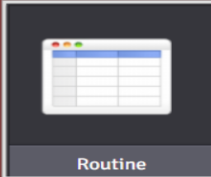


STUDENT REGISTRATION PAGE

Enter Your University ID	<input type="text"/>
Name	<input type="text"/>
Department	<input type="text"/>
Intake/Sec	<input type="text"/>
Phone No	<input type="text"/>
Email	<input type="text"/>
Password	<input type="password"/>
Comfirm Password	<input type="password"/>
<input type="button" value="Cancel"/> <input type="button" value="Submit"/>	

STUDENT MAIN FROM:

Student Main Page

ABDUL KADER

 Routine	 Summary	 Present Courses	 Previous Course
--	--	---	--

STUDENT ROUTINE:

Student's Routine								
Home Summary Present Course Previous Course About								
Student's Routine								
Day/Time	08:30 AM to 09:30 AM	09:35 AM to 10:35 AM	10:40 AM to 11:40 AM	11:45 AM to 12:45 PM	01:15 PM to 02:15 PM	02:20 PM to 03:20 PM	03:25 PM to 04:25 PM	04:30 PM to 05:30 PM
SAT		CSE 223 ASH 809[C-1] 38(6)	CSE 207 AAG 809[C-1] 38(6)	CSE 215 SPS 910[C-1] 38(6)				
SUN					CSE 207 AAG 906[C-1] 38(6)	CSE 207 AAG 318[C-1] 38(6)	CSE 209 SKR 316[C-1] 38(6)	
MON						CSE 215 SPS 809[C-1] 38(6)	CSE 223 ASH 906[C-1] 38(6)	CSE 224 ASH 620[C-1] 38(6)
TUE					CSE 209 SKR 809[C-1] 38(6)	CSE 208 AAG 418[C-1] 38(6)	CSE 208 AAG 418[C-1] 38(6)	CSE 208 AAG 418[C-1] 38(6)
WED			CSE 215 SPS 910[C-1] 38(6)	CSE 223 ASH 219[C-1] 38(6)	CSE 209 SKR 809[C-1] 38(6)	CSE 200 NAR 416[C-1] 38(6)		
THR								
FRI								

STUDENT SUMMERY:

Summary Page	
Home Routine Present Course Previous Course About	
SUMMARY INFORMATION	
NAME	Abdul Kader
ID	17182103236
INTAKE/SEE	38-6
CGPA	3.68
EMAIL	abdulkadirshohan@gmail.com
MOBILE NO	01766614798

PRESENT COURSES INFORMATION:

Present Course Information


Home

Summary

Routine

Previous Course

About



CURRENT SEMESTER COURSE

	Course Code	Course Title	Credit	Intake-Sec	Mid	Final	Out of 30
▶	CSE 207	Database Systems	3	38-6	20	29	29
	CSE 208	Database Systems Lab	1.5	38-6	22	34	26
	CSE 209	Data Communication	3	38-6	0	0	0
	CSE 224	Numerical Analysis Lab	0.75	38 - 6	22		

PREVIOUS COURSES INFORMATION:

Previous Course Information


Home

Summary

Present Course

Routine

About



PREVIOUS COURSE INFORMATION

	Course Code	Course Title	Credit	Intake-Sec	Mid	Final	Out of 30
▶	ACT 201	Accounting Fundamentals	2	38-6	25	30	25
	CSE 205	Digital Logic Design	3	38-6	20	35	27
	CSE 206	Digital Logic Design Lab	1.5	38-6	18	25	27
	CSE 241	Algorithms	3	38-6	19	28	27
	CSE 242	Algorithms Lab	1.5	38-6	27	35	30
	MAT 231	Complex Variable and Fourie...	3	38-6	20	30	25

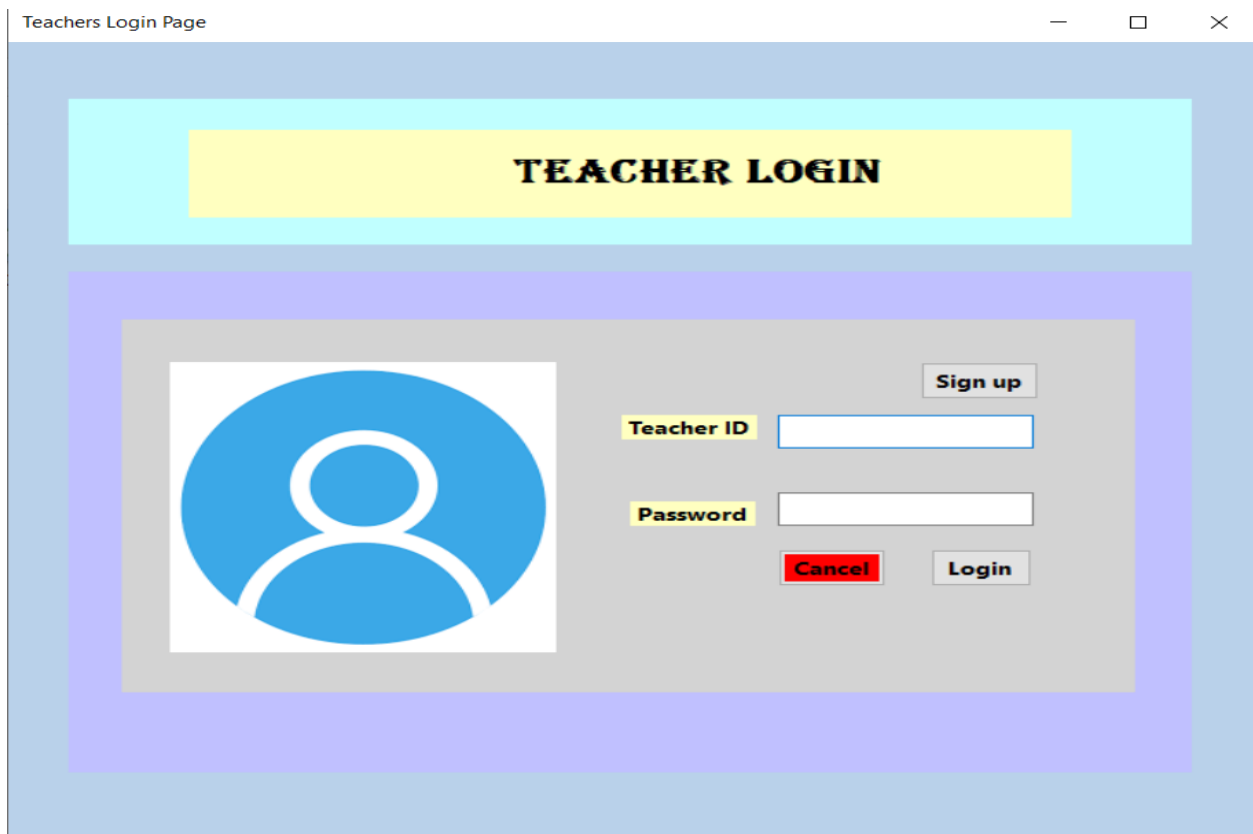
TEACHER

- Teacher can create an Account by using University Teacher ID number.
- They may have access to read and write but has some restriction.

WHEN A TEACHER SUCCESSFULLY LOGIN

- They can see their name in top of the page.
- They can see their list of course has taken by this teacher, also see their Profile.
- They can see the button for added delete or modify Student marks. Update button is work for those Course which Courses are taken by this teacher and they can able to see all Student marks.

TEACHER LOGIN FROM:



The screenshot displays a web browser window titled "Teachers Login Page". The page features a light blue background. At the top, there is a yellow rectangular box with the text "TEACHER LOGIN" in bold black letters. Below this, a purple rectangular box contains a gray rectangular area. Inside the gray area, on the left, is a blue circular icon with a white person silhouette. To the right of the icon, there are two input fields: "Teacher ID" and "Password", both with yellow labels. Below the "Password" field are two buttons: a red "Cancel" button and a gray "Login" button. Above the "Password" field is a gray "Sign up" button.

TEACHER REGISTRATION FORM:

Teachers Registration Form

TEACHER REGISTRATION PAGE

Enter Teacher ID

Name

Department

Phone No

Email

Password

Comfirm Password

Cancel

Submit

TEACHER MAIN FORM:

Teacher Main Page

MR X

Log Out

Update Students Marks

MY PROFILE

Name : Mr X

Email : mrx@gmail.com

Phone : 01700000000

Number of Courses : 1

LIST OF YOUR COURSES

	Course Code	Course Title	Credit	Intake-Sec	Department
>	CSE 200	Software Development II	0.75	38-6	CSE
+					

UPDATE STUDENT MARKS:

Update Student's Mark Page

Enter Your Course Code To Update

CSE 200

Student ID

Course Code

Mid

Final

Out Of 30

Total

Student ID	Course Code	Mid	Final	Out Of 30	Total
17182103236	CSE 200	27	37	30	94


ADMIN

- Admin has full control of this system.
- Admin has no registration from. Admin is defined in program by programmer.
- Admin can add course for teacher also can delete or modify Teacher Courses.
- There are two Button for view list of Teacher and Student. By given the Department code Admin can able to view the all list of Student/Teacher in this Department. Then Admin can delete/upgrade Student or Teacher Account. Admin also can see the Number of Teacher/Student in this Department.

ADMIN LOGIN FROM:

Admin Login Page

ADMIN LOGIN



Admin ID

Password

Cancel

Login

ADMIN MAIN FROM:

The screenshot displays a web application interface for managing courses and teachers. The interface is divided into several sections:

- Top Navigation Bar:** Contains the text "Admin Main Page" on the left and a "Logout" button on the right.
- Sidebar (Left):** Contains a "ADMIN HOME PAGE" link and a "Add Course For Teacher" button. Below these are two buttons: "List of Students" and "List of Teachers".
- Main Content Area:** Features a heading "LIST OF ALL TEACHERS COURSES" above a table. The table has five columns: "Teacher Name", "Teacher ID", "Course Code", "Intake-Sec", and "Department". The first row of data shows "Mr X" as the teacher name, "1234" as the teacher ID, "CSE 200" as the course code, "38-6" as the intake-section, and "CSE" as the department. Below the table is a large gray rectangular area.

The table data is as follows:

Teacher Name	Teacher ID	Course Code	Intake-Sec	Department
Mr X	1234	CSE 200	38-6	CSE

LIST OF STUDENTS FROM:

List of Student Page

Department

OK

Back

ID	Name	Intake-Sec	Phone	Email	Department
----	------	------------	-------	-------	------------

List of Student Page

ID17182103231

NameTanjib Jahingir Tusher

Intake-Sec38-6

Phone01712361283

Emailtanjib@gmail.com

DepartmentCSE

DeleteUpdate

DepartmentCSE

OK

Back

Number of Student is : 2

ID	Name	Intake-Sec	Phone	Email	Department
17182103231	Tanjib Jahingir Tusher	38-6	01712361283	tanjib@gmail.com	CSE
17182103236	Abdul Kader	38-6	01766614798	abdulkadirshohan@gmail.com	CSE

LIST OF TEACHERS FROM:

List of Teacher Page

Department OK Back

ID	Name	Phone	Email	Department
----	------	-------	-------	------------

List of Teacher Page

Department CSE OK Back

ID 1234

Name Mr X

Phone 01700000000

Email mrx@gmail.com

Department CSE

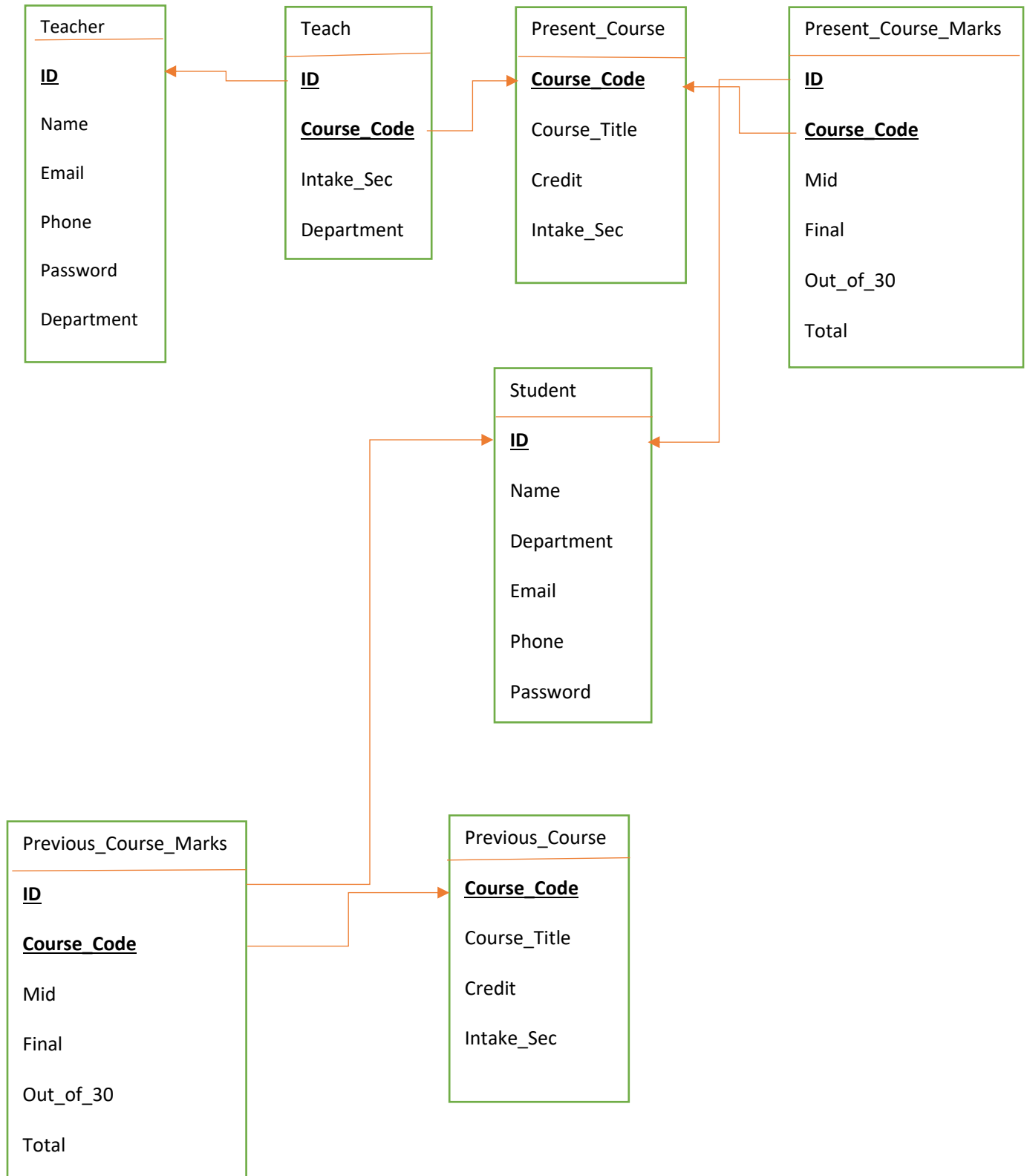
Delete Update

Number of Teacher is : 1

ID	Name	Phone	Email	Department
1234	Mr X	01700000000	mrx@gmail.com	CSE

Database Part:

Schema Diagram:



About Us:


About Us

About Us

Exit Application

THIS SYTEM DEVLEOP BY TEAM 71


LEADER



Name : Abdul Kader


ID : 17182103236

GROUP MEMBERS




Name : Tanjib Jahangir Tushar

ID : 17182103231



Name : Dil Afrose Roshne

ID : 17182103235



Name : Md. Saidul Islam Talukder

ID : 17182103257