

Uber

Comprehensive analysis of Uber's operational performance, revenue trends, rider behavior, vehicle contribution, and location-based demand to support data-driven decision-making and business optimization.

[Home](#)[Overview](#)[Vehicle](#)[Revenue](#)[Rider](#)[Location](#)



Uber

Auto



Completed

Ride which completed successfully.



Cancelled

Ride which Cancel by any reason.



Incomplete

Ride which is incomplete due to any issue.



93K
Completed



57K
Lost Bookings



51.85M
Revenue



2.51M
Total Distance



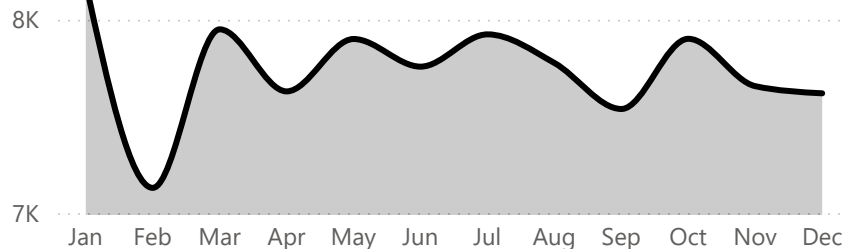
24.64
Avg Distance

93K

Completed Bookings

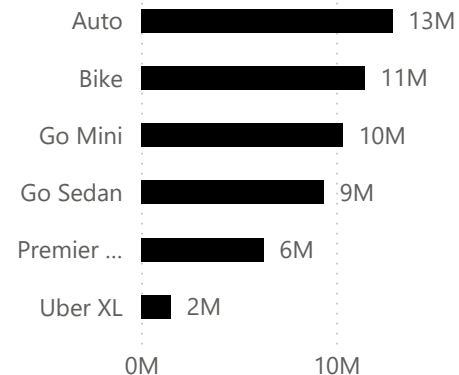
Month

Quarter



Revenue

by Vehicle Type

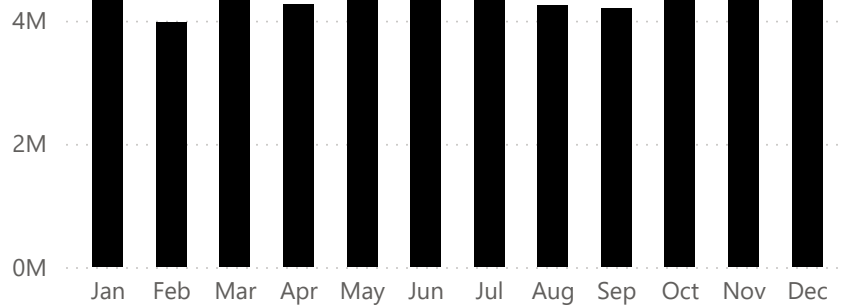


51.85M

Revenue

Month

Quarter



Khandsa

Top Picked
600



Ashram

Top Drop
592



4.40

Average of Customer Rating

4.23

Average of Driver Ratings



Uber

Auto



Completed

Ride which completed successfully.



Cancelled

Ride which Cancel by any reason.



Incomplete

Ride which is incomplete due to any issue.



93K
Completed



57K
Lost Bookings



51.85M
Revenue



2.51M
Total Distance



24.64
Avg Distance

IMG
▲

Vehicle

Customer Count

Revenue

Completed

Cont%

Completed Bookings by Month



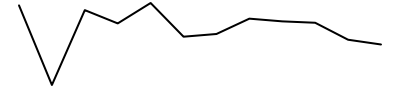
Auto

32948

12,878,422.00

23128

100.00%



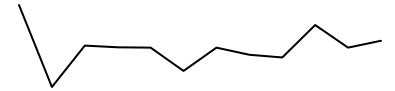
Go Mini

28358

10,338,496.00

18529

100.00%



Bike

29138

11,456,182.00

20560

100.00%



Premier Sedan

16827

6,275,332.00

11247

100.00%



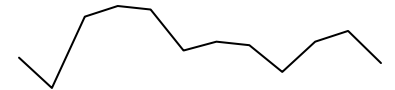
Uber XL

4447

1,528,032.00

2783

100.00%



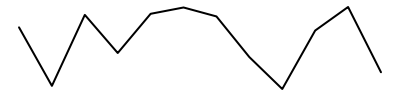
Go Sedan

23330

9,369,719.00

16666

100.00%



Total

104114

51,846,183.00

92551

100.00%





Uber

Auto



Completed

Ride which completed successfully.



Cancelled

Ride which Cancel by any reason.



Incomplete

Ride which is incomplete due to any issue.



93K
Completed



57K
Lost Bookings



51.85M
Revenue



2.51M
Total Distance



24.64
Avg Distance

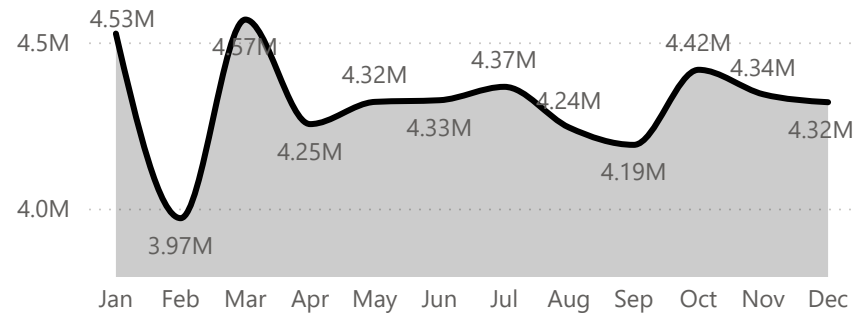
Revenue

51.85M

Monthly and Quarterly Revenue

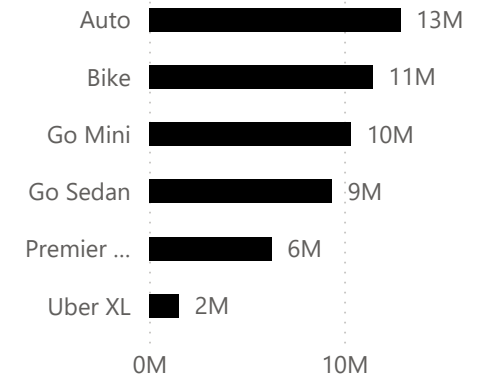
Month

Quarter



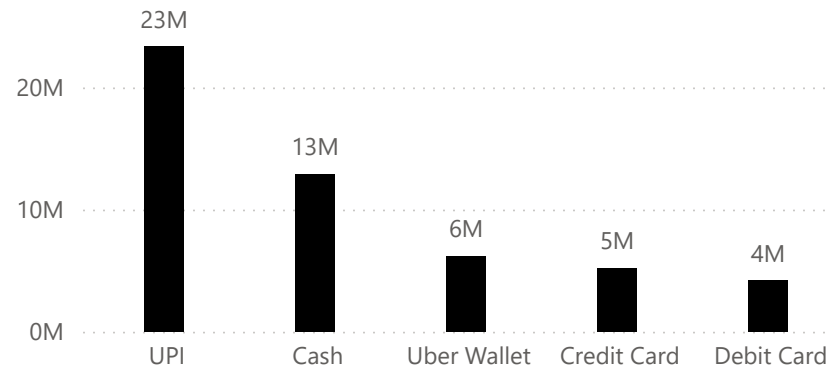
Revenue

by Vehicle Type



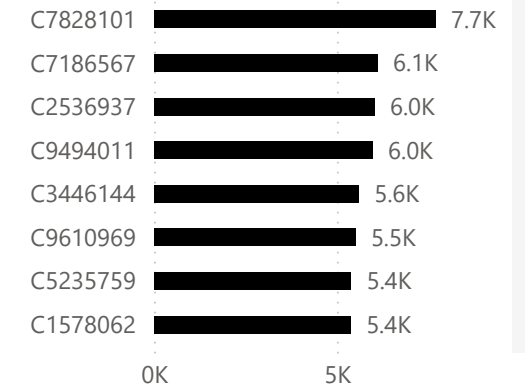
Revenue

By Payment Method



Revenue

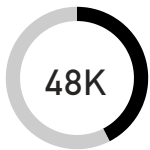
by Customer





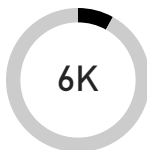
Uber

Auto



First Time

Rider who take ride first time.



Return Rider

Rider who take ride to times.



Regular Rider

Rider who take ride 3 or more times.



93K
Completed



57K
Lost Bookings



51.85M
Revenue



2.51M
Total Distance



24.64
Avg Distance

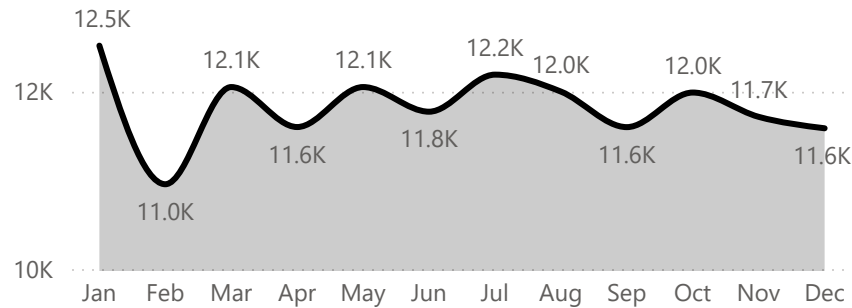
Customer

104K

Monthly and Quarterly Customers

Month

Quarter



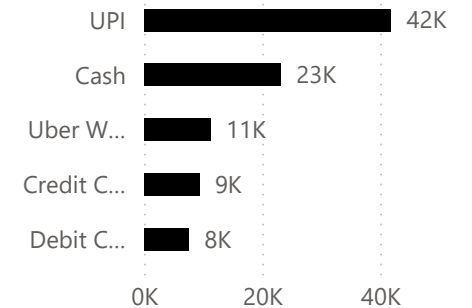
Customer

Information in detail

Customer	Revenue	Completed	Lost	Avg Distance	Total
C7828101	7,683.00	6		31.09	
C7186567	6,101.00	3		27.06	
C2536937	6,019.00	3		36.48	
C9494011	5,966.00	3		39.47	
C3446144	5,589.00	3		17.93	
C9610969	5,494.00	3		22.04	
C5235759	5,379.00	3		13.82	
Total	51,846,183.00	92551	56817	24.64	2,5

Customers

by Payment Method



Cancel Rides

By Reason

Driver	Booking Count
	29942
Customer related issue	6835
The customer was coughing/sick	6751
Personal & Car related issues	6724
More than permitted people in there	6684
Total	56817

Incomplete

Driver

Customer



Uber

Auto



Completed

Ride which completed successfully.



Cancelled

Ride which Cancel by any reason.



Incomplete

Ride which is incomplete due to any issue.



93K
Completed



57K
Lost Bookings



51.85M
Revenue



2.51M
Total Distance



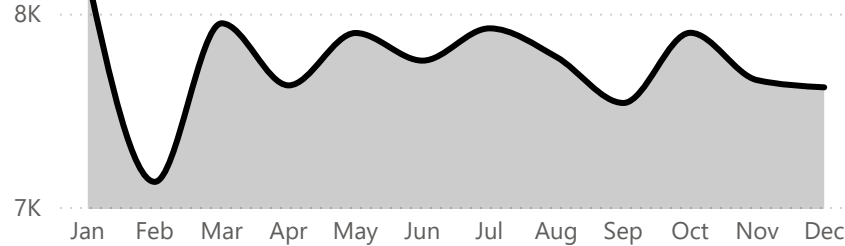
24.64
Avg Distance

93K

Completed Bookings

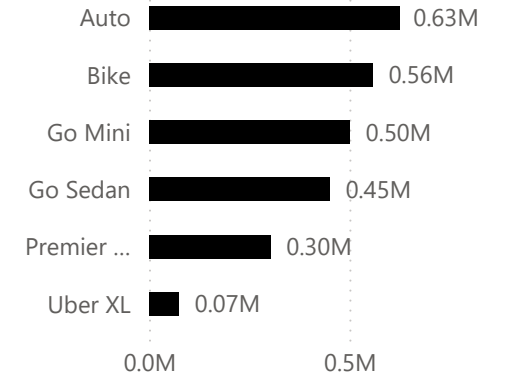
Month

Quarter



Total Distance

by Vehicle Type



Time_Slot	Sun	Mon	Tue	Wed	Thu	Fri	Sat
12 PM - 03 PM	2868	2726	2802	2766	2762	2772	2811
12 AM - 03 AM	562	553	628	570	581	601	576
09 PM - 12 AM	2372	2361	2337	2337	2359	2304	2233
09 AM - 12 PM	3813	3732	3755	3634	3751	3719	3792
06 PM - 09 PM	4731	4731	4798	4758	4796	4563	4687
06 AM - 09 AM	2313	2335	2397	2444	2388	2232	2360
03 PM - 06 PM	4160	4066	4194	4020	4148	4141	4148
03 AM - 06 AM	812	764	831	806	738	765	774

Total Distance

by Vehicle Type

