

Week_number2	Current_week_revenue	Previous_week_revenue	WoW_revenue
52	933134	1070439	-12.8%
51	1070439	1026549	4.3%
50	1026549	980152	4.7%
49	980152	1008777	-2.8%
48	1008777	1047120	-3.7%
47	1047120	1078915	-2.9%
46	1078915	1094927	-1.5%
45	1094927	1063063	3.0%
44	1063063	934631	13.7%
43	934631	1080205	-13.5%
42	1080205	982974	9.9%
41	982974	994114	-1.1%
40	994114	994184	-0.0%
39	994184	1117638	-11.0%
38	1117638	1097403	1.8%
37	1097403	1078573	1.7%
36	1078573	1116901	-3.4%
35	1116901	1085576	2.9%
34	1085576	1074741	1.0%
33	1074741	1015951	5.8%
32	1015951	1182652	-14.1%
31	1182652	1040273	13.7%
30	1040273	1041929	-0.2%
29	1041929	1153365	-9.7%

# CREDIT CARD TRANSACTION REPORT

Revenue

55M

Transcription

45M

Interest

8M

Trandcition\_count

656K

card_category	Sum of Revenue	Sum of total_trans_amt	Sum of interest_earned
---------------	----------------	------------------------	------------------------

Blue	46139398	36957875	6,495,887.74
------	----------	----------	--------------

Gold	2454072	2024078	373,784.16
------	---------	---------	------------

Platinum	1135608	953314	161,629.05
----------	---------	--------	------------

Silver	5586332	4586746	812,081.28
--------	---------	---------	------------

Total	55315410	44522013	7,843,382.23
-------	----------	----------	--------------

Q4

Q3

Q2

Q1

week\_start\_date

All

F

M

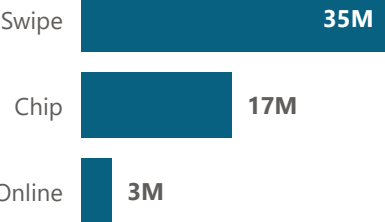
Silver

Blue

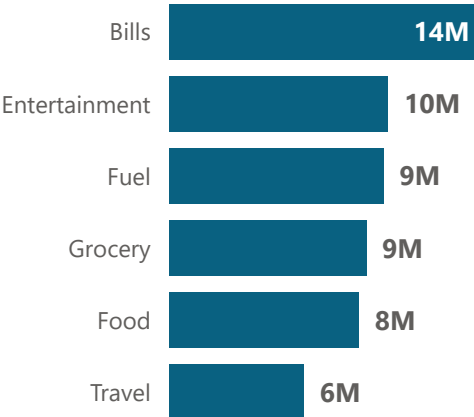
Gold

Pla...

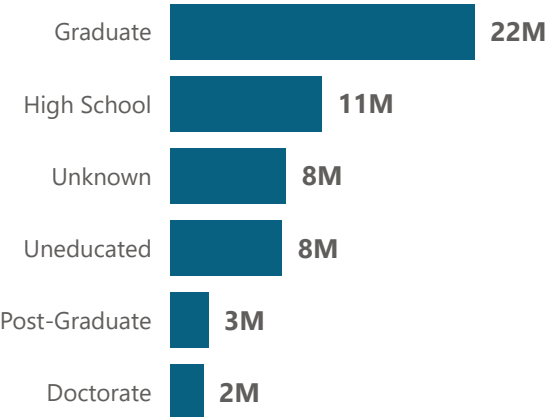
## Sum of Revenue by use\_chip



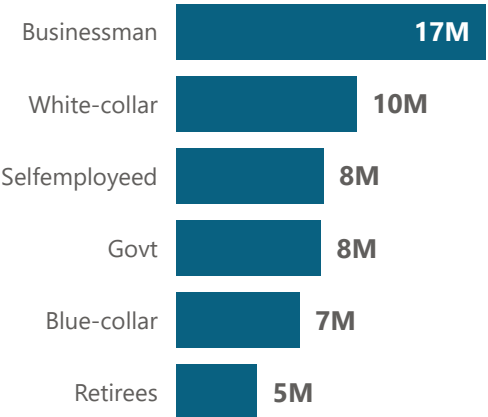
## Sum of Revenue by exp\_type



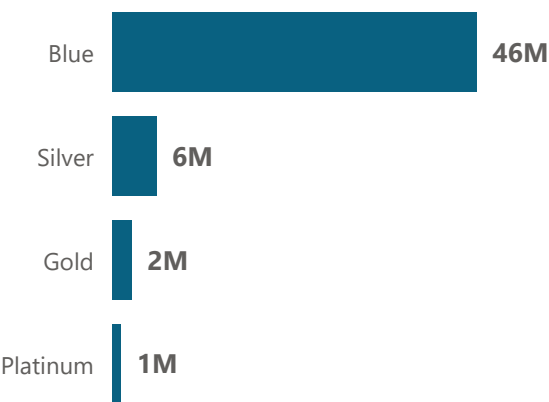
## Sum of Revenue by education\_level



## Sum of Revenue by customer\_job

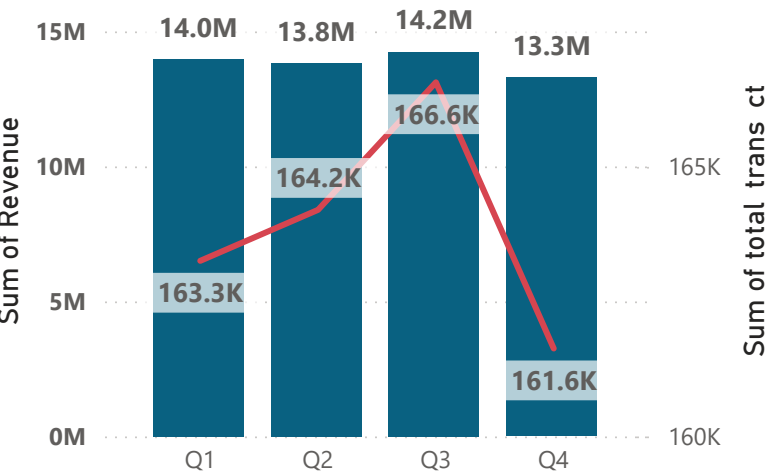


## Sum of Revenue by card\_category



## QTR Revenue and Sum of total transiction count

Sum of Revenue Sum of total\_trans\_ct



# CREDIT CARD CUSTOMER REPORT

Q4

Q3

Q2

Q1

week\_start\_date

All

Revenue

55M

Income

588M

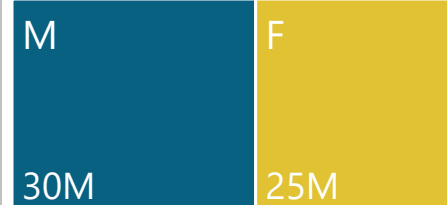
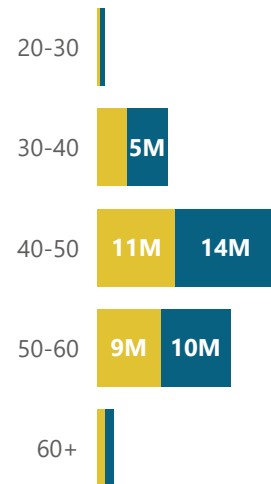
Interest

8M

Satisfaction

3.19

Revenue by Age



Swipe

Online

Chip

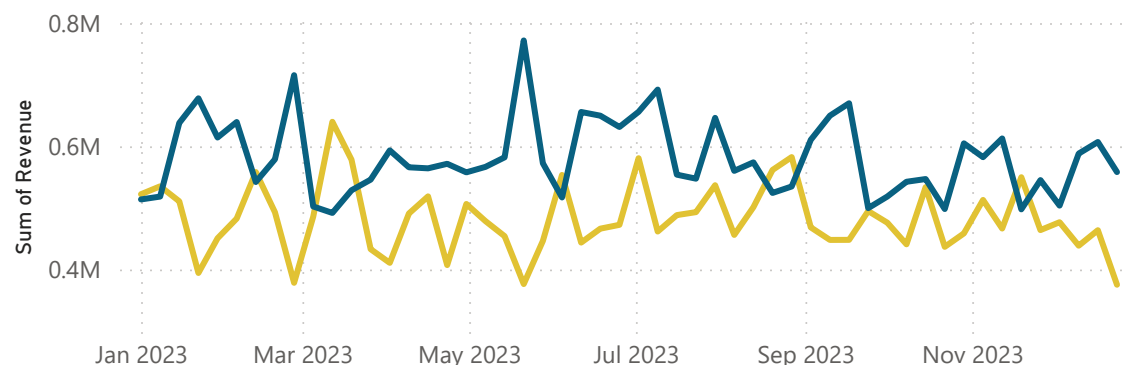
Silver

Blue

Gold

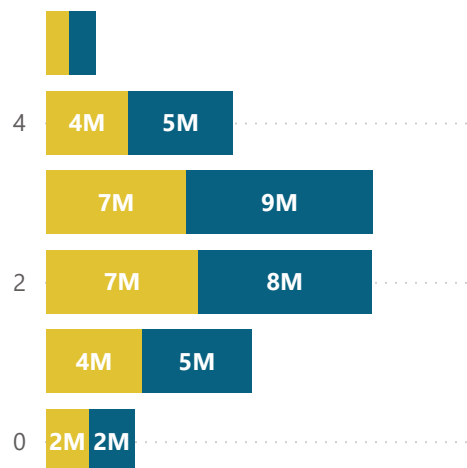
Pla...

Revenue by Year

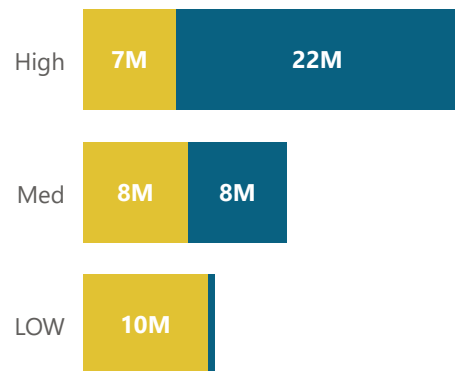


customer_job	Sum of Revenue	Sum of interest_earned	Sum of income
Blue-collar	6904279	952,800.57	73516911
Businessman	17387832	2,539,390.31	190350431
Govt	8111701	1,160,016.37	90834727
Retirees	4535184	630,359.24	49619308
Total	55315410	7,843,382.23	587599783

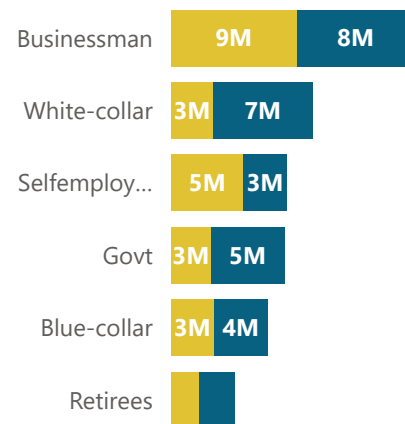
Revenue by dependent



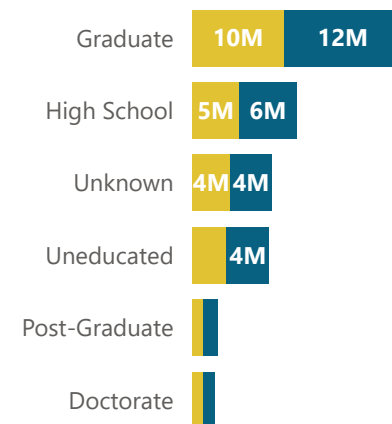
Revenue by IncomeGroup



Revenue by customer\_job



Revenue by education\_level



Revenue by state

