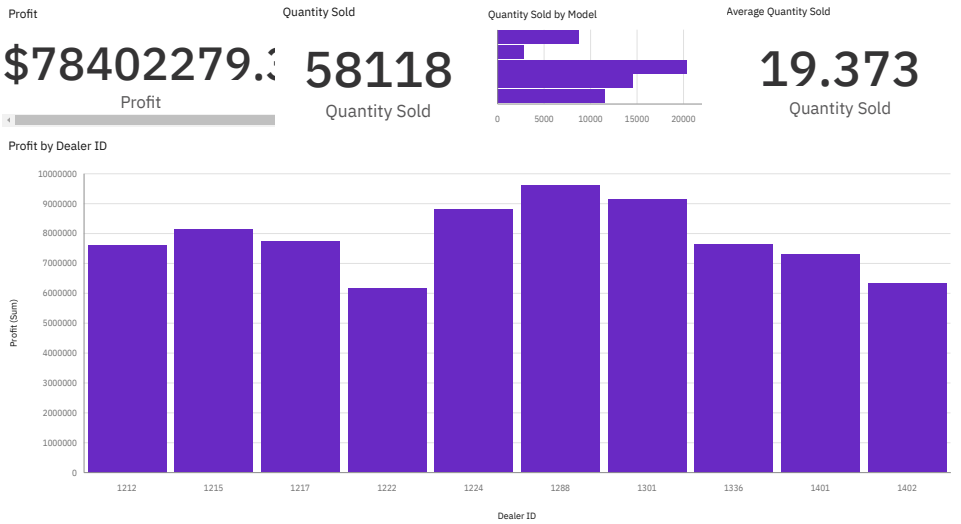


Sales

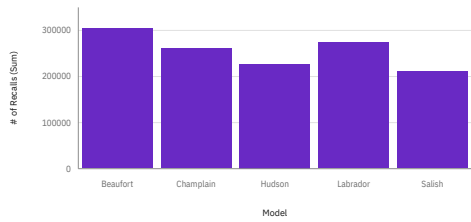


Profit by Dealer ID

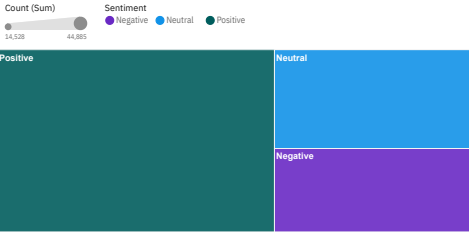
Dealer ID	Profit (\$)
1212	~7,500,000
1215	~8,000,000
1217	~7,500,000
1222	~6,000,000
1224	~8,500,000
1288	~9,500,000
1301	~9,000,000
1336	~7,500,000
1401	~7,000,000
1402	~6,000,000

Services

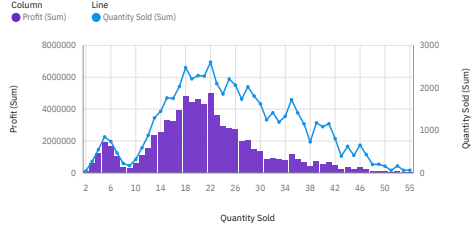
of Recalls by Model



Count for Sentiment



Quantity Sold and Profit by Quantity Sold



of Recalls by Affected System and Model

