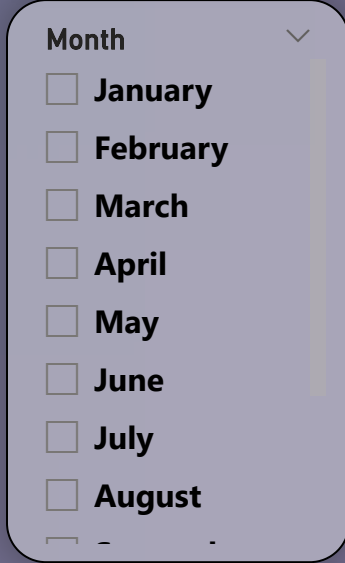
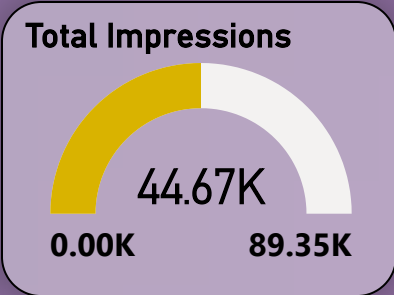
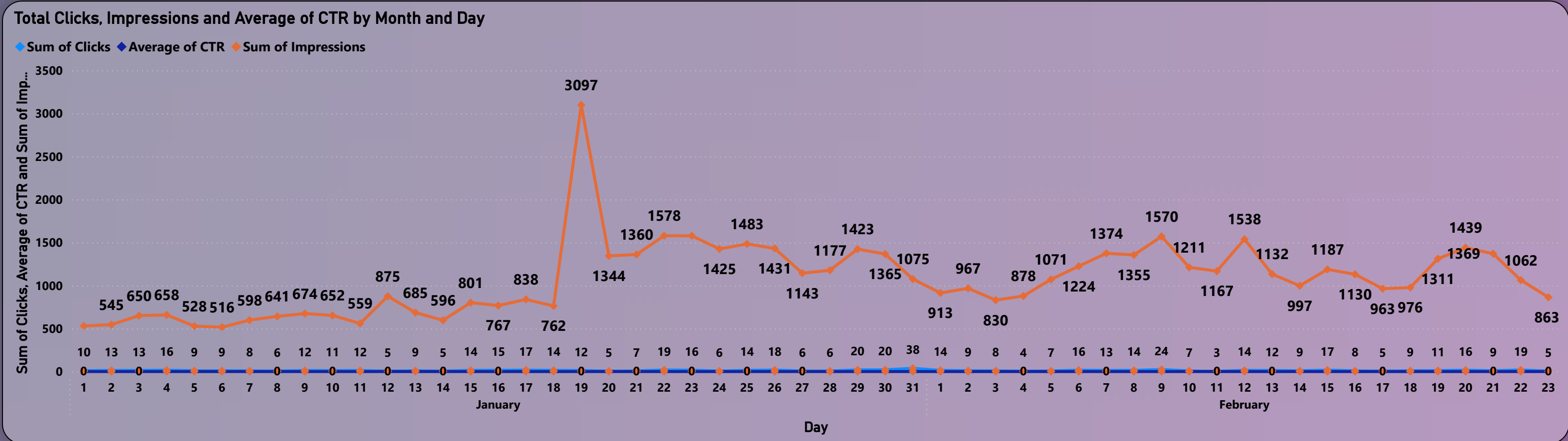


Infina Health Website Performance Analysis Dashboard



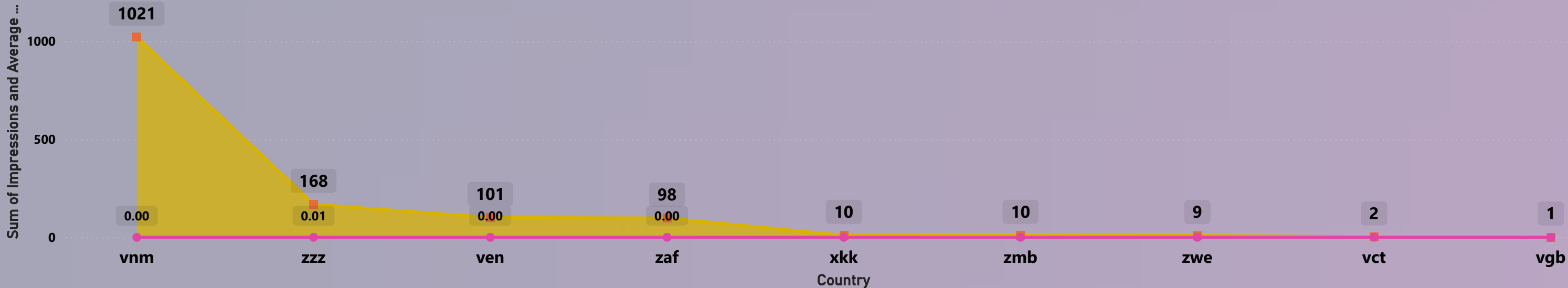
Total Clicks and Impressions by Device

URL	Sum of Impressions	Sum of CTR	Sum of Clicks	Sum of Position
https://infinahealth.com/services/philadelphia/non-emergency-medical/	18834	48.95	71	609,426.64
https://infinahealth.com/	12237	137.33	386	248,230.06
https://infinahealth.com/services/philadelphia/paratransit-wheelchair-service/	4289	11.50	13	143,526.41
https://infinahealth.com/services/berks/paratransit-wheelchair-service/	4265	0.00	0	124,463.04
https://infinahealth.com/services/berks/non-emergency-medical/	2652	0.50	1	83,013.57
https://infinahealth.com/services/philadelphia/advanced-life-support-als/	1480	0.50	1	34,513.69
https://infinahealth.com/services/philadelphia/bariatric-transport/	1143	3.08	5	44,253.65
https://infinahealth.com/book-now/	1055	0.24	2	7,464.11
https://infinahealth.com/services/philadelphia/basic-life-support-bls/	961	3.00	3	20,356.92
https://infinahealth.com/services/philadelphia/	899	9.36	19	1,242.06
https://infinahealth.com/careers/	835	28.44	87	2,579.23
https://infinahealth.com/services/berks/special-needs-transport/	770	0.00	0	30,075.63
Total	57880	268.64	638	1,550,407.75



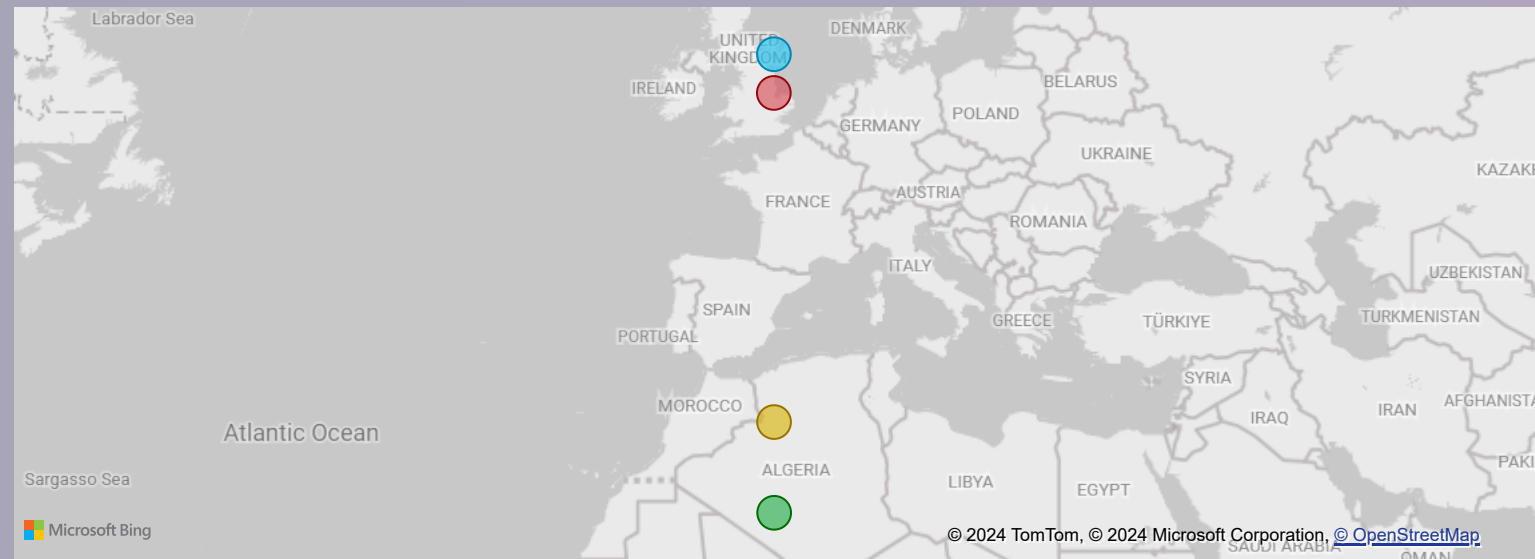
Total Impressions and Average of Clicks by Country

Sum of Impressions Average of Clicks



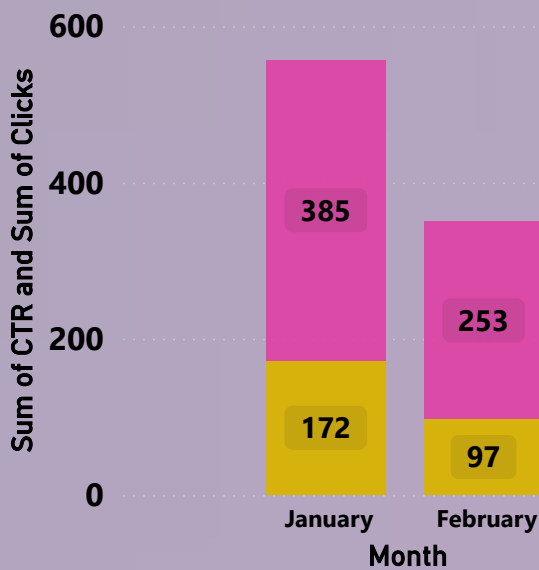
Total Impressions, Average of CTR and Sum of Clicks by Country

Country pak usa arg col gbr can cri grc ita qat sau zzz afg ago ▶

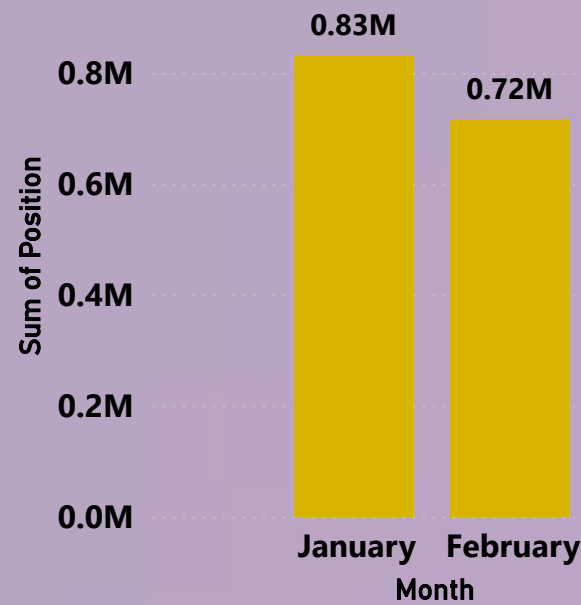


Total CTR by Month

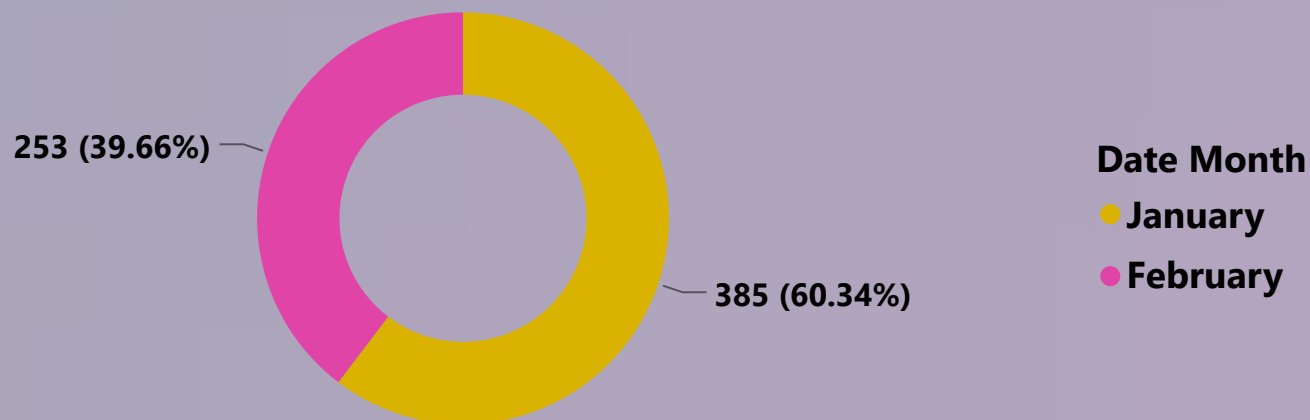
Sum of CTR Sum of Clicks



Total Position by Month



Total Clicks by Month



Total Clicks and Impressions by Device

