



# PIZZA SALES REPORT

01/Jan/2015 to 31/Dec/2015



Home



Best/Worst Seller

Category

All

Size

All

Order Date

1/1/2015



12/31/2015



817.86K

Total Revenue



38.31

Average Order Value



50K

Total Pizzas Sold



21K

Total Order



2.32

Avg Pizzas Per Order

## RUSH DAY & TIME

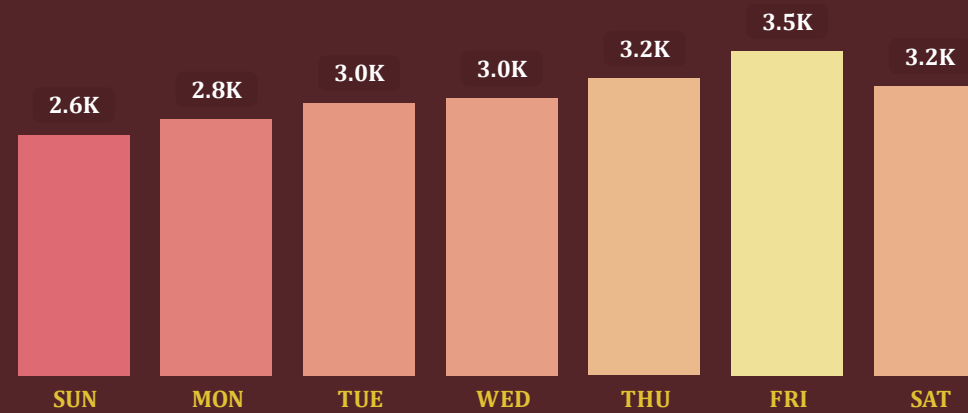
### DAILY

Orders are **Highest** on weekends, **Friday & Saturday**

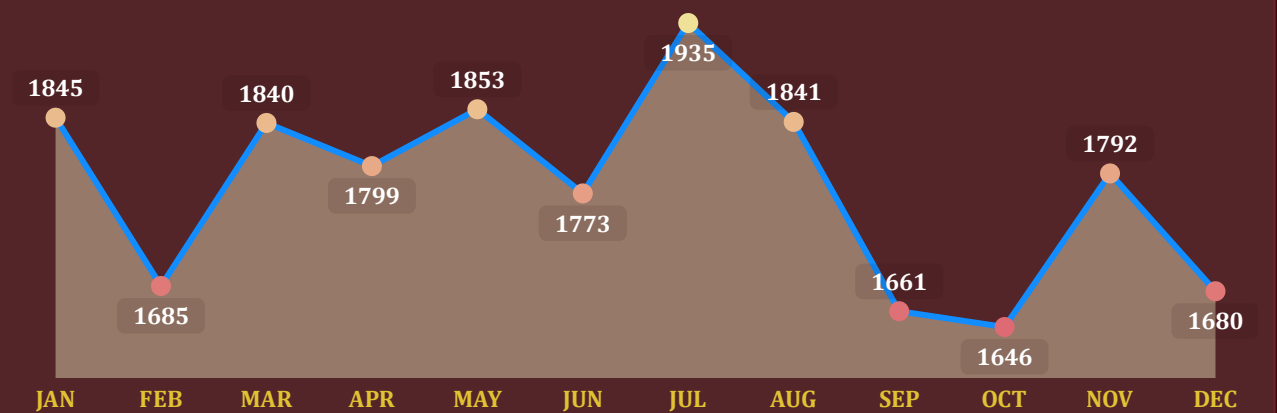
### MONTHLY

There are **Maximum** Orders from the month of **May & July**

## Daily Trend for Total Orders



## Monthly Trends for Total Orders



## SALES PERFORMANCE

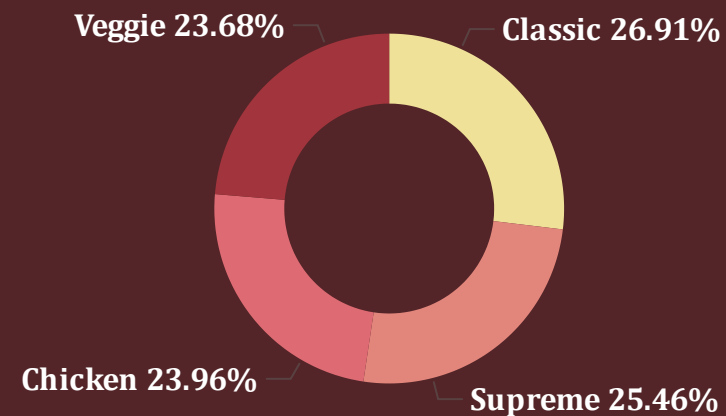
### CATEGORY

**Classic Category** contributes to **Maximum** Sales and Total Orders

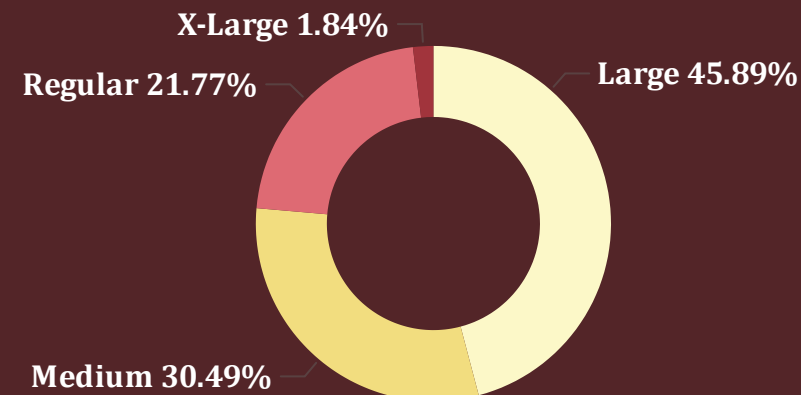
### SIZE

**Large Size Pizza** contributes to **Maximum** Sales

## Percentage of Sales by Pizza Category



## Percentage of Sales by Pizza Size



## Total Pizzas Sold by Pizza Category

Classic	14888
Supreme	11987
Veggie	11649
Chicken	11050



# PIZZA SALES REPORT

01/Jan/2015 to 31/Dec/2015



Home



Best/Worst Seller



Category

All



Size

All



Order Date

1/1/2015



12/31/2015



## BEST SELLERS

### REVENUE

The Thai Chicken Pizza contributes to **Maximum Revenue**

### QUANTITY

The Classic Deluxe Pizza contributes to **Maximum Total Quantity**

### ORDERS

The Classic Deluxe Pizza contributes to **Maximum Total Orders**

## WORST SELLERS

### REVENUE

The Brie Carre Pizza contributes to **Minimum Revenue**

### QUANTITY

The Brie Carre Pizza contributes to **Minimum Total Quantity**

### ORDERS

The Brie Carre Pizza contributes to **Minimum Total Orders**



817.86K

Total Revenue



38.31

Average Order Value



50K

Total Pizzas Sold



21K

Total Order



2.32

Avg Pizzas Per Order

### Top 5 Pizza by Revenue

The Thai Chicken P...	43K
The Barbecue Chic...	43K
The California Chic...	41K
The Classic Deluxe ...	38K
The Spicy Italian Pi...	35K

### Top 5 Pizza by Quantity

The Classic Deluxe ...	2.5K
The Barbecue Chic...	2.4K
The Hawaiian Pizza	2.4K
The Pepperoni Pizza	2.4K
The Thai Chicken P...	2.4K

### Top 5 Pizza by Orders

The Classic Deluxe ...	2.3K
The Hawaiian Pizza	2.3K
The Pepperoni Pizza	2.3K
The Barbecue Chic...	2.3K
The Thai Chicken P...	2.2K

### Bottom 5 Pizza by Revenue

The Spinach Pesto ...	16K
The Mediterranean ...	15K
The Spinach Supre...	15K
The Green Garden ...	14K
The Brie Carre Pizza	12K

### Bottom 5 Pizza by Quantity

The Soppressata Pi...	961
The Spinach Supre...	950
The Calabrese Pizza	937
The Mediterranean ...	934
The Brie Carre Pizza	490

### Bottom 5 Pizza by Orders

The Chicken Pesto ...	938
The Calabrese Pizza	918
The Spinach Supre...	918
The Mediterranean ...	912
The Brie Carre Pizza	480