

# Cucumber Report

24-Oct-2022, 12:20:29 am

**Start : Oct 24, 12:15:56.812 am**

**End : Oct 24, 12:20:26.610 am**

**Duration : 4 m 29.798 s**

*Features*

*Scenarios*

*Steps*

**PASSED - 1**

**FAILED - 1**

**SKIPPED - 0**

**PASSED - 1**

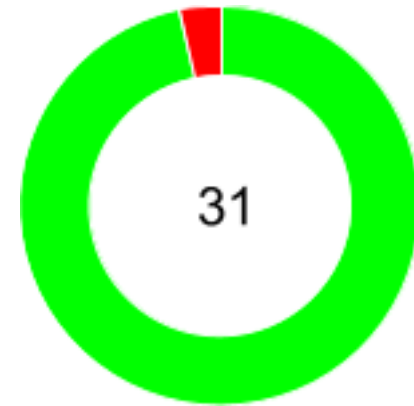
**FAILED - 1**

**SKIPPED - 0**

**PASSED - 30**

**FAILED - 1**

**SKIPPED - 0**

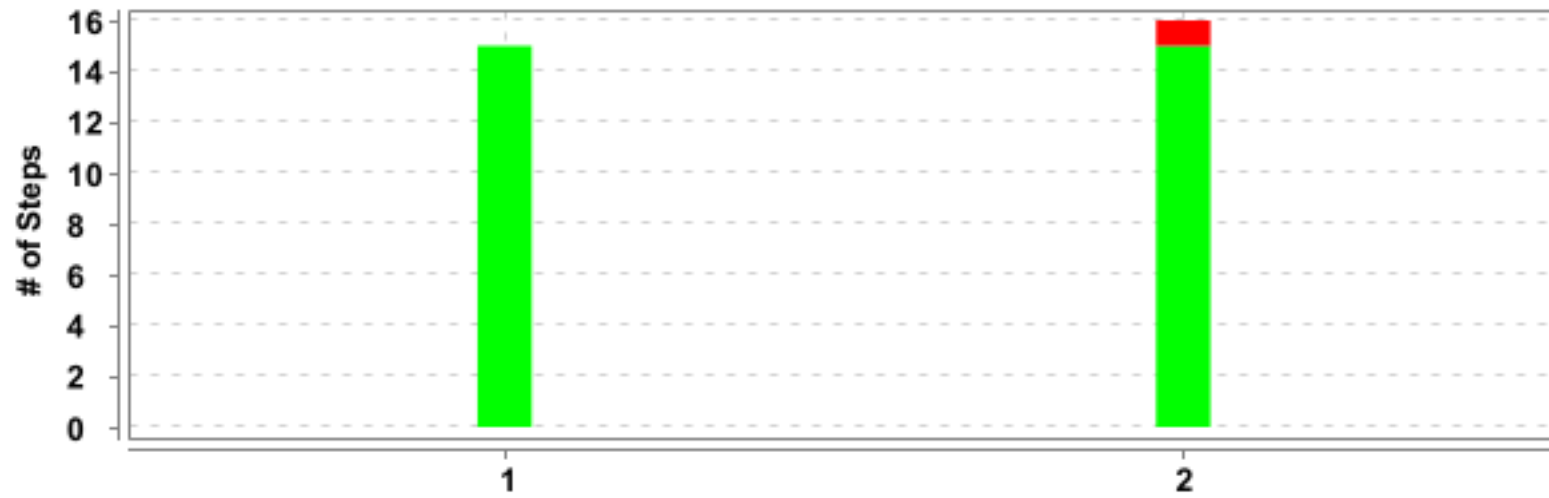


Feature		Scenario				Step			
Name	Duration	T	P	F	S	T	P	F	S
<u>Dosh Insurance Sign up</u>	2 m 9.784 s	1	1	0	0	15	15	0	0
<u>Dosh Financial Sign up</u>	2 m 19.951 s	1	0	1	0	16	15	1	0

<b>Tag</b>	<b>Scenario</b>				<b>Feature</b>			
<b>Name</b>	<b><i>T</i></b>	<b><i>P</i></b>	<b><i>F</i></b>	<b><i>S</i></b>	<b><i>T</i></b>	<b><i>P</i></b>	<b><i>F</i></b>	<b><i>S</i></b>
@dosh1	1	1	0	0	1	1	0	0
@dosh	2	1	1	0	2	1	1	0


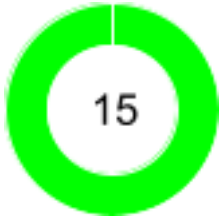


#	Feature Name	T	P	F	S	Duration
1	<u>Dosh Insurance Sign up</u>	1	1	0	0	2 m 9.784 s
2	<u>Dosh Financial Sign up</u>	1	0	1	0	2 m 19.951 s

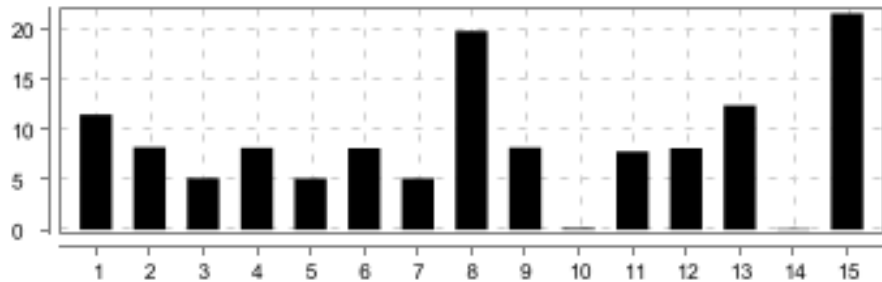
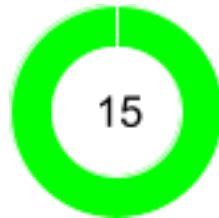


#	Feature Name	Scenario Name	T	P	F	S	Duration
1	<u>Dosh Insurance Sign up</u>	<u>Verify the Dosh Insurance Sign up</u>	15	15	0	0	2 m 9.764 s
2	<u>Dosh Financial Sign up</u>	<u>Verify the Dosh Financial Sign up</u>	16	15	1	0	2 m 19.950 s

## Dosh Insurance Sign up


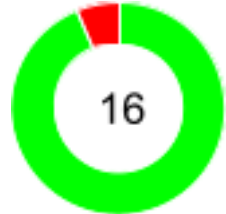
<b>PASSED</b>	<b>DURATION - 2 m 9.784 s</b>	Scenarios		Steps	
/ 12:15:56.812 am // 12:18:06.596 am /		Total - 1		Total - 15	
		Pass - 1		Pass - 15	
		Fail - 0		Fail - 0	
		Skip - 0		Skip - 0	

## Verify the Dosh Insurance Sign up

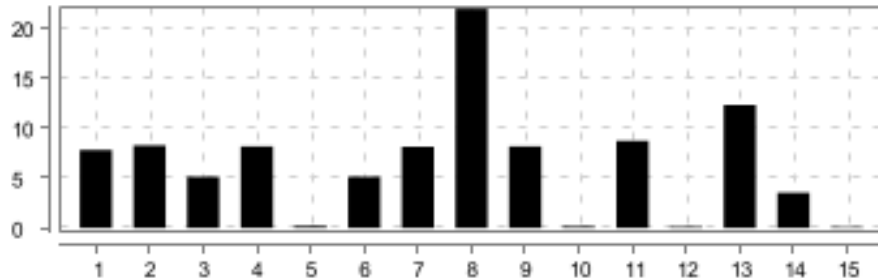
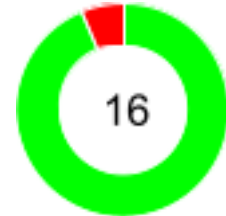
<div>PASSED</div>	<div>DURATION - 2 m 9.764 s</div>	<div></div>	<div>Steps</div> <div>Total - 15</div> <div>Pass - 15</div> <div>Fail - 0</div> <div>Skip - 0</div>	<div></div>
<div>/ 12:15:56.832 am // 12:18:06.596 am /</div>				
<div>Dosh Insurance Sign up</div>				
<div>@dosh1 @dosh</div>				

#	Step / Hook Details	Status	Duration
1	Given User Launches the Application	PASSED	11.495 s
2	And user clicks on "Sign up" button	PASSED	8.238 s
3	Then select the self registration radio button	PASSED	5.146 s
4	And user clicks on "Proceed" button	PASSED	8.158 s
5	And user Selects individual insurance as "DOSH 365 premium"	PASSED	5.138 s
6	And user clicks on "Continue" button	PASSED	8.124 s
7	And user select the pre health condition as "Yes"	PASSED	5.113 s
8	Then user select the payment method and fill the respective details "1"	PASSED	19.825 s
9	And user clicks on "Proceed" button	PASSED	8.198 s
10	Then user should able to confirm the debit details	PASSED	0.158 s
11	And user should able to complete the ID verification from "1"	PASSED	7.795 s
12	And user clicks on "Proceed" button	PASSED	8.132 s
13	And user should able to complete the "Insurance" personalization from "1"	PASSED	12.409 s
14	And user clicks on Sign up button	PASSED	0.105 s
15	And user should able to enter OTP	PASSED	21.563 s

## Dosh Financial Sign up

<b>FAILED</b>	DURATION - 2 m 19.951 s	Scenarios Total - 1 Pass - 0 Fail - 1 Skip - 0		Steps Total - 16 Pass - 15 Fail - 1 Skip - 0	
/ 12:18:06.659 am // 12:20:26.610 am /					

## Verify the Dosh Financial Sign up

<div>FAILED</div> <div>DURATION - 2 m 19.950 s</div>			<div>Steps</div> <div>Total - 16</div> <div>Pass - 15</div> <div>Fail - 1</div> <div>Skip - 0</div>	
/ 12:18:06.660 am // 12:20:26.610 am /				
Dosh Financial Sign up				
@dosh				

#	Step / Hook Details	Status	Duration
1	Given User Launches the Application	PASSED	7.814 s
2	And user clicks on "Sign up" button	PASSED	8.244 s
3	Then select the self registration radio button	PASSED	5.127 s
4	And user clicks on "Proceed" button	PASSED	8.146 s
5	And user clicks on "DOSH Financial" Menu	PASSED	0.208 s
6	And user Selects individual financial account as "Personal"	PASSED	5.122 s
7	And user clicks on "Continue" button	PASSED	8.142 s
8	Then user select the payment method and fill the respective details "1"	PASSED	21.938 s
9	And user clicks on "Proceed" button	PASSED	8.152 s
10	Then user should able to confirm the debit details	PASSED	0.165 s
11	And user should able to complete the ID verification from "1"	PASSED	8.702 s
12	And user clicks on Sign up button	PASSED	0.140 s
13	And user should able to complete the "financial" personalization from "1"	PASSED	12.299 s
14	And user should able to fill the addresses from "1"	PASSED	3.543 s
15	And user clicks on Sign up button	PASSED	0.095 s

#	Step / Hook Details	Status	Duration
16	And user should able to enter OTP	FAILED	41.795 s
	<p>java.lang.NullPointerException: Cannot invoke "String.split(String)" because "emailText" is null  at com.myfw.Utility.EmailUtils.getOtp(EmailUtils.java:75)  at stepDefinition.SignUpPageSteps.userShouldAbleToEnterOTP(SignUpPageSteps.java:179)  at ?.user should able to enter OTP(file:///D:/Automation%20data/DOSHTestAutomation/src/test/resources/AppFeatures/02DoshSignUpFinance.feature:23)  * Not displayable characters are replaced by '?'. </p>		
	AFTER - Apphooks.AppHooks.embedScreenshotOnFail(io.cucumber.java.Scenario)	PASSED	0.294 s
	<p>image</p> 