

D

D

C

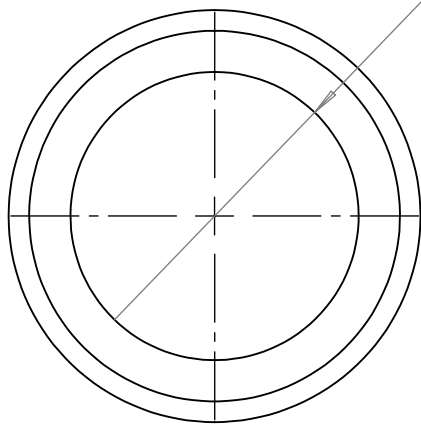
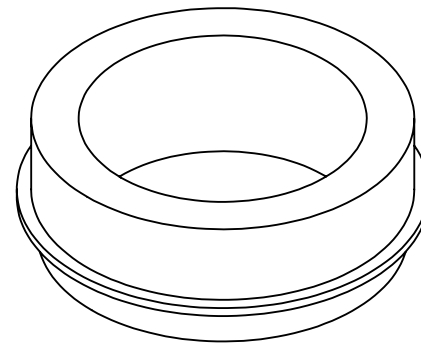

C

B

B

A

A



Ø 1.50 THRU  
1.5"-18 UNF THRU

TITLE Motor Coupler		
SIZE: <b>A4</b>	DATE: INSERT DATE	DRAWN BY: INSERT NAME
MATERIAL: INSERT MATERIAL		PART #: INSERT PART #