

CHATTER UP

TEAM NODEJS:

CABANG, JONADEL N.
DAPROZA, ABEGAIL A.
PAIS, FRANCENE GIAN



USER MANUAL

TABLE OF CONTENTS

01

INTRODUCTION

- WHAT IS CHATTER UP?

02

GETTING STARTED

- SYSTEM REQUIREMENTS
- INSTALLATION INSTRUCTIONS
- CREATING AN ACCOUNT
- LOGGING IN

03

NAVIGATING THE INTERFACE

- MAIN SCREEN LAYOUT
- PROFILE PAGE
- CONTACT LIST
- CONVERSATION SCREEN

04

APPENDIX

- FREQUENTLY ASKED QUESTIONS (FAQ)

INTRODUCTION

CHATTER UP IS A USER-FRIENDLY MESSAGING APP DESIGNED TO CONNECT PEOPLE EFFORTLESSLY. WHETHER YOU'RE CHATTING WITH FRIENDS, FAMILY, OR COLLEAGUES, CHATTER UP OFFERS A SEAMLESS COMMUNICATION EXPERIENCE.

GETTING STARTED

SYSTEM REQUIREMENTS

To use Chatter Up, you'll need:

- A computer device
- A supported web browser (Chrome, Firefox, Safari, Edge)

INSTALLATION INSTRUCTIONS:

Web:

1. Open your preferred web browser.
2. Go to the Chatter Up website: [http://localhost/ChatterUp_PHP]
3. Create an account or log in to your existing account.

CREATING AN ACCOUNT

THIS GUIDE WILL WALK YOU THROUGH THE STEPS OF CREATING AN ACCOUNT ON CHATTER UP..

NAME:

Your full name

PASSWORD:

A strong password for your account

USERNAME:

A unique username for your account

PROFILE PICTURE:

Click "Choose File" to select an image from your device

SIGN UP:

Once you've filled in all the required information, click the "Sign Up" button.

The image shows a 'Sign Up' form on a light green background. The form is white with a subtle shadow. It has the title 'Sign Up' at the top. Below the title are four input fields: 'Name:', 'User Name:', 'Password:', and 'Profile Picture'. The 'Profile Picture' field is a file selector with a 'Choose File' button and 'No file chosen' text. At the bottom of the form is a blue 'Sign Up' button and a blue 'Login' link. Hand-drawn black arrows point from the text labels on the left and right to their respective fields in the form.

Sign Up

Name:

User Name:

Password:

Profile Picture
Choose File No file chosen

Sign Up

Login

LOGGING IN

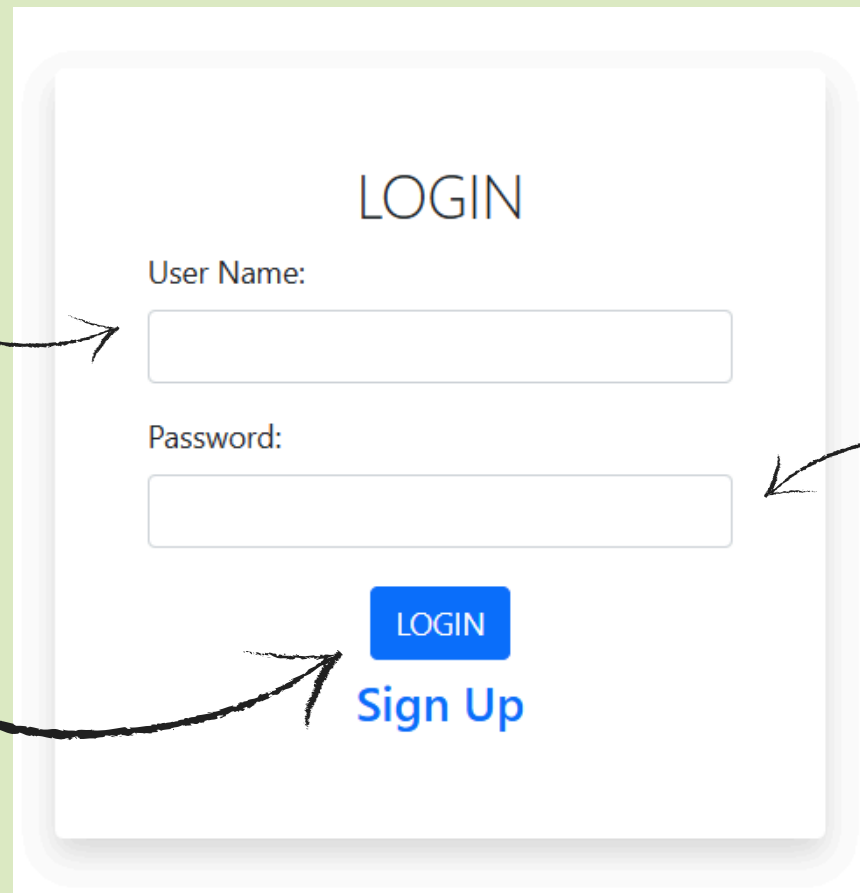
THIS GUIDE WILL WALK YOU THROUGH THE STEPS OF LOGGING INTO CHATTER UP.

USERNAME:

This could be your email address or a specific username you created during registration.

LOGIN:

Click on it to login



The image shows a login form with a white background and a subtle drop shadow. At the top, the word 'LOGIN' is centered in a large, black, sans-serif font. Below it, the text 'User Name:' is followed by a rectangular input field. Underneath that, the text 'Password:' is followed by another rectangular input field. At the bottom of the form, there are two buttons: a blue button with the word 'LOGIN' in white, and a blue link that says 'Sign Up' in a larger, bold, sans-serif font. Hand-drawn black arrows point from the 'USERNAME:' text to the 'User Name' field, from the 'LOGIN:' text to the 'LOGIN' button, and from the 'PASSWORD:' text to the 'Password' field.

PASSWORD:

This is a combination of letters, numbers, and symbols that you created to protect your account.

NAVIGATING THE INTERFACE

THIS GUIDE WILL WALK YOU THROUGH THE FEATURES AND FUNCTIONALITY OF YOUR PROFILE PAGE, WHERE YOU CAN VIEW YOUR CONVERSATIONS.

PROFILE PICTURE AND NAME:

This displays your profile picture and name.

LOGOUT BUTTON:

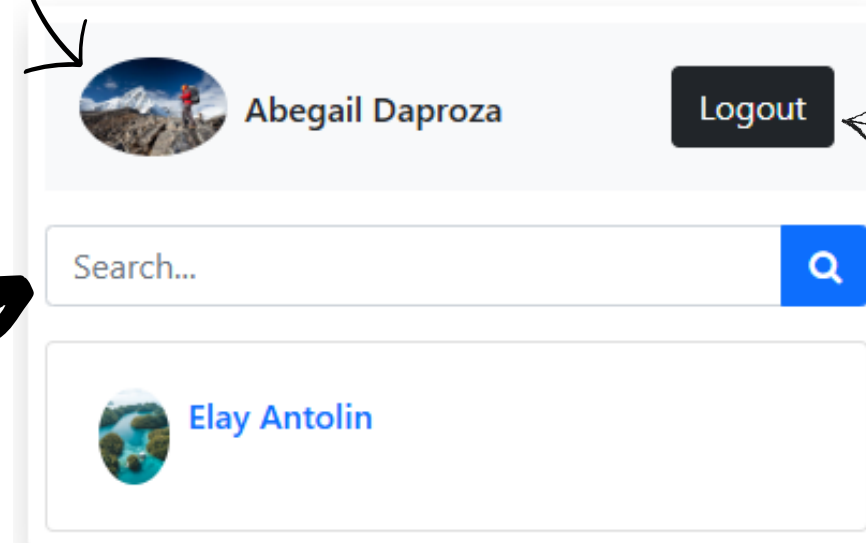
Click this button to log out of your account.

SEARCH BAR:

Use this to search for specific contacts or conversations.

CONTACT LIST:

This lists all the people you have conversations with.

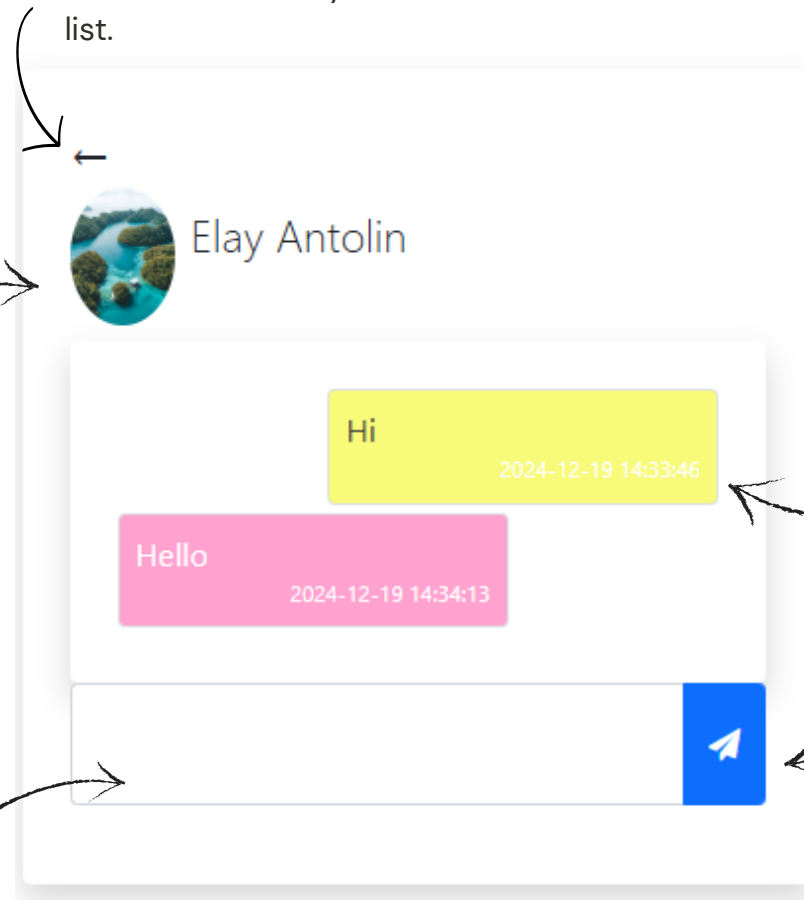


CONVERATION SCREEN

THIS GUIDE WILL WALK YOU THROUGH THE FEATURES AND FUNCTIONALITY OF A CONVERSATION WITHIN YOUR PROFILE PAGE.

BACK BUTTON:

This button takes you back to the contact list.



CONTACT NAME AND PROFILE PICTURE:

Displays the name and profile picture of the person you're chatting with.

MESSAGE TIMESTAMP:

Indicates the time and date the message was sent.

MESSAGE INPUT FIELD:

This is where you type your message.

SEND BUTTON:

Click this button to send your message.

APPENDIX

FREQUENTLY ASKED QUESTIONS

GENERAL QUESTIONS

- **What is Chatter Up?**

Chatter Up is a messaging app that allows you to connect with friends and family.

ACCOUNT AND LOGIN

- **How do I create an account?**

To create an account, open the app or website and follow the on-screen instructions to sign up with your email address and password.

USING CHATTER UP

- **How do I send a message?**

To send a message, open a conversation, type your message in the text box, and press the send button.

- **How do I add a new contact?**

You can add a new contact by searching for their username or phone number.