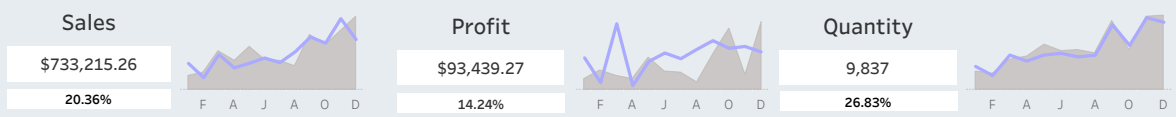


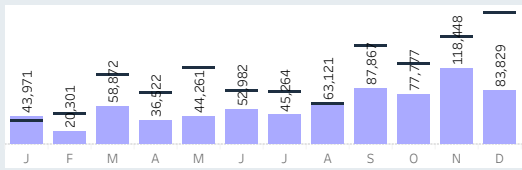
Sales Overview Dashboard

Current Year  
2,017

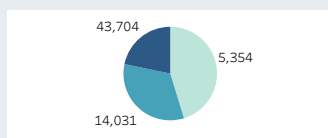


Sales Target(PY+X%)  
+10%

Monthly | Sales vs Target



Segment | Sales vs Target

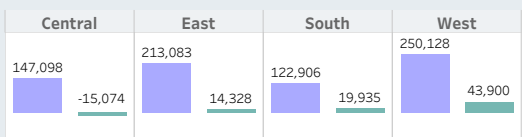


Category | Sales vs Target

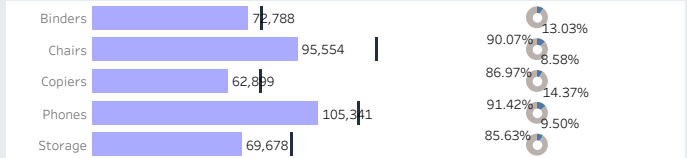


Current year sales  
Sales Target

Regional | Sales vs Target



Top Five Sub-Category | Sales vs Target



Segment  
Consumer  
Corporate  
Home Office