

# FSD for Tia & Noordin Mobile App


Phase 1 – LOAN, Delta Change from SPA

8/18/2015

Abeo International Pte Ltd

Yinhui

Version 2.0

A handwritten signature in black ink, located in the bottom right corner of the page. The signature is stylized and appears to be a cursive representation of a name.

## **Objective of Mobile App**

The main objectives of the mobile apps are as follows:

- (1) For the IC to operate completely on the tablets and NOT access SAP
- (2) To mask the entire ERPs from rivals with Mobile apps as front
- (3) Easy of usage
- (4) Impress clients with the efficiency of handling cases.
- (5) exercise control over IC
- (6) provide easy access for managers and lawyers to oversee the entire operation

## **Expected Authorized Scope of Users of Mobile App**

- Lawyers and managers see all of the case details and listing
- IC see partial and limited to their own cases handled



## Login Screen


# EVOTIA LOAN

### Login

User Name:

Password:

Submit



2:30 PM

1. Enter User Name and Password. Click Submit to Login.
2. After login, direct to Dashboard.

## Dashboard

# EVOTIA LOAN

Welcome Carol Lee

WALK IN

NEW CASES

CLOSED CASES

OPEN CASES

### TARGET BENCHMARK

This Month

Last Month

New Cases

New Cases

Closed Cases

Closed Cases

### YOUR SCORES

Turnaround

This Month

Last Month

Total Output


Penalty Cases Outstanding

3

FOR YOUR ACTION

8

Open Cases



2:30 PM



Logic remains the same as with SPA. The cases refer to Loan type cases. Benchmark are Loan Case benchmarks.

**EVOTIA LOAN** Welcome Carol Lee

**BENCHMARK**

Cash Equity  
Property Equity  
Related Equity  
Corporate Equity  
ART CASE  
DASHBOARD  
Logout

WALK-IN

Last Month  
New Cases  
Closed Cases

This Month  
Text  
Text

Last Month  
Text  
Text

3  
4  
5  
6  
7  
8  
9  
0  
OR YOUR ACTION

2  
Cases Closed This Mth

2:30

WALK-IN

**EVOTIA LOAN** Welcome Carol Lee

**Generate Quotation**

PRINCIPLE LOAN AMT. Text  
NO. OF SUBSIDIARY LOAN. Text  
NO. OF BORROWERS. Text  
LOAN TYPE. Item  
BANK. Item  
EMAIL to Client. Text  
Enter Client's Email. Text

**Individual**

Full Name. Text  
Mobile No. Text  
ID No. Text

**Company**

Co. Name. Text  
Reg No. Text  
Address. Text

Generate & Print

Search

Search

2:30

"Bank name" lists names of 5 banks.



# List of Loans

EVOTIA SPA
Welcome Carol Lee.

Walk-It Find Add Edit Confirm

File Edit View
Case Type Status Print Screen Property Title

230

Change the list of cases to the following table.

Cas eFil e No.	Relate d File No.	Branch Code	File Opene d Date	I C	Case Type	1 <sup>st</sup> Client Name	Ban k	Lot/PTD /PT No.	Case Amo unt	User Code	Status	File Close d Date
					*5 types					*6 user codes	Open/Close d/Cancelled	

*[Handwritten signature]*

## Screens for the Process of Adding a New Loan Case

**EVOTIA LOAN** Welcome Carol Lee.

**QUESTION 1**

Refinance or SPA?

SPA with Firm    Related SPA (Other Lawyer)    Refinance

2:30

When user click "Add Case", bring them to Question 1.

If user click "SPA with Firm", update CASE\_LOANTYPE ="SPALOAN". Proceed to Question 2.

If user click "Related SPA (Other Lawyer)", update CASE\_LOANTYPE ="SPALOAN". Proceed to Question 3.

If user click "Refinance", update CASE\_LOANTYPE ="REFINANCE". Proceed to "Create Case".

**EVOTIA LOAN** Welcome Carol Lee.

Question 2

**SPA Search**

Name:  Text

Mobile No.:  Text

ID No.:  Text

Reg. No.:  Text

**Search**

Case Ref 1 / Property Title Type / Property Title No  
Case Ref 2 / Property Title Type / Property Title No  
Case Ref 3 / Property Title Type / Property Title No

**Attach SPA Case to Loan**

2:30

User enters some customer details and click Search.

User chooses a case and click "Attach SPA Case to Loan".

Proceed to Add Case.

**EVOTIA LOAN** Welcome Carol Lee.

QUESTION 3

**Developer Project or Sub-Sales?**

**Developer**

**Sub-Sales**

2:30

DEVELOPER PROJECT CASE OR SUB-SALE?

If user chooses DEVELOPER, go to QUESTION 4, OTHERWISE PROCEED TO ADD CASE.

*Carol Lee*



**EVOTIA LOAN** Welcome Carol Lee.

QUESTION 4

WALK IN

Project Search

Project A / A Status / A Type  
Project B / B Status / B Type  
Project C / C Status / C Type

Choose

Next Panel Project

Text

Update

2:30 PM

User either chooses from the list of projects which the firm is the panel lawyer or, enter the project name, and the project code is set as "I" which indicates there is no valid project code.

Proceed to Add Case.

**EVOTIA LOAN** Welcome Carol Lee.

Add Case - Step 1 of 4

WALK IN

Read Letter of Offer

2:30 PM

*Carol Lee*



Add Case - Step 2 of 4 : Confirm Property

Title Type:

Title No.:

Lot Type:

Lot No.:

Formerly known as:

State / Daerah:

Area / Negeri:

Bandar/Pekan/Mukim:

Lot Area:  Sq Meter  Sq Feet

Last Updated on:

Developer:

Project:

Dev. License No.:

Dev. Solicitor:

Solicitor Loc:

Last Property Charged / Assigned To:

Bank Name:

Branch:

PA Name:

Presentation No.:



2:30

Add Case - Step 2 of 4 : Confirm Property

Title Type:

Title No.:

Lot Type:

Lot No.:

Formerly known as:

State / Daerah:

Area / Negeri:

Bandar/Pekan/Mukim:

Lot Area:  Sq Meter  Sq Feet

Last Updated on:

Developer:

Project:

Dev. License No.:

Dev. Solicitor:

Solicitor Loc:

Last Property Charged / Assigned To:

Bank Name:

Branch:

PA Name:

Presentation No.:



2:30

If a duplicated open loan case WITH SAME PROPERTY is found, do not allow user to proceed.

**EVOTIA LOAN** Welcome Carol Lee

**Add Case - Step 3 of 4 : Borrower**

WALK IN Find Add Edit Confirm

Individual Corporate

Scan Front ID Scan Back ID

Purchaser 1:  
Lilly Chong

2:30

Full Name: Text Gender: Text

Title: Text

ID No.: Text

Tax No.: Text

Mobile No.: Text

Telephone: Text

Office No.: Text

ID Address: Text

Correspondence Address

Text

Text

Text

Default Address to User: Item

Last Updated on: Text

**EVOTIA LOAN** Welcome Carol Lee

**Add Case - Step 4 of 4 : Guarantor**

WALK IN Find Add Edit Confirm

Individual Corporate

Scan Front ID Scan Back ID

Vendor 1:  
Lilly Chia

2:30

Full Name: Text Gender: Text

Title: Text

ID No.: Text

Tax No.: Text

Mobile No.: Text

Telephone: Text

Office No.: Text

ID Address: Text

Correspondence Address

Text

Text

Text

Default Address to User: Item

Last Updated on: Text

Guarantor is Optional. Allow to confirm case without any guarantor.


[illegible]

Case created will be similar to SPA. The only differences are:

1. Instead of Purchaser and Vendor, Borrower and Guarantor will be shown.
2. Process will be loan process.

## Acknowledgement

By signing this page, **Tia & Noordin** acknowledges that this document accurately represents the requirement of **Tia & Noordin** for the Sales & Purchase Module of the Mobile Application, and that this document is the base for the system implementation. The actual delivered product may differ from the mock up in this document.

Definition	Name	Signature and Date
Project Sponsor	Chris Tia	 19/8/11
Project Manger	Carol Lee	