


KPI Requirements			
Sum of Sales	Average of Sales	Number of Items	Average Rating
1201681.493	₹ 140,597.934	8523	3.965857093
Sum of Sales	Average of Sales	Number of Items	Average Rating
₹ 1,201,681	₹ 141	8523	4.0

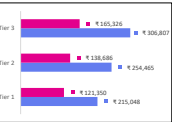
Outlet Size
High
Medium
Small

Total Sales By Fat Contant	
Item Fat Content	Sum of Sales
Low Fat	₹ 776,320
Regular	₹ 425,362
Grand Total	₹ 1201681.493




Item Type
Baking Goods
Breads
Breakfast
Canned
Dairy
Frozen Foods
Fruits and Vegetabl...

Total Sales By Fat Contant At Different Outlets			
Sum of Sales	Item Fat Content		
Outlet Location Type	Low Fat	Regular	Grand Total
Tier 1	₹ 215,048	₹ 121,350	₹ 336,398
Tier 2	₹ 254,465	₹ 138,686	₹ 393,151
Tier 3	₹ 306,807	₹ 165,326	₹ 472,133
Grand Total	₹ 776,320	₹ 425,362	₹ 1,201,681




Outlet Location ...
Tier 1
Tier 2
Tier 3


Total Sales By Tyoe Of Item	
Item Type	Sum of Sales
Seafood	₹ 9,078
Breakfast	₹ 15,597
Starchy Foods	₹ 21,880
Others	₹ 22,452
Hard Drinks	₹ 29,335
Breads	₹ 35,879
Soft Drinks	₹ 58,514
Meat	₹ 59,450
Health and Hygiene	₹ 68,026
Baking Goods	₹ 81,895
Canned	₹ 90,707
Dairy	₹ 101,776
Frozen Foods	₹ 118,559
Household	₹ 135,877
Snack Foods	₹ 175,434
Fruits and Vegetables	₹ 178,124
Grand Total	₹ 1,201,681



Total Sales By Outlet Establishment	
Outlet Establishment Year	Sum of Sales
2011	₹ 78,516
2012	₹ 130,476.86
2014	₹ 131,809.02
2015	₹ 130,942.78
2016	₹ 132,113.37
2017	₹ 133,103.91
2018	₹ 204,522.26
2020	₹ 129,103.96
2022	₹ 131,477.78
Grand Total	₹ 1,201,681.49



Total Sales By Outlet Size	
Outlet Size	Sum of Sales
High	₹ 248,992
Medium	₹ 507,886
Small	₹ 444,794
Grand Total	₹ 1,201,681



Total Sales By Outlet Location	
Outlet Location Type	Sum of Sales
Tier 3	₹ 472,133
Tier 2	₹ 393,151
Tier 1	₹ 336,398
Grand Total	₹ 1201681



Total Sales By Outlet Type	
Outlet Type	Sum of Sales
Supermarket Type3	₹ 130,715
Supermarket Type2	₹ 131,478
Grocery Store	₹ 151,939
Supermarket Type1	₹ 287,428
Grand Total	₹ 1,201,559



Count of Items Sold By different Outlets	
Outlet Type	Count of Sr.no.
Supermarket Type2	Supermarket Type1
Supermarket Type3	Grocery Store
Grocery Store	Supermarket Type3
Supermarket Type1	Supermarket Type2
Grand Total	

