



Overall



Vehicle Type



Revenue



Cancellation




Ratings

Date

01-07-2024



31-07-2024

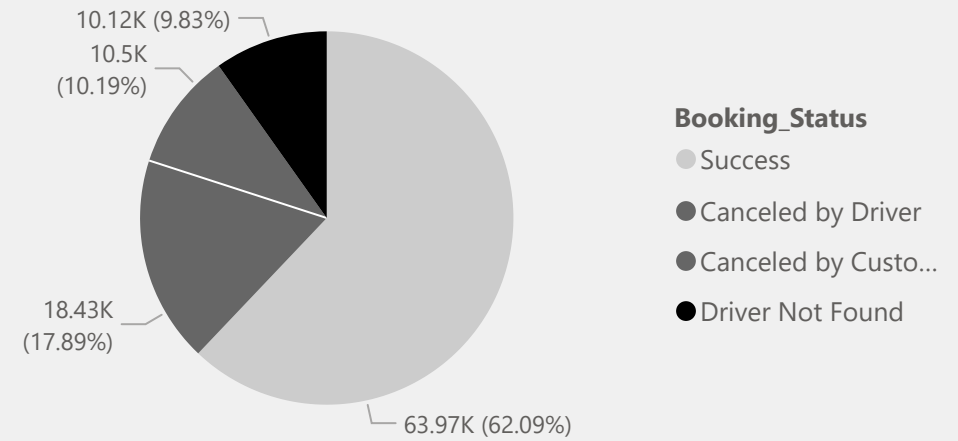


### Booking Status Breakdown

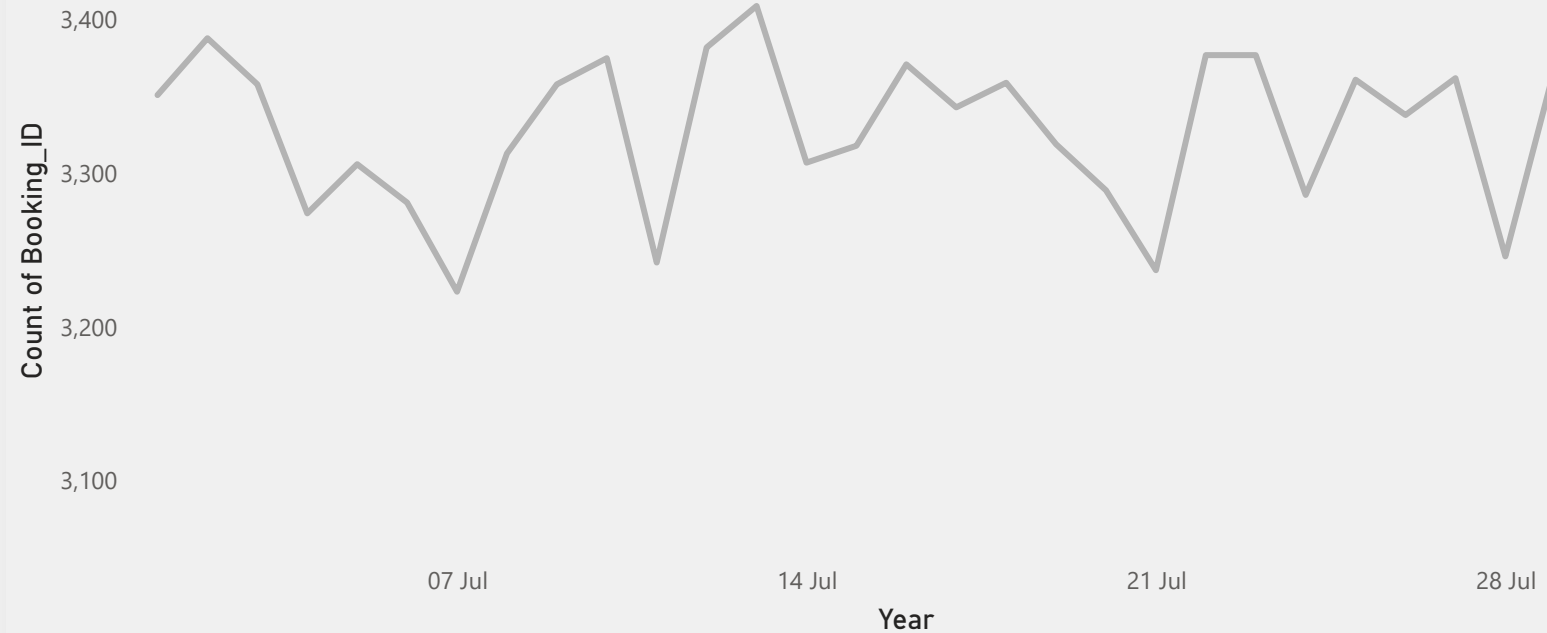
103.02K

Count of Booking\_ID

### Booking Status Breakdown



### Booking Volume Over Time





Overall



Vehicle Type



Revenue



Cancellation





Ratings

01-07-2024



31-07-2024



Vehicle Type	Total Booking Value	Success Booking Value	Avg. Distance Travelled	Total Distance Travelled
 Prime Sedan	8.3M	5.2M	25.0	234.5K
 Prime SUV	7.9M	4.9M	24.9	223.8K
 Prime Plus	8.1M	5.0M	25.0	227.2K
 Mini	8.0M	4.9M	25.0	225.7K
 Auto	8.1M	5.1M	10.0	92.0K
 Bike	8.0M	5.0M	24.9	227.7K
 E-Bike	8.2M	5.1M	25.1	230.8K



Overall



Vehicle Type



Revenue



Cancellation



Ratings


### Top 5 Customers

Customer_ID	Sum of Booking_Value
CID308763	6281
CID353074	6110
CID734557	6177
CID785112	8025
CID836942	6019
<b>Total</b>	<b>32612</b>

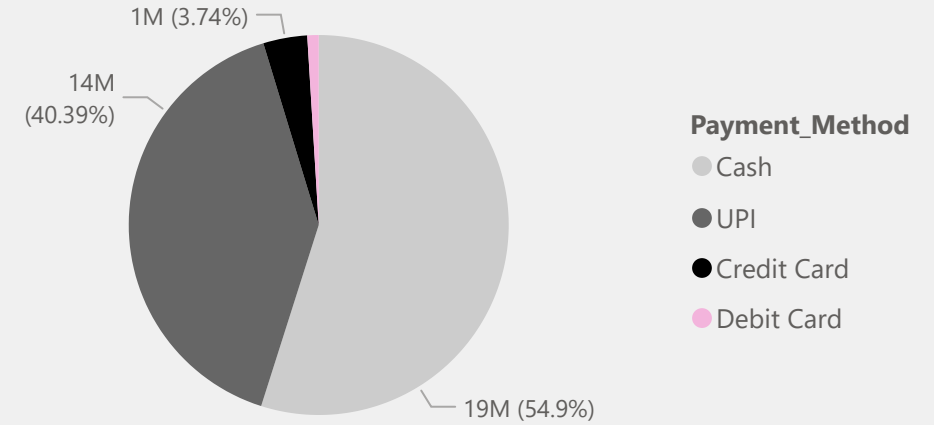
01-07-2024



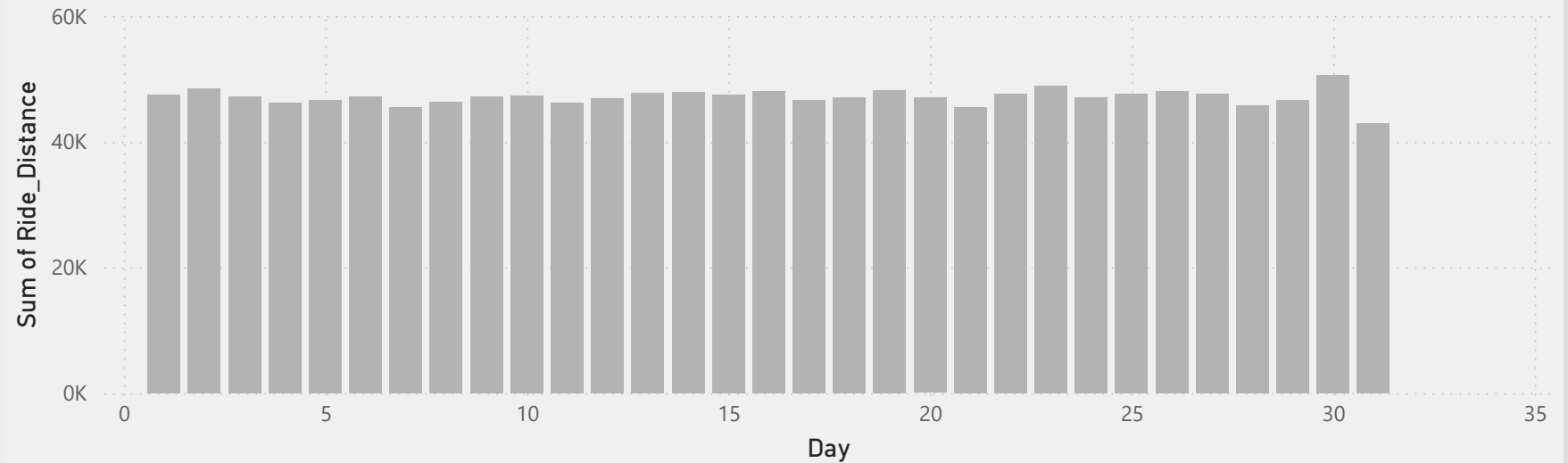
31-07-2024



### Booking Status Breakdown



### Ride distance by day





Overall



Vehicle Type



Revenue



Cancellation



Ratings

Total Bookings

103.02K

Successful Booking

63.97K

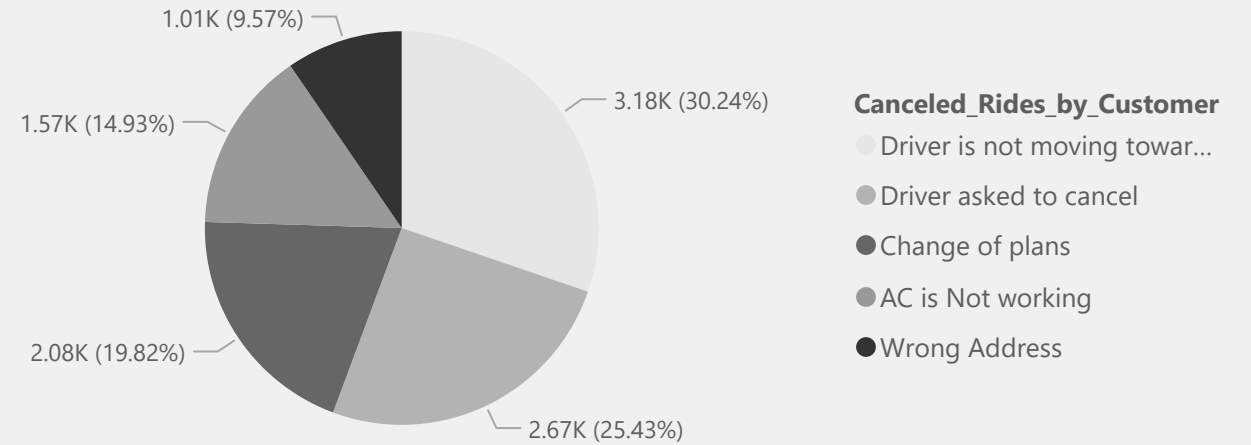
Failed Bookings

28.93K

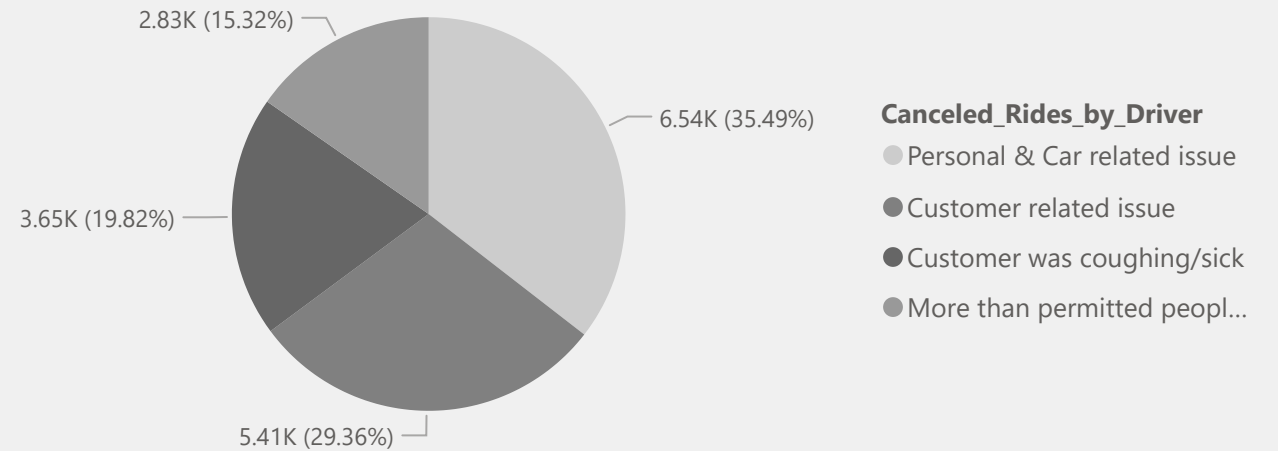
Failed Bookings  
Percentage

28.08

Cancelled rides by customer reason



Cancelled rides by driver reason





Overall



Vehicle Type









Revenue










Cancellation



Ratings

						
Prime Sedan	Prime SUV	Prime Plus	Mini	Auto	Bike	E-Bike
3.99	4.01	4.00	3.99	4.00	3.98	4.01

						
Prime Sedan	Prime SUV	Prime Plus	Mini	Auto	Bike	E-Bike
4.00	4.00	4.01	4.00	4.00	3.99	3.99

## Build visuals with your data

Select or drag fields from the **Data** pane onto the report canvas.

