

# Cucumber Report

23-May-2024, 5:55:55 pm

Start : May 23, 5:53:41.009 pm

End : May 23, 5:55:54.097 pm

Duration : 2 m 13.088 s

Features

Scenarios

Steps

PASSED - 1  
FAILED - 0  
SKIPPED - 0

PASSED - 1  
FAILED - 0  
SKIPPED - 0

PASSED - 8  
FAILED - 0  
SKIPPED - 0







#	Feature Name	T	P	F	S	Duration
1	<u>Opportunity validation</u>	1	1	0	0	2 m 13.088 s

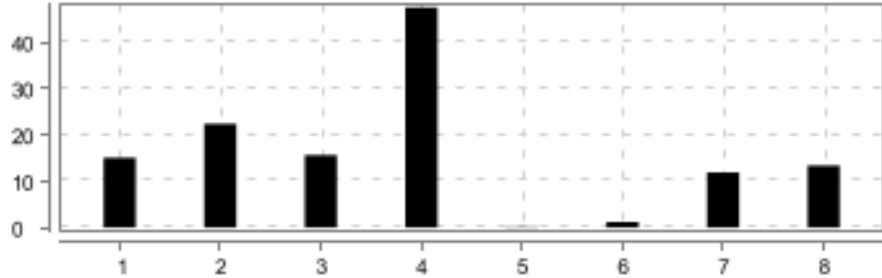



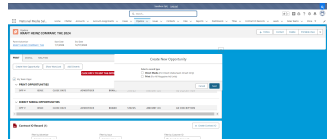
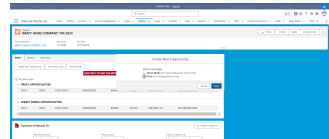
#	Feature Name	Scenario Name	T	P	F	S	Duration
1	<u>Opportunity validation</u>	<u>Print Opportunity Creation</u>	8	8	0	0	2 m 13.076 s

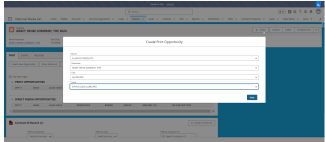
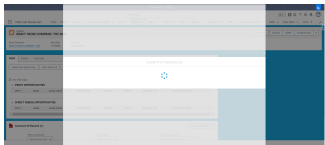
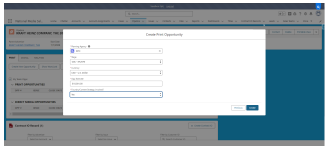
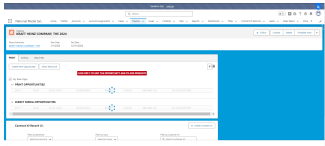
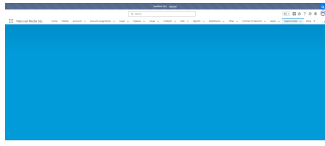
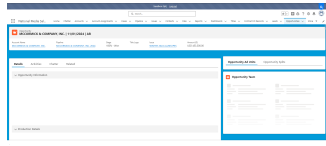
**(F)- Opportunity validation**

<b>PASSED</b>	<b>DURATION - 2 m 13.088 s</b>	Scenarios		Steps	
/ 5:53:41.009 pm // 5:55:54.097 pm /		Total - 1		Total - 8	
		Pass - 1		Pass - 8	
		Fail - 0		Fail - 0	
		Skip - 0		Skip - 0	

**(S)- Print Opportunity Creation**

<div>PASSED</div> <div>DURATION - 2 m 13.076 s</div>		<div></div>	<div>Steps</div> <div>Total - 8</div> <div>Pass - 8</div> <div>Fail - 0</div> <div>Skip - 0</div>	<div></div>
<div>/ 5:53:41.021 pm // 5:55:54.097 pm /</div>				
<div>Opportunity validation</div>				
<div>@Opportunity @Regression</div> <div>@OpportunityCreation-Print</div>				

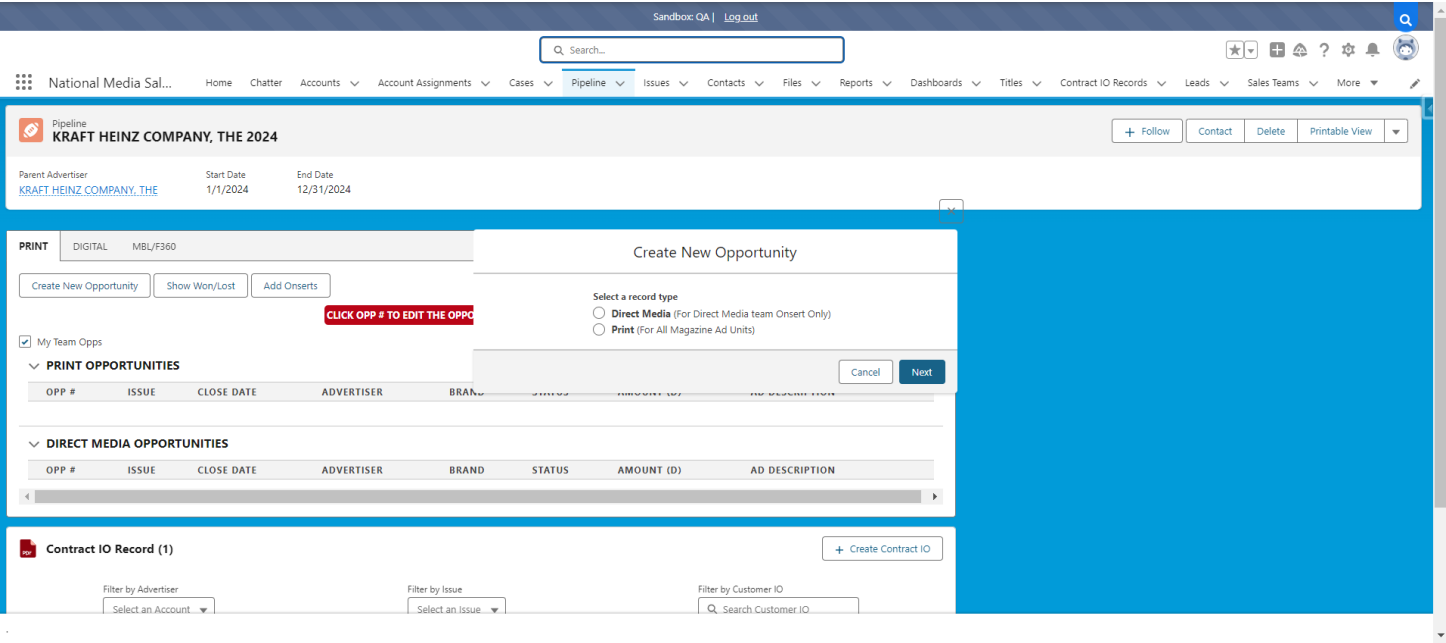
#	Step / Hook Details	Status	Duration										
1	Given Admin has already logged into the application	PASSED	15.090 s										
2	Given user searches object name as "Pipeline" and record name as "AQUASANA 2024" and lands on record	PASSED	22.364 s										
3	When User navigates to New Opportunity for "Print" type	PASSED	15.625 s										
	<div> + </div>												
4	And User updates the Opportunity entries	PASSED	47.503 s										
	<table><tr><th>Element Name</th><th>Values</th></tr><tr><td>Brand.SingleInputDropdown</td><td>CLASSICO PRODUCTS</td></tr><tr><td>Advertiser.SingleInputDropdown</td><td>KRAFT HEINZ COMPANY, THE</td></tr><tr><td>Title.SingleInputDropdown</td><td>ALLRECIPES</td></tr><tr><td>Issue.SingleInputDropdown</td><td>SPRING 2024 ALLRECIPES</td></tr></table>			Element Name	Values	Brand.SingleInputDropdown	CLASSICO PRODUCTS	Advertiser.SingleInputDropdown	KRAFT HEINZ COMPANY, THE	Title.SingleInputDropdown	ALLRECIPES	Issue.SingleInputDropdown	SPRING 2024 ALLRECIPES
Element Name	Values												
Brand.SingleInputDropdown	CLASSICO PRODUCTS												
Advertiser.SingleInputDropdown	KRAFT HEINZ COMPANY, THE												
Title.SingleInputDropdown	ALLRECIPES												
Issue.SingleInputDropdown	SPRING 2024 ALLRECIPES												
5	And User clicks Next Button	PASSED	0.156 s										

#	Step / Hook Details	Status	Duration								
											
6	And User clicks Next Button	PASSED	1.224 s								
											
7	And User updates the Opportunity entries	PASSED	11.863 s								
	<table><tr><th>Element Name</th><th>Values</th></tr><tr><td>Planning Agency.Lookup</td><td>BPN</td></tr><tr><td>Opp Estimate.TextBox</td><td>10001</td></tr><tr><td>Foundry/Content Strategy involved?.SelectDropdown</td><td>Yes</td></tr></table>	Element Name	Values	Planning Agency.Lookup	BPN	Opp Estimate.TextBox	10001	Foundry/Content Strategy involved?.SelectDropdown	Yes		
Element Name	Values										
Planning Agency.Lookup	BPN										
Opp Estimate.TextBox	10001										
Foundry/Content Strategy involved?.SelectDropdown	Yes										
8	Then user confirms the creation of Opportunity Type "Print"	PASSED	13.343 s								
	New Print Opportunity has been created Successfully										
	   										

Media No : 1  
(Step) When User navigates to New Opportunity for "Print" type

(S) Print Opportunity Creation

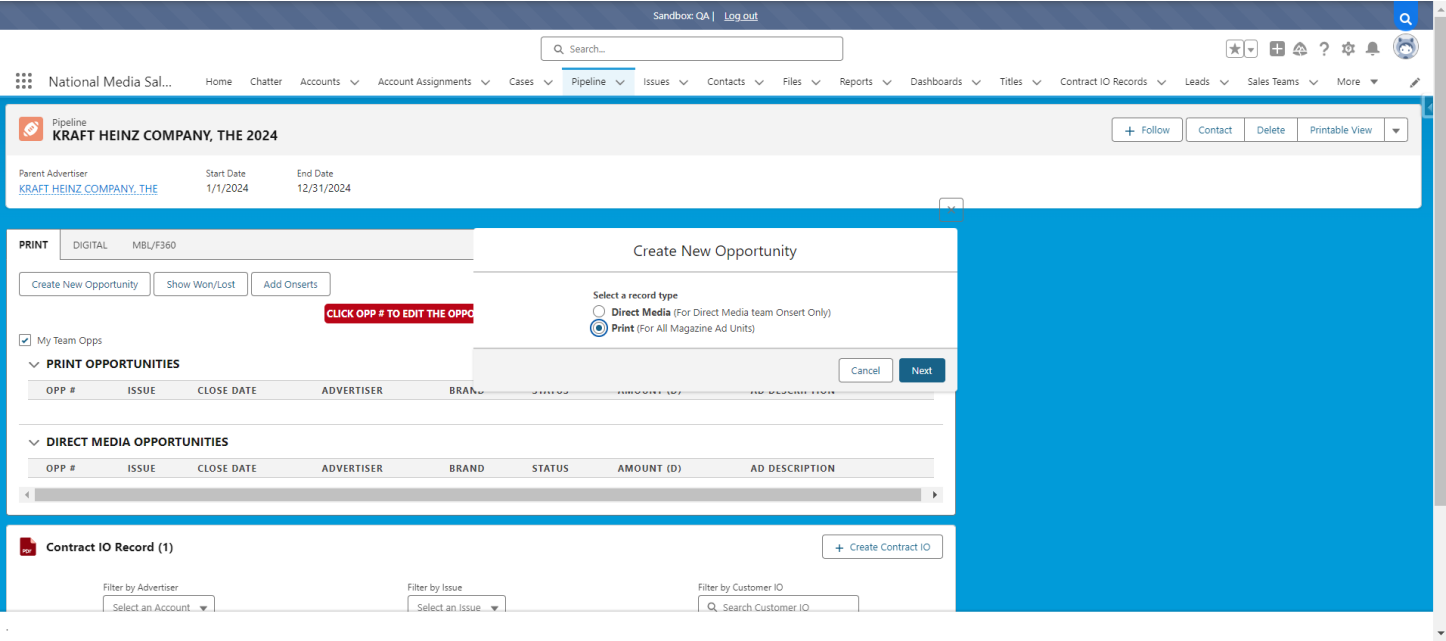
(F) Opportunity validation



Media No : 2  
(Step) When User navigates to New Opportunity for "Print" type

(S) Print Opportunity Creation

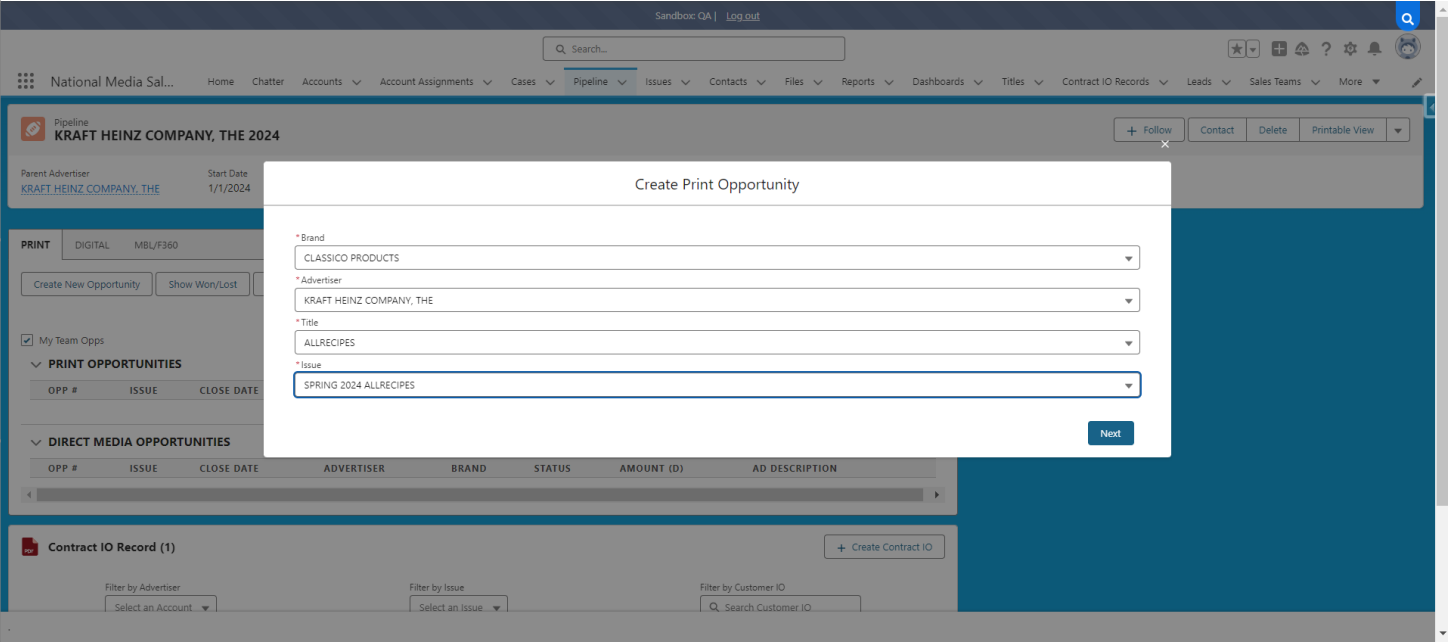
(F) Opportunity validation



(Step) And User clicks Next Button

(S) Print Opportunity Creation

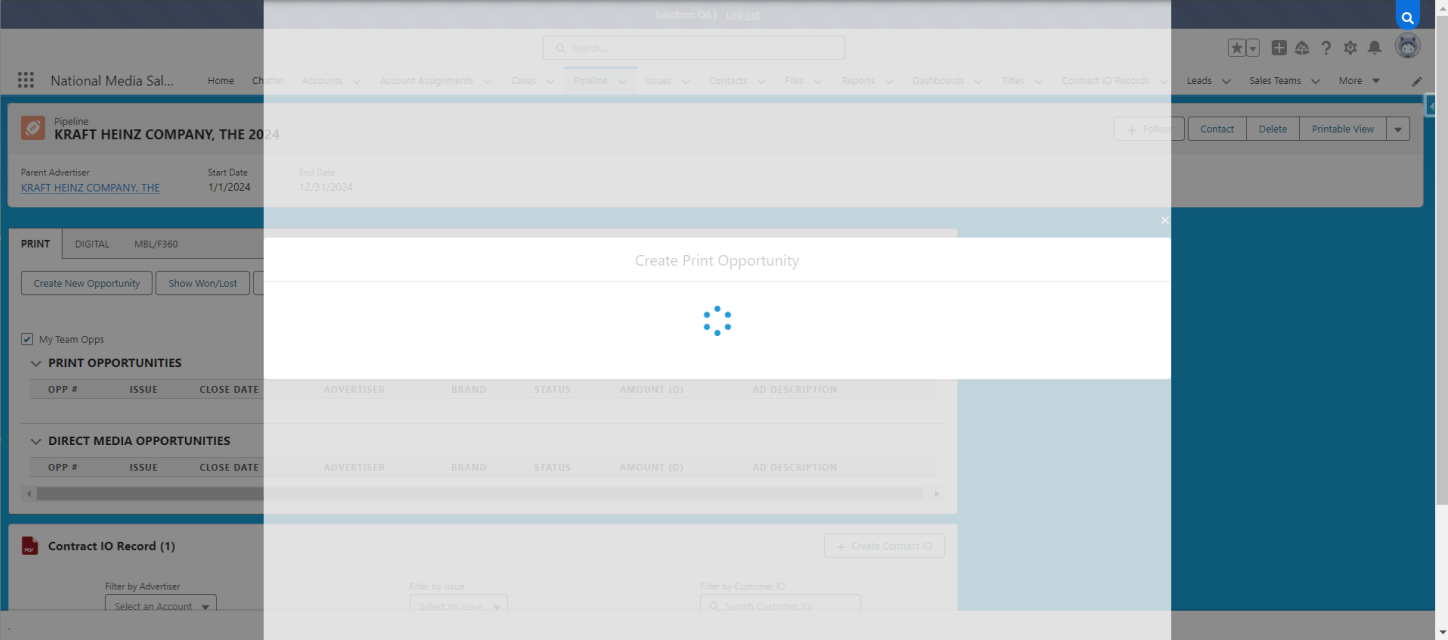
(F) Opportunity validation



(Step) And User clicks Next Button

(S) Print Opportunity Creation

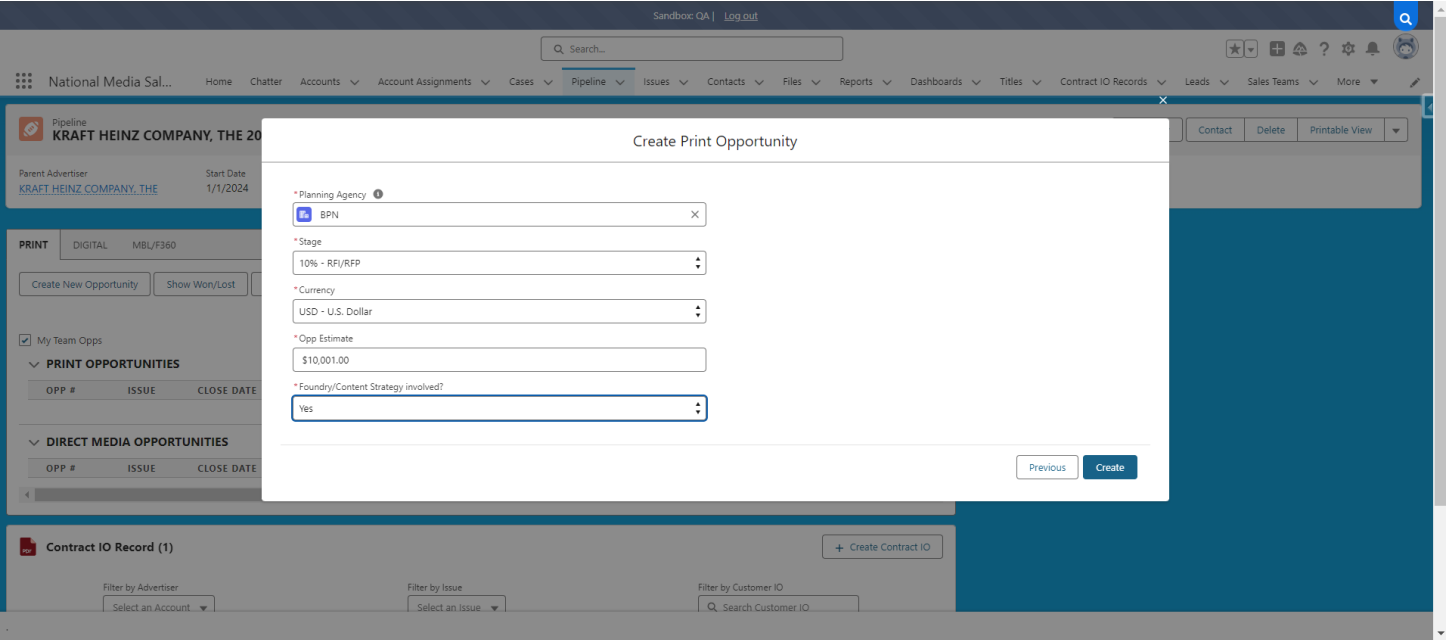
(F) Opportunity validation



Media No : 1  
(Step) Then user confirms the creation of Opportunity Type "Print"

(S) Print Opportunity Creation

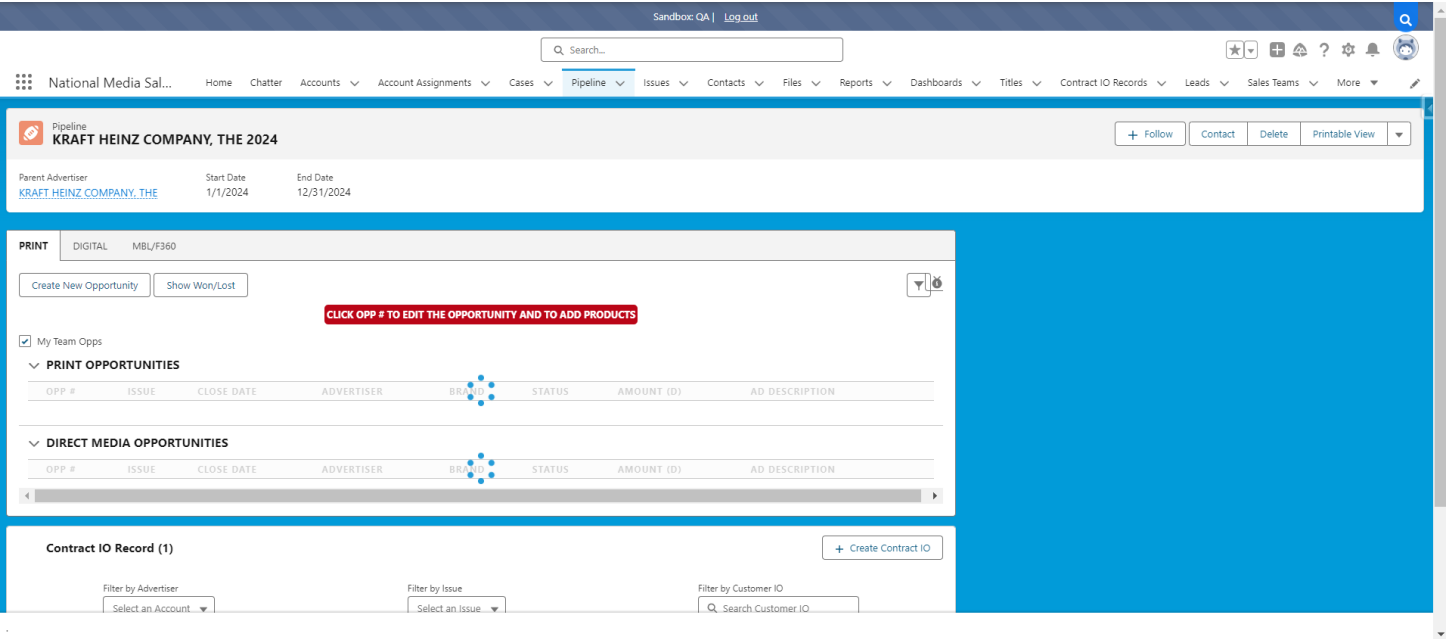
(F) Opportunity validation



Media No : 2  
(Step) Then user confirms the creation of Opportunity Type "Print"

(S) Print Opportunity Creation

(F) Opportunity validation

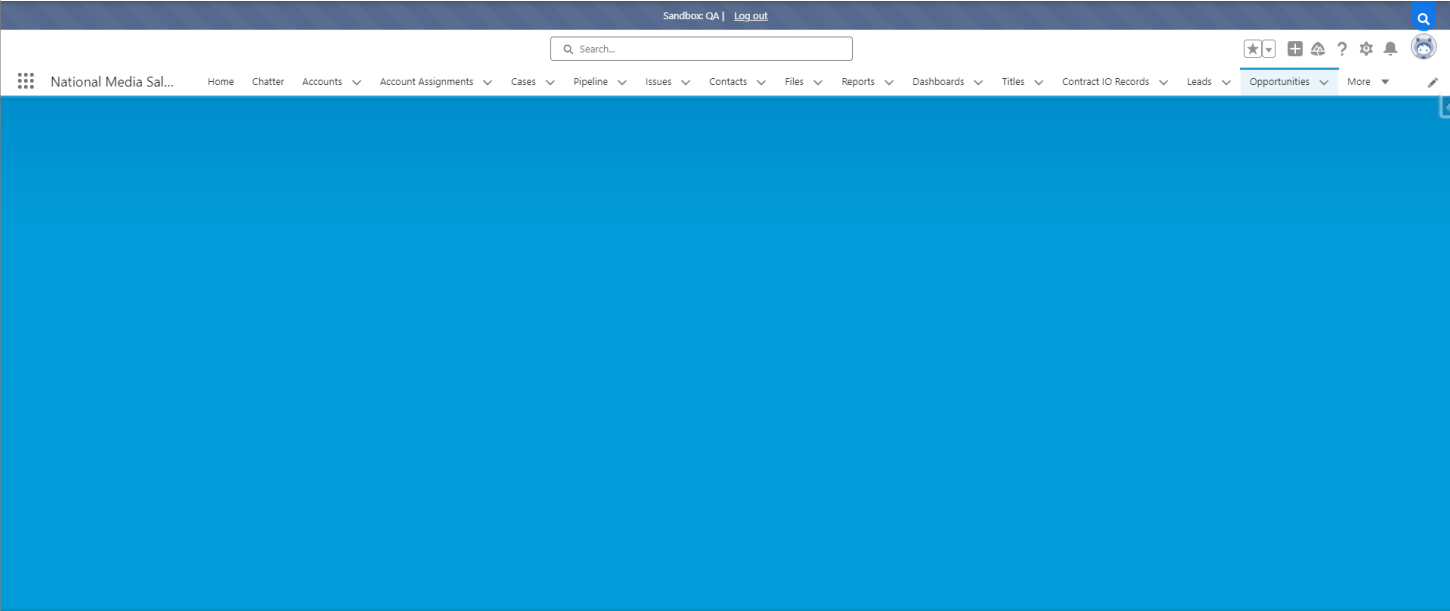




Media No : 3  
(Step) Then user confirms the creation of Opportunity Type "Print"

(S) Print Opportunity Creation

(F) Opportunity validation



Media No : 4  
(Step) Then user confirms the creation of Opportunity Type "Print"

(S) Print Opportunity Creation

(F) Opportunity validation

