





How to Apply for COEP Tech PGD Courses




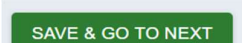
Steps for filling the Online Application Form

- **Step 1: Registration –**

- 1) Go to <http://pgdmissions.coep.org.in/> to register for applying for the required PG Diploma Course.
- 2) Click on  Register from sidebar:
- 3) Fill in the required details in the Registration Form. Remember the password used for registration.
Note: OTP will be sent to entered Email-ID.
- 4) Click on  .
- 5) Click on  button. An email with OTP will be sent to entered email id. Then enter the received OTP by clicking on  button.

- **Step 2: Login Using Registered Email ID.**

- **Step 3: Fill Application Form –**

- 1) Be ready with the documents given under  Prerequisites section for filling up the application form for PG DIPLOMA.
- 2) Enter the following details one by one by clicking on the  button:
 - Personal Information
 - Academics Information
 - Professional Details (if any) and
 - Application Fee Details
- 3) While filling click on  button after every section.
- 4) After completing all sections click on  .

- **Step 4: Enter Application Fee Details –**

For entering the Application Fee details, it is expected that you have already paid the application fees by following the instructions provided.

(Instructions are given in SB-Collect PDF that can be downloaded from home page - <http://pgdadmissions.coep.org.in/>).

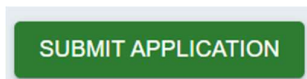
- **Step 5: Upload Documents –**

1) Document No. 1-9 : PDF Format & Document 10-11 : PNG Format.

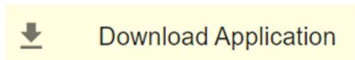
Note: Size of each document should be less than 512kb.

2) Select required document and Upload the same.

- **Step 6: Verify the completion status for all sections and click on –**



- **Step 7: Save a Copy of Printable Application Form for future reference –**



Click on download button and wait for the page to load for 10-15 seconds.

COEP Technological University

ONLINE PAYMENT OF POST GRADUATE DIPLOMA COURSES APPLICATION FEE

OUR BANK ACCOUNT IS LINKED TO THIS PROCEDURE

Step 1 www.onlinesbi.com

Step 2 **SB Collect**

Step 3

Payment Progress



Step 4

Name of Educational Institutions

State

[COLLEGE OF ENGINEERING, PUNE](#)

Maharashtra

Step 5

Enter Payment Details

Payment Category *

PG Diploma Application Fees

Step 6

Select from Educational Institutions

Educational Institutions Name *

COLLEGE OF ENGINEERING, PUNE

Submit

Step 7

Enter the Payment Details:

Name of the Candidate: _____

Name of the Department: (Refer to Table 1 for the department which is offering the course of your choice)

Mobile Number: _____

Name of the course: (Refer to Table 1 for the Course Name)

Email ID : _____

Table 1

Name of the Department	Name of the course
Manufacturing	PGDERP
	PGDIPDD
Computer	PGDDSAI
Electronics and Telecommunication	PGDESIoT
Instrumentation	PGDIA

Step 8

Please Enter your Name, Date of Birth (**For Personal Banking**) / Incorporation (**For Corporate Banking**) & Mobile Number. This is required to reprint your e-receipt / remittance(PAP) form, if the need arises.

Step 9

☒ I have read and agreed to the [Terms & Conditions](#)

Submit

Step 10

Enter the text as shown in the image *:

Step 11

Next

Verify Payment Details and Click on Next

Step 12

Select any Payment Mode and follow the steps and Make Payment

Step 13

Print the Payment Receipt for uploading on the Application Form

Self Declaration

Date:

I Mr./Ms., aged years, PGDERP Application ID Indian Inhabitant, resident of

.....do hereby solemnly affirm and state as follow:

1. That I am the deponent of these declarations.

GAP Period (Educational/Professional)

	Mention Type of GAP Educational/ Professional)	From <Month -Year>	To <Month - Year>	Total Period of GAP <Year- Month>	Reason for GAP
Period 1					
Period 2					
Period 3					
Period 4					
Total Educational GAP	(Number of Years-Months)				
Total Professional GAP	(Number of Years-Months)				

Educational Marks Details

Semesters (Provide details till the latest semester result available with you)	Diploma (Write Specialization)		Graduation (Write Specialization)		Backlogs in Graduation	
	In SGPA	In %	In SGPA	In %	Dead	Alive
SEM I						
SEM II						
SEM III						
SEM IV						
SEM V						
SEM VI						
SEM VII						
SEM VIII						
CGPA/Aggregate %						
Supporting Document: Signed and Sealed Declaration by College / University						

2. That, this GAP and Educational Marks Details **Self-Declaration** is required to be produced before the concerned authority of COEP Technological University for the 2022-23 admission purposes.
3. That, the facts stated above are true to the best of my knowledge and belief.

Candidate Name:

Candidate Signature:

Mobile Number:

Email ID:

Educational Marks Details Declaration by College /University

Note: This document is applicable only for those candidates who have CGPA printed on their marksheets but the formula for conversion from CGPA to percentage is not known

College/University Name: _____

Semesters (Provide details till the latest semester result available with you)	Diploma (Write Specialization)		Graduation (Write Specialization)		Backlogs in Graduation	
	In SGPA	In %	In SGPA	In %	Dead	Alive
SEM I						
SEM II						
SEM III						
SEM IV						
SEM V						
SEM VI						
SEM VII						
SEM VIII						
CGPA/Aggregate %						
Formula used to convert grade point to % (Mentioned behind Grade Sheets)						
University/ College Stamp						
University/ College Signing Authority Signature						
University/ College Signing Authority Name and Designation						