

Gender

- ☐ Female
- ☐ Male
- ☐ Non-Binary

Spice_L...

- ☐ High
- ☐ Low
- ☐ Medium

Diet_Ty...

- ☐ Non-Veget...
- ☐ Vegan
- ☐ Vegetarian

Region

- ☐ Central
- ☐ East
- ☐ North
- ☐ South
- ☐ West

Sustainable Food Impact and Health Trends in India

Average of BMI

29.28

Avg of
Daily_Calorie_Intake

2.36K

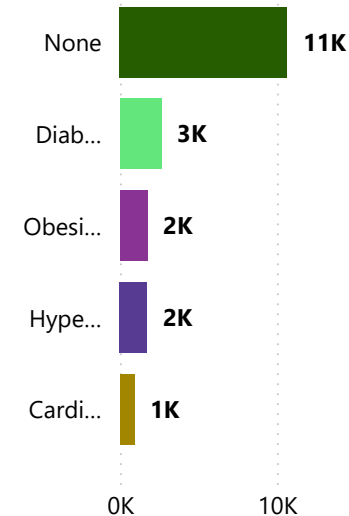
Count of Person_ID

17.69K

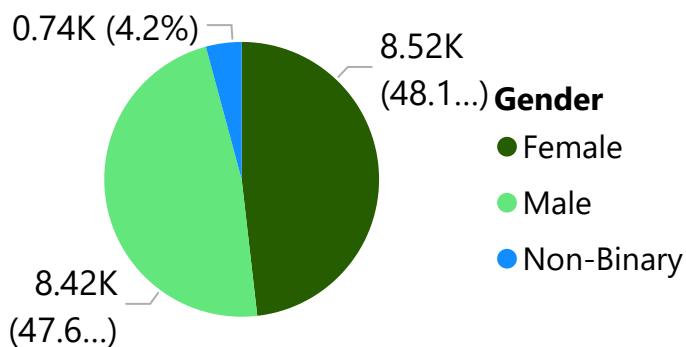
Avg of Health_Score

50.71

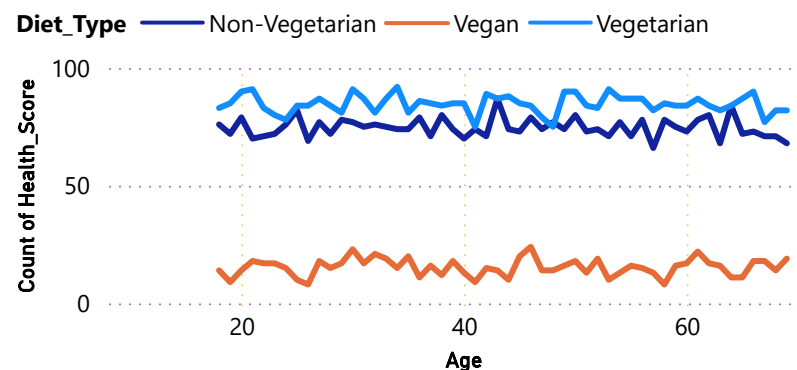
Prevalence of Common
Diseases



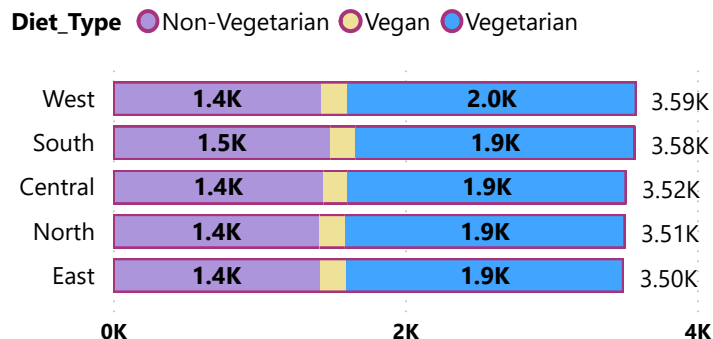
Gender Distribution of Respondents



Count of Health_Score by Age and Diet_Type



Diet Preference by Region



Cuisine Preference Among Respondents

