

Super Store Sales Dashboard

Region

Central

East

South

West

Sales

1.6M

Quantity

22K

Profit

175K

Average Delivery Days

4

Sales by Ship Mode

Stand...

0.33M

Secon...

0.11M

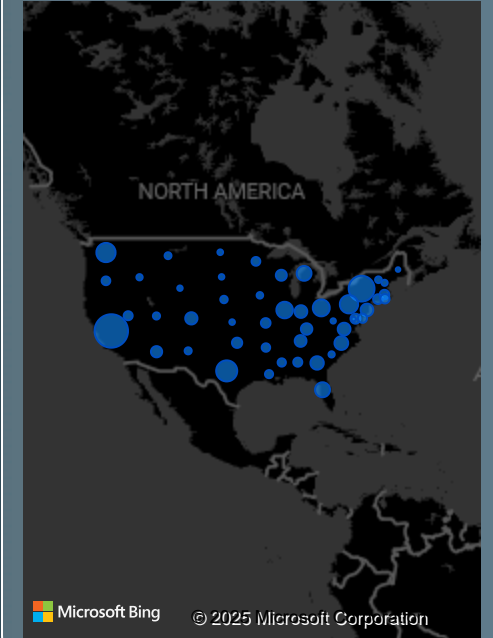
First Cl...

0.08M

Same ...

0.03M

Sum of Sales and Sum of Profit
by State



Sum of Sales by Segment


Home Office
19%

Consumer
48%

Corporate
33%

Monthly Sales by YoY

Year ● 2019 ● 2020



Sum of Sales by Payment Mode

Cards 22%

COD 43%

Online 35%

Monthly Profit by YoY

Year ● 2019 ● 2020



Sales by Category

Office ...

0.64M

Techn...

0.47M

Furnit...

0.45M

Sales by Sub-Category

Phones

0.2M

Chairs

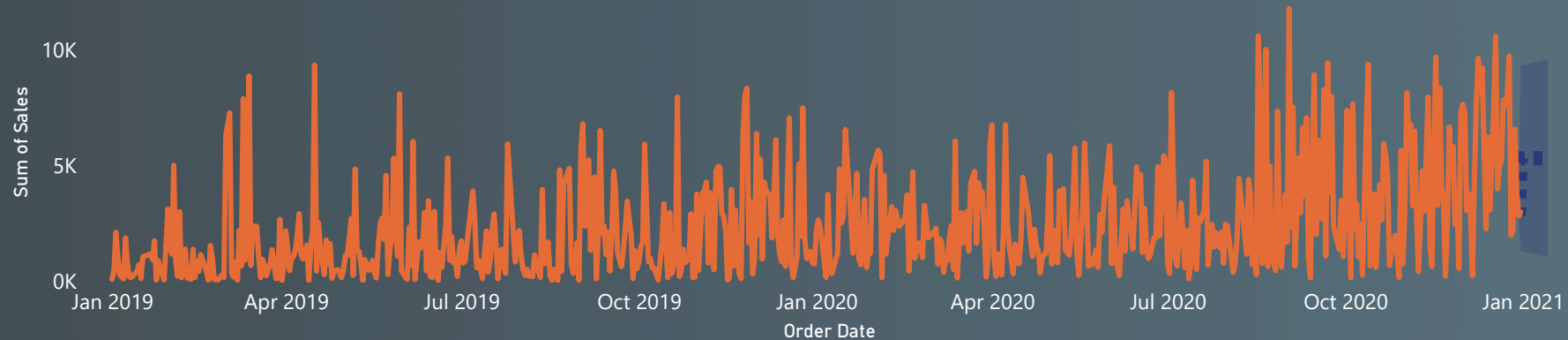
0.18M

Binders

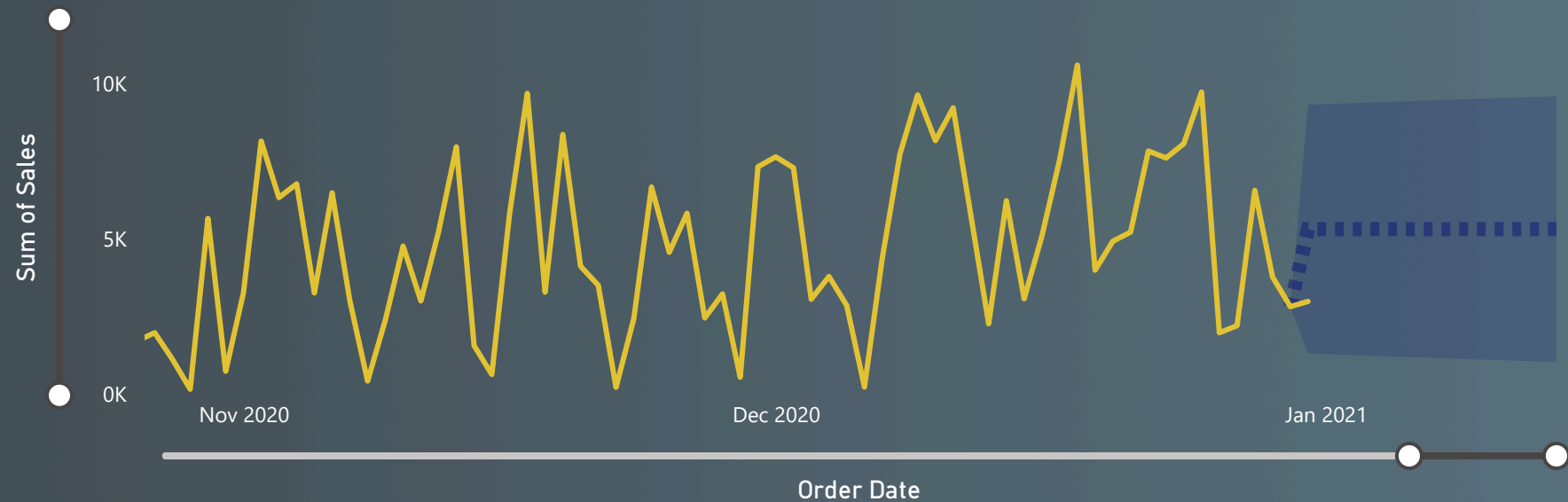
0.17M

Super Store Sales - 15 Days Forecast

Sum of Sales by Order Date



Sum of Sales by Order Date



Sales by State

