



BANK LOAN ANALYSIS

STATES

All

PURPOSE

All

GRADE

- ☐ Select all
- ☐ A
- ☐ B
- ☐ C
- ☐ D
- ☐ E
- ☐ F
- ☐ G

TOTAL LOAN APPLICATION

38.58K

TOTAL FUNDED AMOUNT

436M

TOTAL AMOUNT RECEIVED

473M

AVG INTEREST RATE

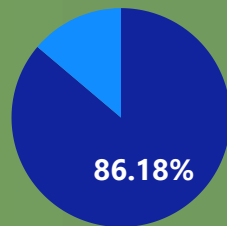
12.05

AVERAGE DTI

13.3

GOOD LOAN

PERCENTAGE OF GOOD LOAN



GOOD LOAN PERCENTAGE

TOTAL
86.18%

GOOD LOAN APPLICATION

33.24K

GOOD LOAN FUNDED AMOUNT

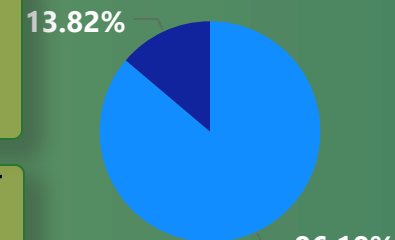
370M

GOOD LOAN RECEIVED AMOUNT

436M

BAD LOAN

PERCENTAGE OF BAD LOAN



BAD LOAN PERCENTAGE

TOTAL
13.82%

BAD LOAN APPLICATION

5.33K

BAD LOAN FUNDED AMOUNT

66M

BAD LOAN RECEIVED AMOUNT

37M

LOAN TABLE

| loan_status | Count of application_type | Sum of loan_amount | Avg INTEREST RATE | AVG DTI |
|-------------|---------------------------|--------------------|-------------------|---------|
| Fully Paid | 32145 | 351358350 | 11.64 | 13.17 |
| Charged Off | 5333 | 65532225 | 13.88 | 14.00 |
| Current | 1098 | 18866500 | 15.10 | 14.72 |
| Total | 38576 | 435757075 | 12.05 | 13.33 |



BANK LOAN ANALYSIS

TOTAL FUNDED AMOUNT

436M

TOTAL LOAN APPLICATION

38.58K

TOTAL AMOUNT RECEIVED

473M

AVG INTEREST RATE

12.05

AVERAGE DTI

13.3

STATE

All

LOAN STATUS

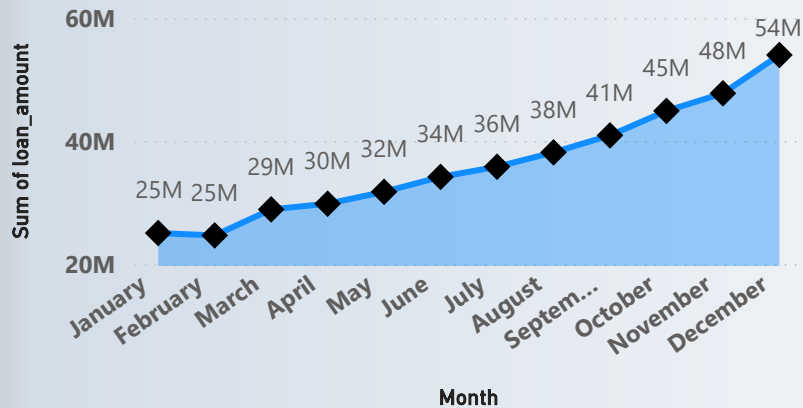
☐ Bad

☐ Good

GRADE

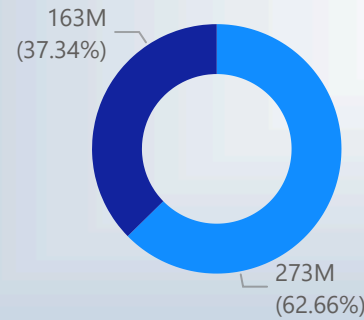
All

FUNDED AMOUNT BY MONTHS

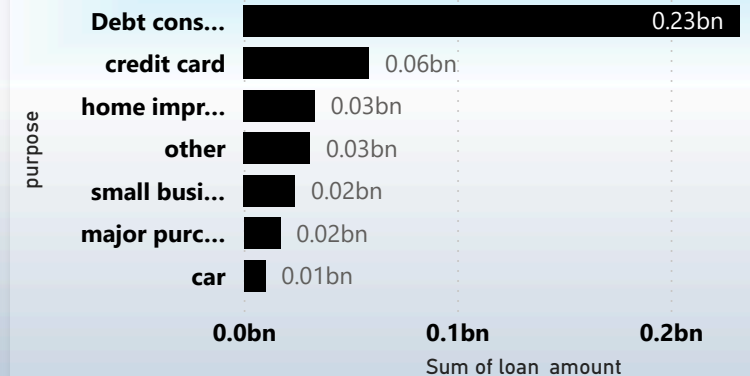


TOTAL FUNDED AMOUNT BY TERM

term 36 months 60 months



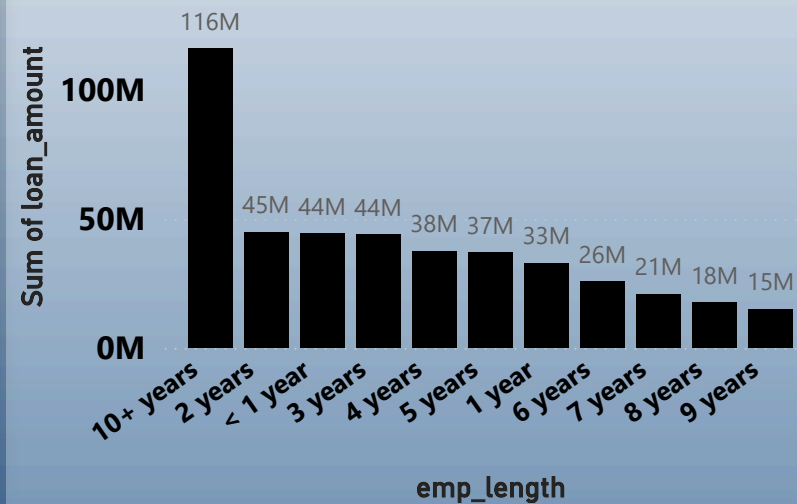
TOTAL FUNDED AMOUNT BY PURPOSE



TOTAL FUNDED AMOUNT BY STATES



TOTAL FUNDED AMOUNT BY EMP. LENGTH



TOTAL FUNDED Amt. BY HOME Ownership

