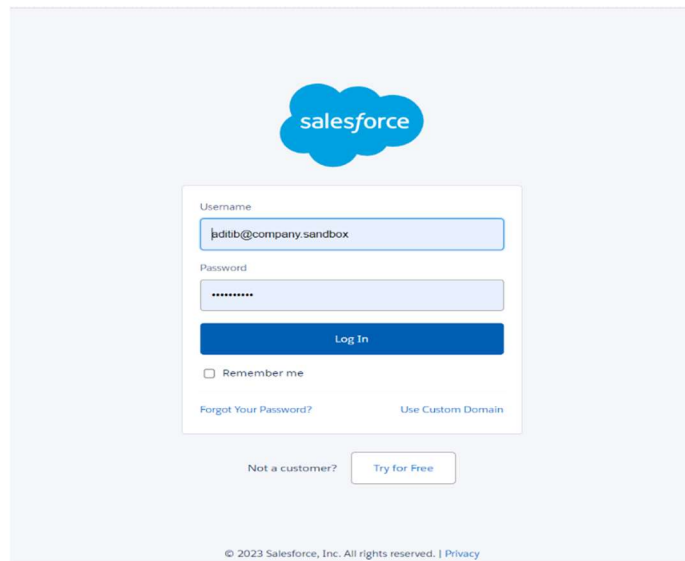


Steps for Creating an Application in Salesforce.com using Apex programming Language.

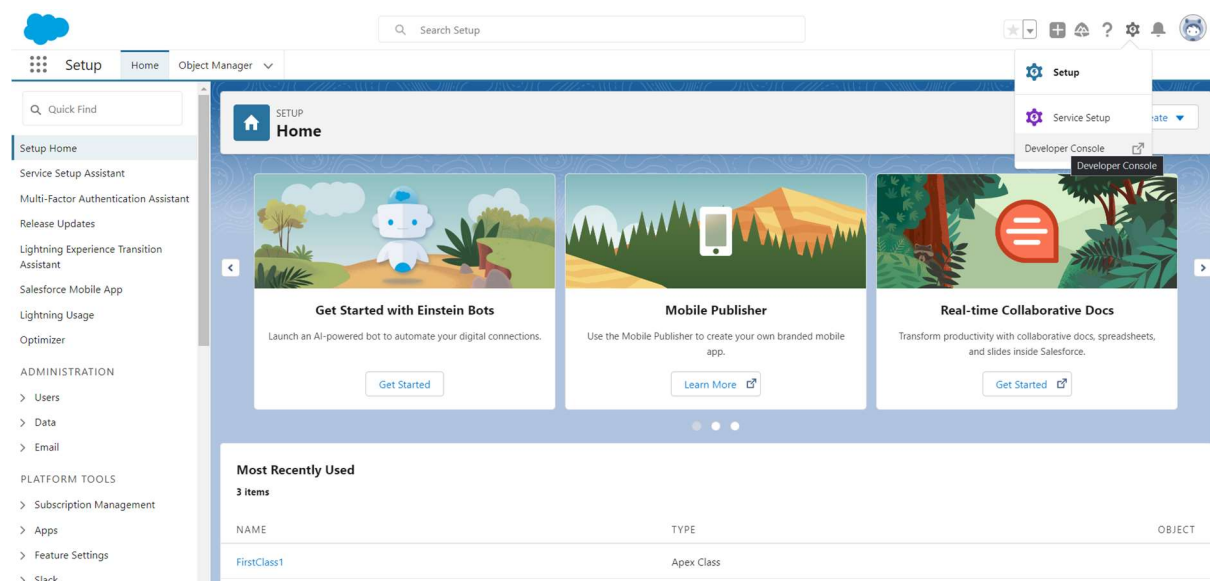
Step No 1: Create new org: <https://developer.salesforce.com/signup>

Step No 2: After signup, login using following URL  
<https://login.salesforce.com/>

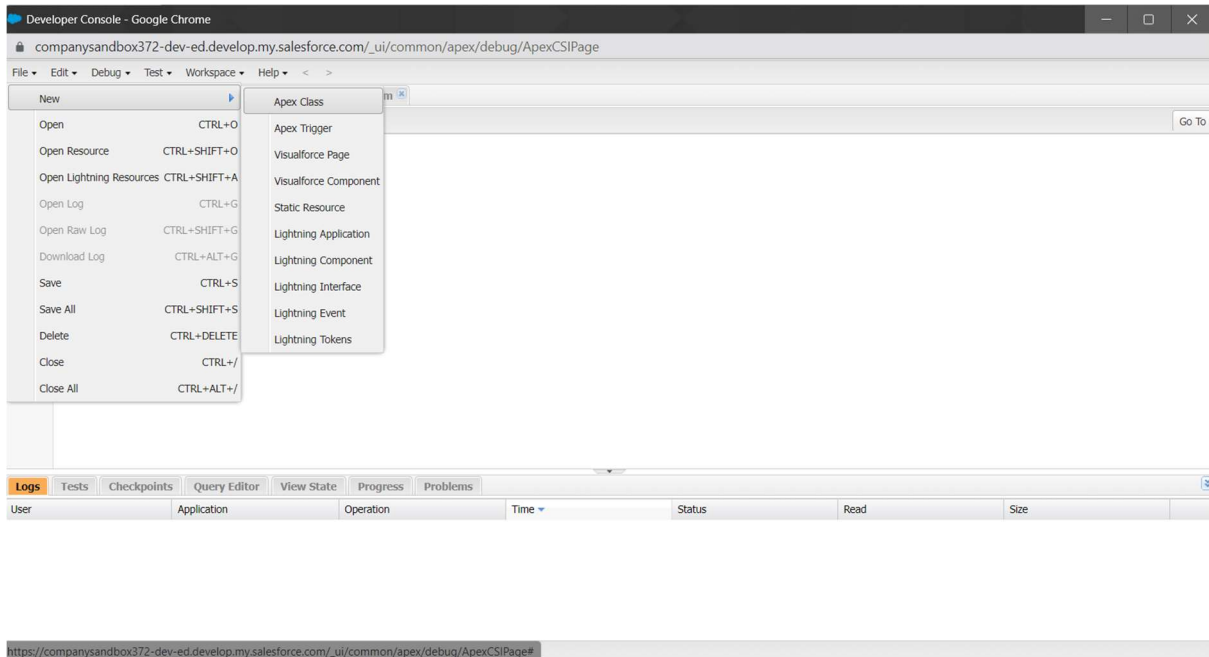
Step No 3: Login Page (Enter your credential to login)



## 1. Open Developer Console

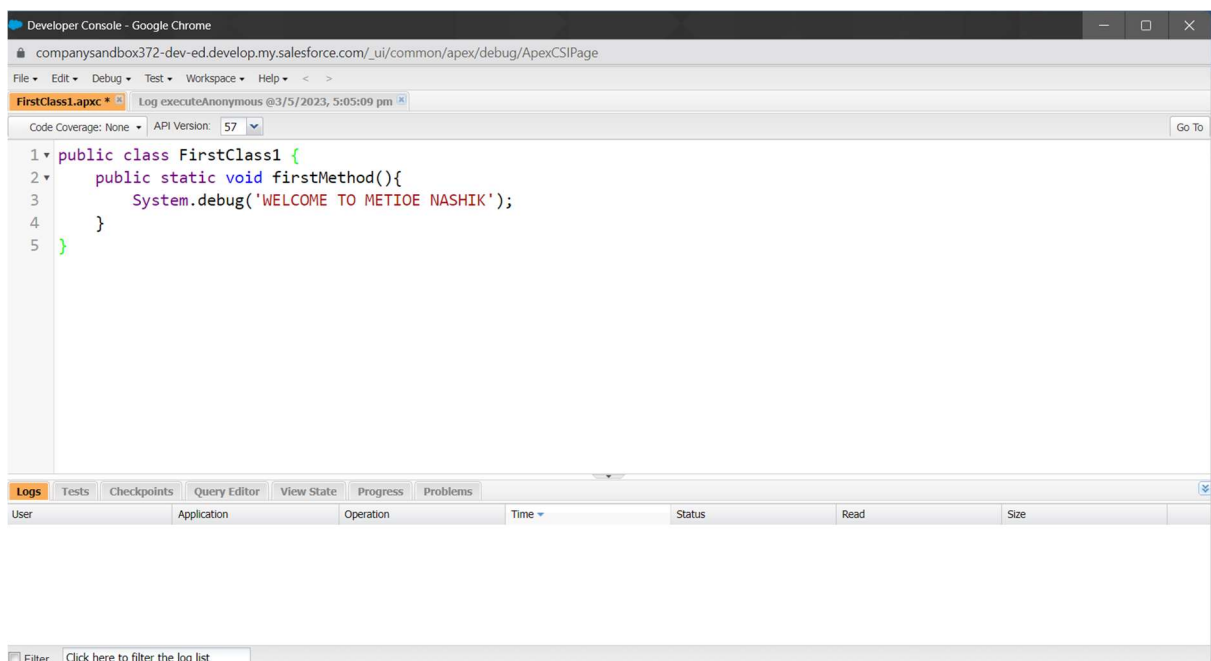


## 2. File ---> New ---> Select Apex Class



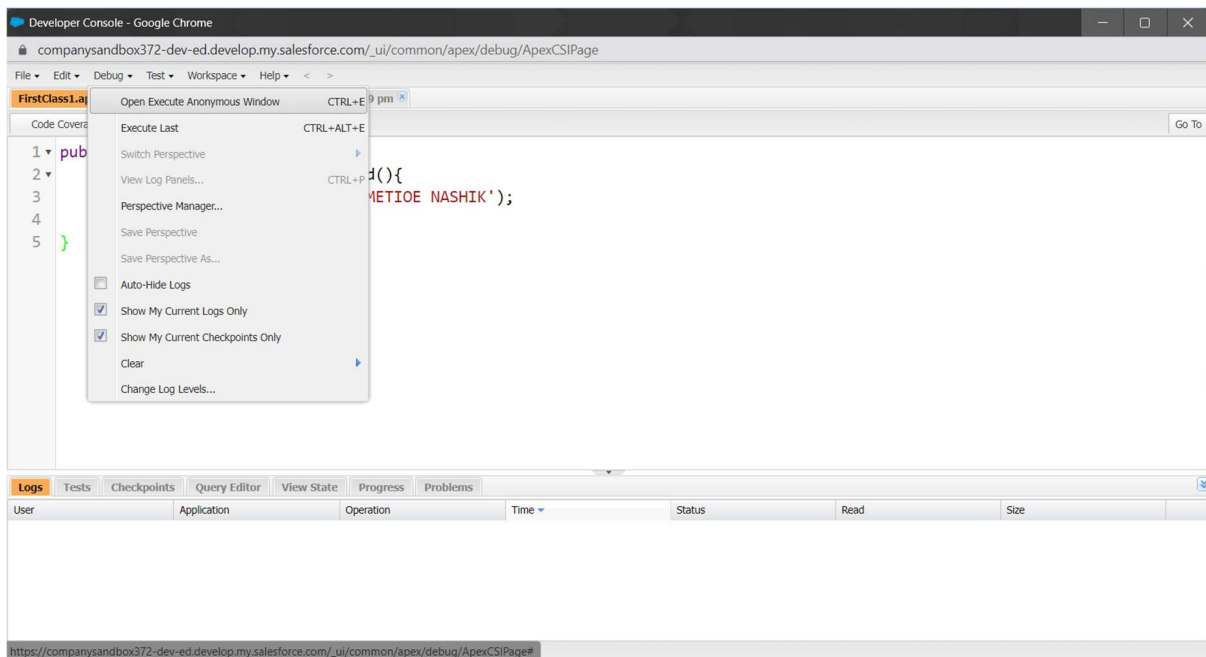
## 3. Type below mentioned code

```
public class FirstClass1 {  
    public static void firstMethod() {  
        System.debug('WELCOME TO METIOE NASHIK');  
    }  
}
```



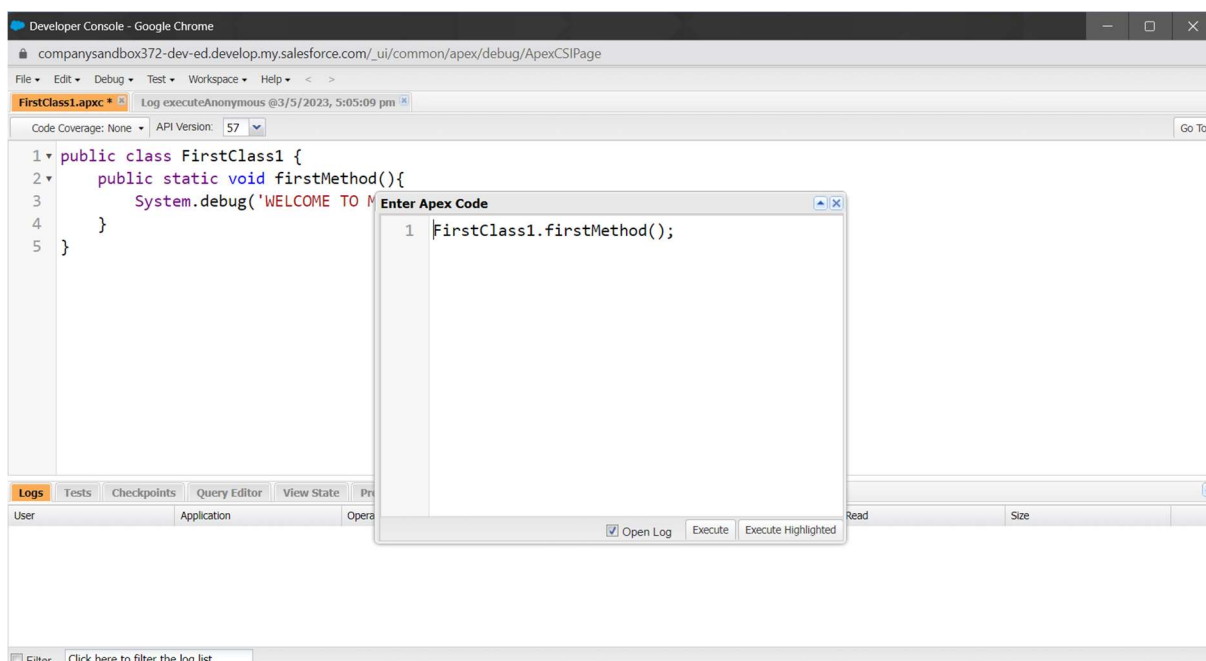
Note : you can write any code as application

#### 4. Click on Debug ---> Open Execute Anonymous Window



#### 5. Type below code(Apex Code)

FirstClass1.firstMethod();



Developer Console - Google Chrome

companysandbox372-dev-ed.develop.my.salesforce.com/\_ui/common/apex/debug/ApexCSIPage

File Edit Debug Test Workspace Help < >

FirstClass1.apxc \* Log executeAnonymous @3/5/2023, 5:05:09 pm Log executeAnonymous @5/3/2023, 7:56:26 PM

**Execution Log**

Timestamp	Event	Details
19:56:26:001	USER_INFO	[EXTERNAL]0055i000007FBySjAditiB@company.sandbox[(GMT+05:30) India Standard Time (Asia/Kolkata)](GMT+05:30)
19:56:26:001	EXECUTION_ST...	
19:56:26:001	CODE_UNIT_ST...	[EXTERNAL]execute_anonymous_apex
19:56:26:002	HEAP_ALLOCATE	[79]Bytes:3
19:56:26:002	HEAP_ALLOCATE	[84]Bytes:152
19:56:26:002	HEAP_ALLOCATE	[399]Bytes:408
19:56:26:002	HEAP_ALLOCATE	[412]Bytes:408
19:56:26:002	HEAP_ALLOCATE	[520]Bytes:48
19:56:26:002	HEAP_ALLOCATE	[139]Bytes:6
19:56:26:002	HEAP_ALLOCATE	[EXTERNAL]Bytes:1
19:56:26:002	STATEMENT_EX...	[1]
19:56:26:002	STATEMENT_EX...	[1]
19:56:26:002	HEAP_ALLOCATE	[52]Bytes:5
19:56:26:002	HEAP_ALLOCATE	[58]Bytes:5
19:56:26:002	HEAP_ALLOCATE	[66]Bytes:7

☐ This Frame ☐ Executable ☐ Debug Only ☐ Filter Click here to filter the log

**Logs** Tests Checkpoints Query Editor View State Progress Problems

User	Application	Operation	Time	Status	Read	Size
Aditi Bhavsar	Unknown	/services/data/v57.0/tooling/ex...	5/3/2023, 7:56:26 PM	Success		2.57 KB

☐ Filter Click here to filter the log list

## 7. Click on Debug only (You will get output)

Developer Console - Google Chrome

companysandbox372-dev-ed.develop.my.salesforce.com/\_ui/common/apex/debug/ApexCSIPage

File Edit Debug Test Workspace Help < >

FirstClass1.apxc \* Log executeAnonymous @3/5/2023, 5:05:09 pm Log executeAnonymous @5/3/2023, 7:56:26 PM

**Execution Log**

Timestamp	Event	Details
19:56:26:021	USER_DEBUG	[3]DEBUG WELCOME TO METJOE NASHIK

☐ This Frame ☐ Executable ☒ Debug Only ☐ Filter Click here to filter the log

**Logs** Tests Checkpoints Query Editor View State Progress Problems

User	Application	Operation	Time	Status	Read	Size
Aditi Bhavsar	Unknown	/services/data/v57.0/tooling/ex...	5/3/2023, 7:56:26 PM	Success		2.57 KB

☐ Filter Click here to filter the log list