

**2061-2090**

**2021-2050**

**Annual**

**JJAS**

**ON**

**DJF**

**MAM**

RCP45

RCP85

RCP45

RCP85

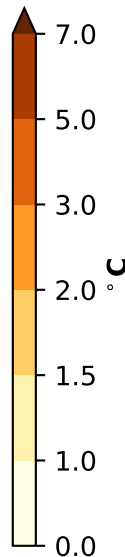
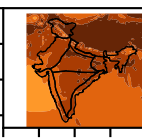
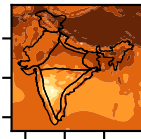
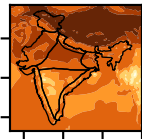
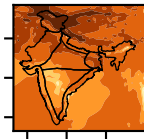
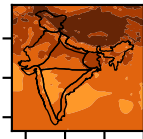
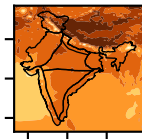
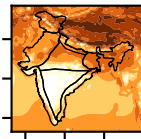
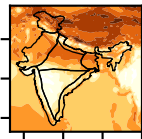
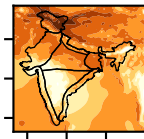
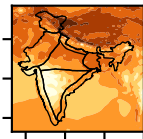
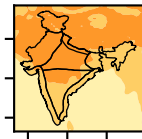
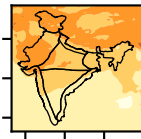
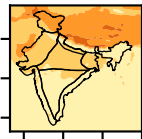
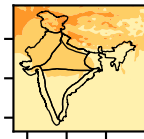
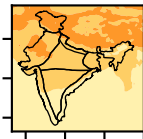
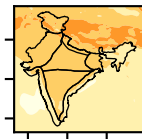
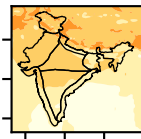
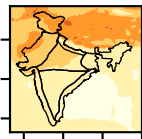
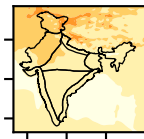
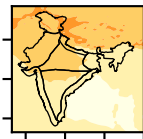


Fig. Seasonal change in  $T_{mean}$  for two scenarios (RCP4.5 and RCP8.5) for the near future (2021-2050) and long term future (2061-2090).