

Figures Used in Program



lock.ico



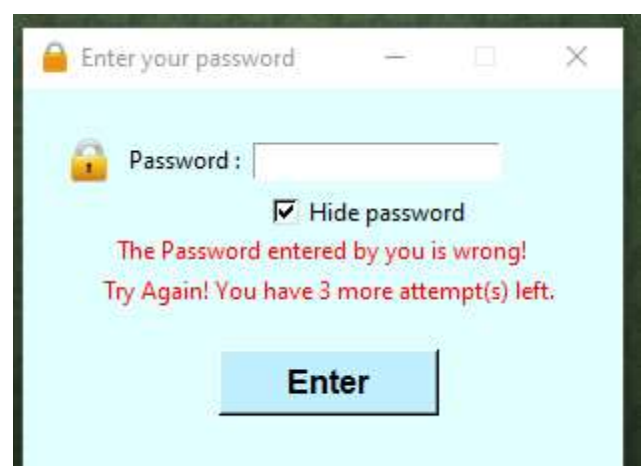
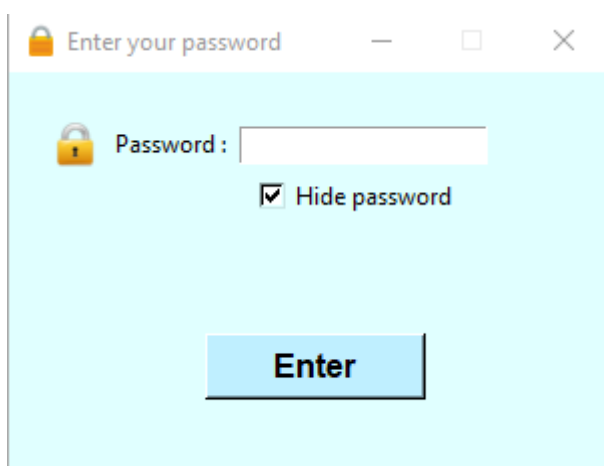
notepad.ico



calculator.ico



OUTPUT

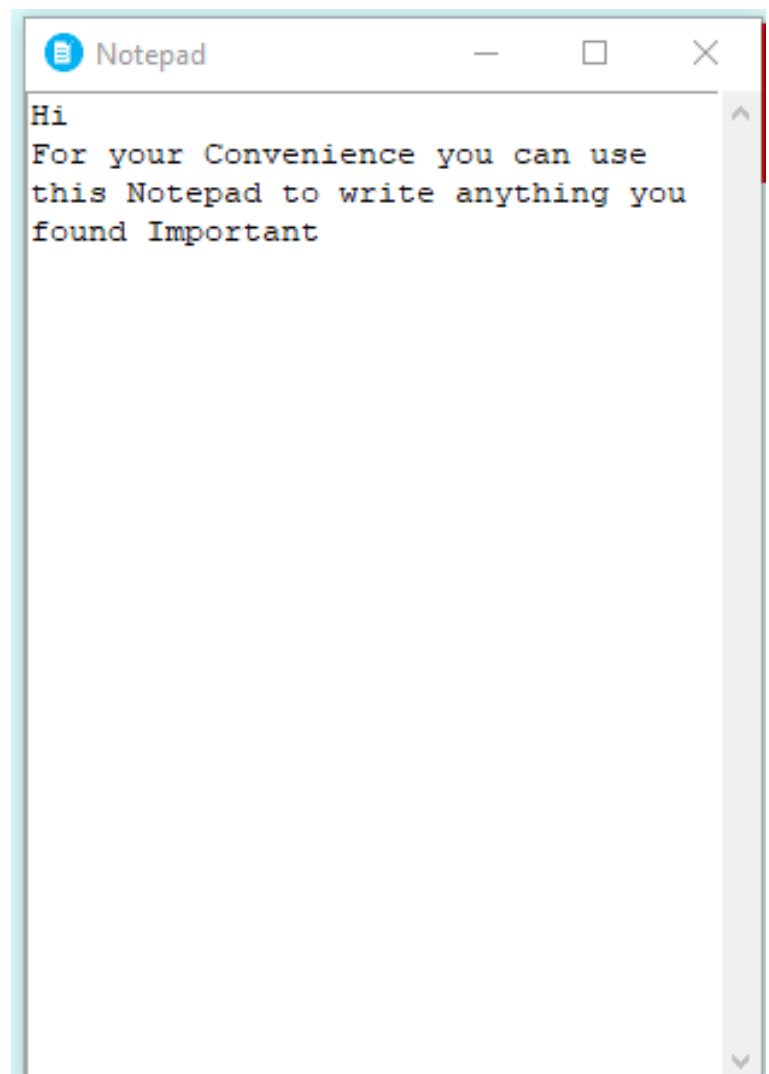



MoneyTrack

Balance : Rs. 32477.0



Activate Windows
Go to Settings to activate Windows.



[<- Back](#)

Balance : Rs. 32477.0

Total Income : Rs. 48500.0[+ Add](#)**Recent Transactions :**

Date	Amount	Description
15-10-2021	7000.0	Investment Returns
04-11-2021	1500.0	FD Returns
01-11-2021	20000.0	Salary
01-10-2021	20000.0	Salary

[Show All](#)
Activate Windows
Go to Settings to activate Windows.[<- Back](#)

Balance : Rs. 32477.0

Total Expense : Rs. 1023.0[+ Add](#)[Pie Chart](#)[Bar Graph](#)[Show Transaction](#)Activate Windows
Go to Settings to activate Windows.

[<- Back](#)

Balance : Rs. 32477.0

Create

+ Add/ Delete

Active Savings :

Title	Amount	Current Amount
Vacation	25000.0	5000.0
Car	1650000.0	10000.0

Activate Windows
Go to Settings to activate Windows.