

Credit Card Transaction Report

Revenue

55M

Total Interest

7.8M

Amount

44.5M

Count

655.7K

card_category	Sum of Revenue	Sum of total_trans_amt	Sum of interest_earned
---------------	----------------	------------------------	------------------------

Blue	46139398	36957875	6495887.7
------	----------	----------	-----------

Gold	2454072	2024078	373784.2
------	---------	---------	----------

Platinum	1135608	953314	161629.1
----------	---------	--------	----------

Silver	5586332	4586746	812081.3
--------	---------	---------	----------

Total	55315410	44522013	7843382.2
--------------	-----------------	-----------------	------------------

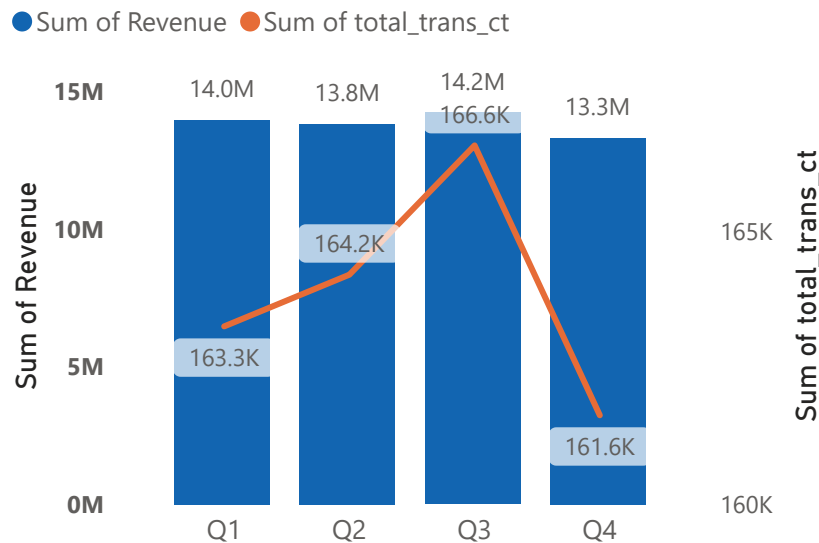
Q4

Q3

Q2

Q1

QTR Revenue and Total Trans Count



week_start_date

All

F

M

Low

Med

High

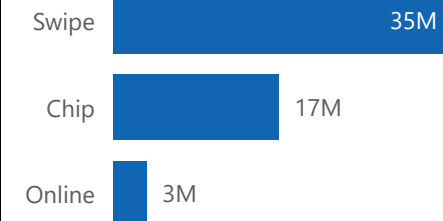
Silver

Blue

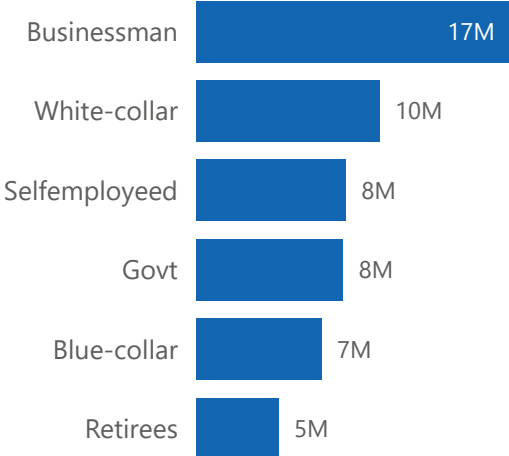
Gold

Platinum

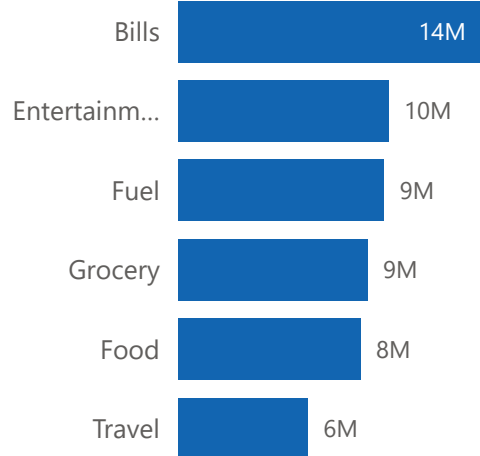
Revenue by Chip Use



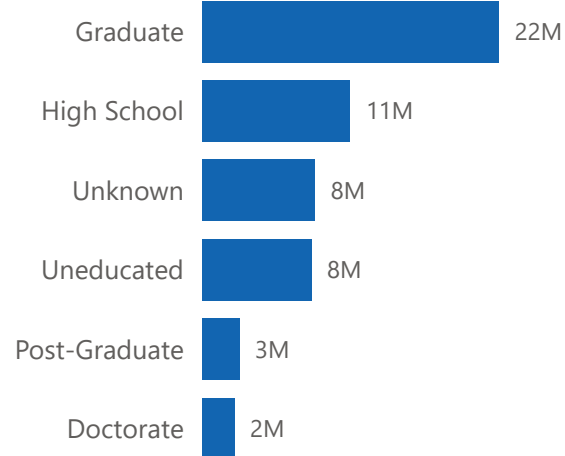
Revenue by Job



Revenue by Expenditure type



Revenue by Education Level



Revenue by Card Category

