

Cucumber Report

16 Jan 2025, 11:47:49 am

Start : Jan 16, 11:47:19.946 am

End : Jan 16, 11:47:49.314 am

Duration : 29.368 s

Features

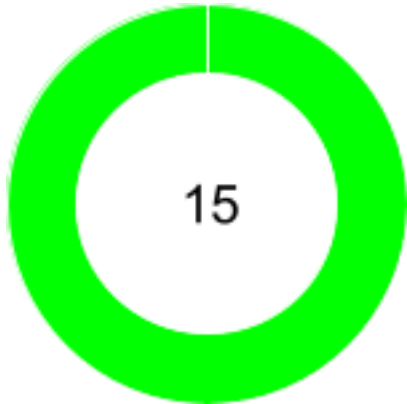
Scenarios

Steps

PASSED - 1
FAILED - 0
SKIPPED - 0

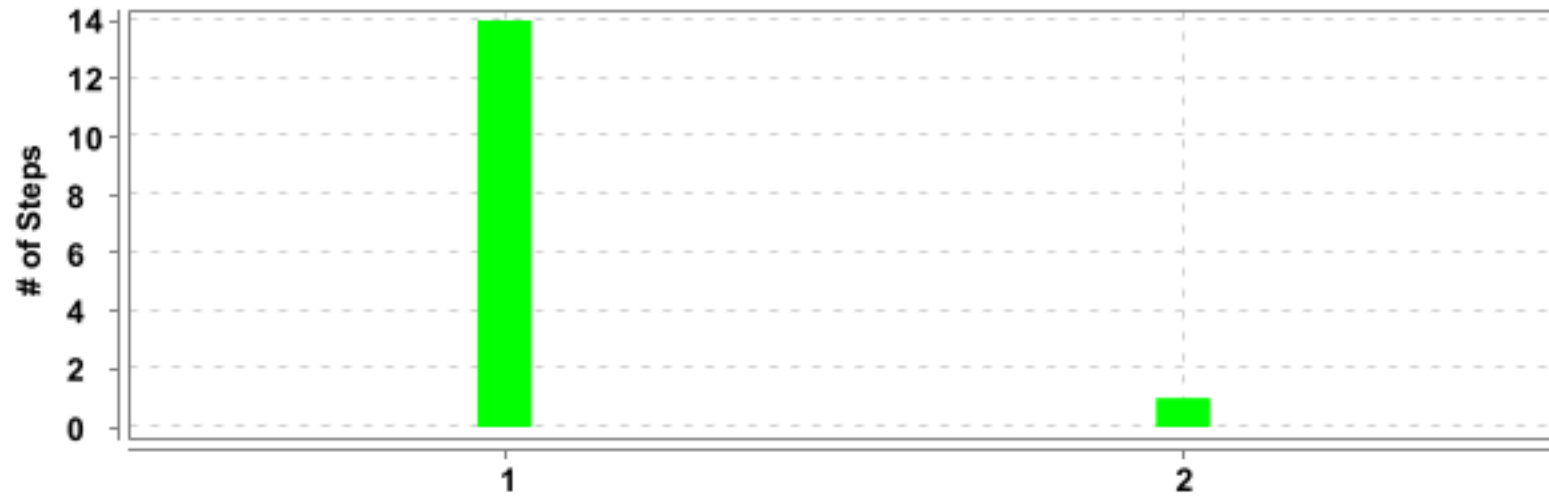
PASSED - 2
FAILED - 0
SKIPPED - 0

PASSED - 15
FAILED - 0
SKIPPED - 0




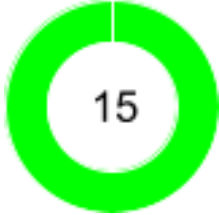


#	Feature Name	T	P	F	S	Duration
1	Login to practice page	2	2	0	0	29.368 s

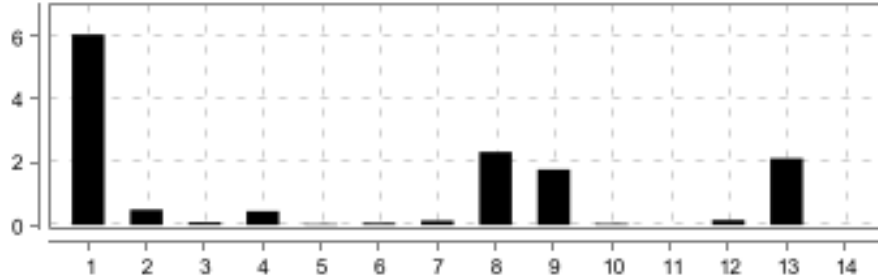



#	Feature Name	Scenario Name	T	P	F	S	Duration
1	Login to practice page	Verify practise page componant	14	14	0	0	25.138 s
2	Login to practice page	Verify practise page componant	1	1	0	0	4.221 s

(F)- Login to practice page

PASSED	DURATION - 29.368 s	Scenarios		Steps	
/ 11:47:19.946 am // 11:47:49.314 am /		Total - 2	2	Total - 15	15
		Pass - 2		Pass - 15	
		Fail - 0		Fail - 0	
		Skip - 0		Skip - 0	

(S)- Verify practise page componant

<div>PASSED</div> <div>DURATION - 25.138 s</div>		<div></div>	<div>Steps</div> <div>Total - 14</div> <div>Pass - 14</div> <div>Fail - 0</div> <div>Skip - 0</div>		<div></div>
<div>/ 11:47:19.949 am // 11:47:45.087 am /</div>					
<div>Login to practice page</div>					
<div>@Download_File</div>					

#	Step / Hook Details	Status	Duration
1	Given - Given Open practice page site "https://rahulshettyacademy.com/AutomationPractice/"	PASSED	6.068 s
2	When - When Select testdata from excel "Sheet1" 0	PASSED	0.492 s
3	And - And Check for radio button	PASSED	0.082 s
4	And - And Select suggestion country name	PASSED	0.436 s
5	And - And Select Dropdown example	PASSED	0.028 s
6	And - And Select check box	PASSED	0.060 s
7	And - And Enter value in hide field	PASSED	0.134 s
8	And - And Check new window is open or not	PASSED	2.329 s
9	And - And Check new tab is open or not	PASSED	1.767 s
10	And - And Check alert is handle	PASSED	0.046 s
11	And - And Find course amount from table	PASSED	0.001 s
12	And - And Enter value in hide field	PASSED	0.159 s
13	And - And Mousehover on page	PASSED	2.121 s
14	And - And Switch to frame	PASSED	0.001 s

(S)- Verify practise page componant

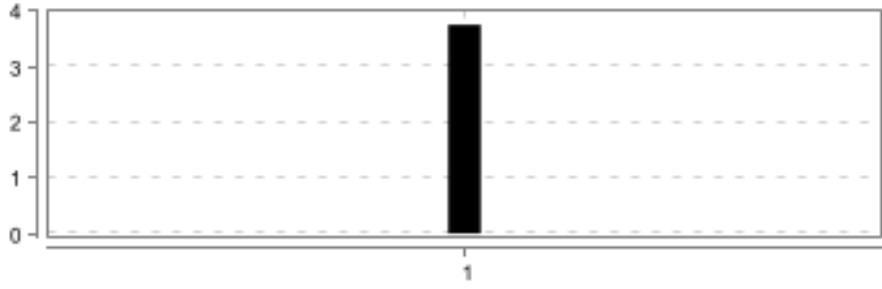
PASSED

DURATION - 4.221 s

/ 11:47:45.093 am // 11:47:49.314 am /

Login to practice page

@Portal_Open



A bar chart with a vertical axis from 0 to 4 and a horizontal axis with a single bar at position 1. The bar height is approximately 3.5.


Steps

Total - 1

Pass - 1

Fail - 0

Skip - 0



A green donut chart with the number 1 in the center, indicating 100% completion.

#	Step / Hook Details	Status	Duration
1	Given - Given Open practice page site "https://rahulshettyacademy.com/AutomationPractice/"	PASSED	3.753 s