

Cucumber Report

20 Aug, 2022 11:06:45 AM

Start : Aug 20, 11:06:02.557 AM

End : Aug 20, 11:06:40.573 AM

Duration : 38.016 s

Features

Scenarios

Steps

PASSED - 0

FAILED - 1

SKIPPED - 0

PASSED - 1

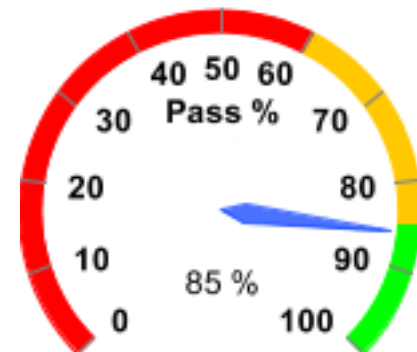
FAILED - 1

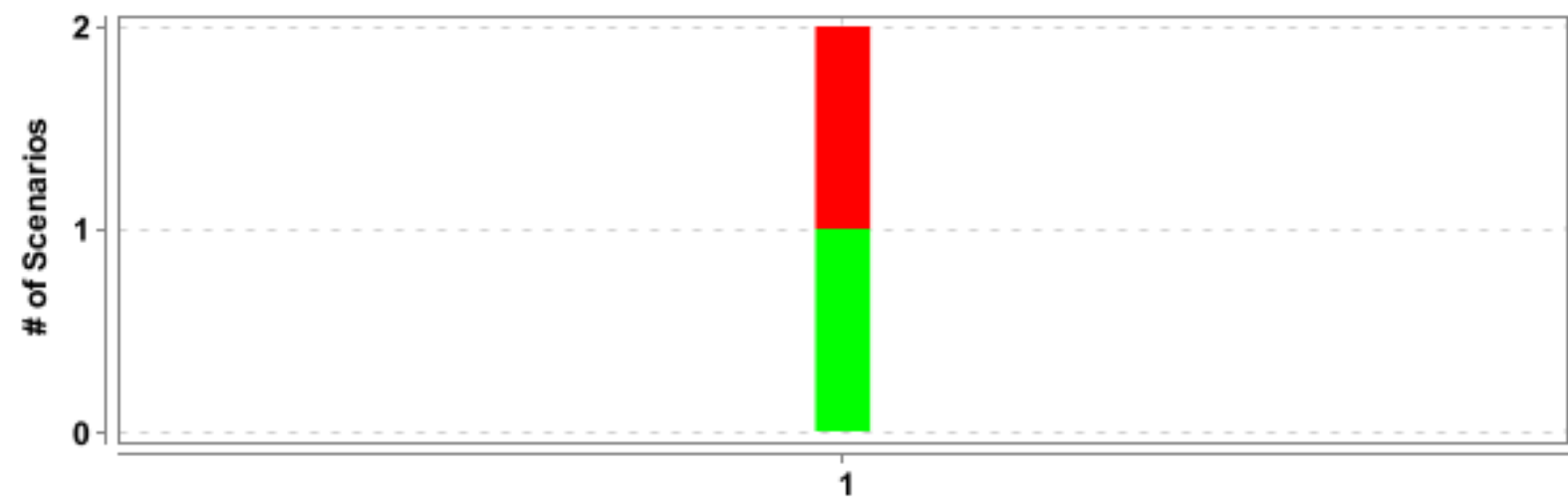
SKIPPED - 0

PASSED - 6

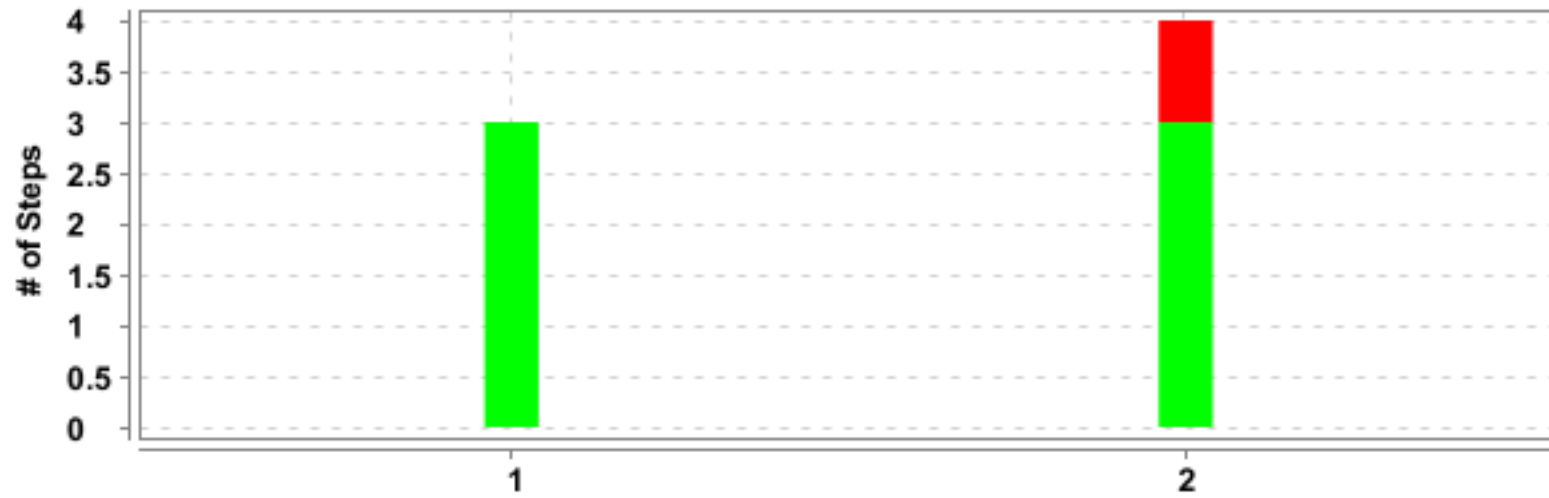
FAILED - 1

SKIPPED - 0







#	Feature Name	T	P	F	S	Duration
1	Actitime Login Feature	2	1	1	0	38.016 s

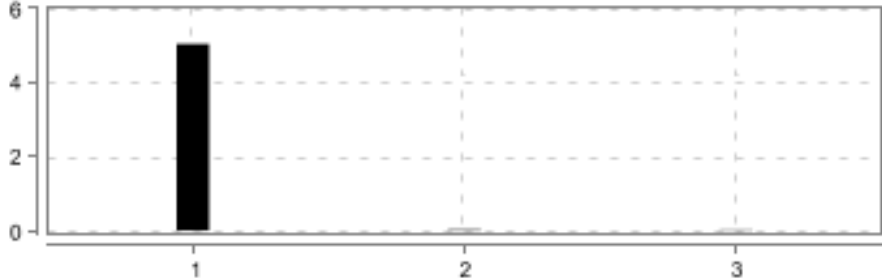



#	Feature Name	Scenario Name	T	P	F	S	Duration
1	<u>Actitime Login Feature</u>	<u>ActiTime Login Page title</u>	3	3	0	0	22.129 s
2	<u>Actitime Login Feature</u>	<u>ActiTime Login Test Case</u>	4	3	1	0	15.522 s

(F)- Actitime Login Feature

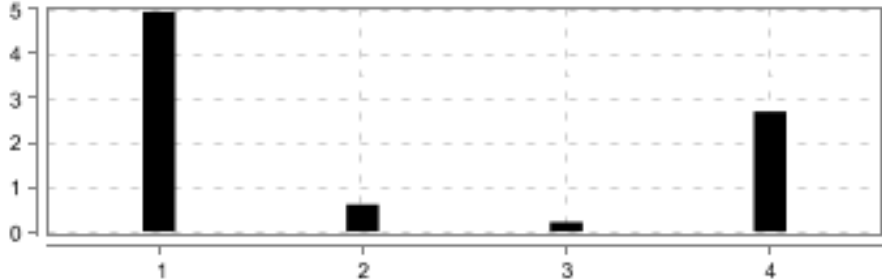

FAILED	DURATION - 38.016 s	Scenarios		Steps	
/ 11:06:02.557 AM // 11:06:40.573 AM /		Total - 2		Total - 7	
		Pass - 1		Pass - 6	
		Fail - 1		Fail - 1	
		Skip - 0		Skip - 0	

(S)- ActiTime Login Page title

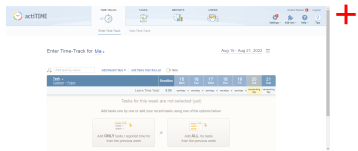
PASSED	DURATION - 22.129 s		Steps	
/ 11:06:02.580 AM // 11:06:24.709 AM /			Total - 3	
Actitime Login Feature			Pass - 3	
@Smoke			Fail - 0	
			Skip - 0	

#	Step / Hook Details	Status	Duration
1	Given User is on the login page	PASSED	5.034 s
2	When User gets the title of the page	PASSED	0.030 s
3	Then Title of login page should be "actiTIME - Login"	PASSED	0.015 s

(S)- ActiTime Login Test Case

FAILED	DURATION - 15.522 s		Steps	
/ 11:06:25.051 AM // 11:06:40.573 AM /			Total - 4	
Actitime Login Feature			Pass - 3	
@Smoke @Regression			Fail - 1	
			Skip - 0	

#	Step / Hook Details	Status	Duration
1	Given User is on the login page	PASSED	4.943 s

#	Step / Hook Details	Status	Duration
2	When User enters "admin" and "manager"	PASSED	0.607 s
3	And User clicks on login button	PASSED	0.213 s
4	Then Page title should be "actiTIME - Enter Time-Track123"	FAILED	2.701 s
	<pre> java.lang.AssertionError at org.junit.Assert.fail(Assert.java:86) at org.junit.Assert.assertTrue(Assert.java:41) at org.junit.Assert.assertTrue(Assert.java:52) at stepDefinitions.LoginStepDef.home_Page_title_should_be(LoginStepDef.java:51) at ?.Page title should be "actiTIME - Enter Time-Track123"(file:///G:/TestF/FrameworkActitimeEx1/src/test/resources/org/features2/LoginPage.feature:18) * Not displayable characters are replaced by '?'. </pre>		
	AFTER - org.applicationHooks.AppHooks.takeScreenshot(io.cucumber.java.Scenario)	PASSED	1.564 s
	ActiTime_Login_Test_Case		
			

(Step) AFTER - org.applicationHooks.
AppHooks.takeScreenshot(io.cucumber.
java.Scenario)

(S) ActiTime Login Test Case

(F) Actitime Login Feature

The screenshot displays the actiTIME web application interface. The top navigation bar includes the actiTIME logo, tabs for TIME-TRACK, TASKS, REPORTS, and USERS, and a user profile section for Robert Barber with a Logout link. Below the navigation bar, the 'Enter Time-Track' page is shown for the week of August 15 - Aug 21, 2022. The page features a 'Task' dropdown menu with 'Customer / Project' selected, a 'Deadline' field, and a calendar view. The calendar shows the week from Monday (15) to Sunday (21), with Saturday (20) and Sunday (21) marked as 'nonworking day'. The 'Leave Time Total' is displayed as 0:00. Below the calendar, a message states 'Tasks for this week are not selected (yet)' and provides instructions to 'Add tasks one by one or add your recent tasks using one of the options below:'. Two options are presented: 'Add ONLY tasks I reported time for from the previous week' and 'Add ALL my tasks from the previous week'.

actiTIME

TIME-TRACK

TASKS

REPORTS

USERS

Robert Barber | Logout

Settings Add-ons Help Tips

Enter Time-Track

View Time-Track

Enter Time-Track for Me

Aug 15 - Aug 21, 2022

Add task by name Add Recent Task Add Tasks from the List New

Task	Deadline	15 Mon	16 Tue	17 Wed	18 Thu	19 Fri	20 Sat	21 Sun
Customer / Project		workday	workday	workday	workday	workday	nonworking day	nonworking day

Leave Time Total: 0:00

Tasks for this week are not selected (yet)

Add tasks one by one or add your recent tasks using one of the options below:

Add ONLY tasks I reported time for from the previous week

or

Add ALL my tasks from the previous week