

# Credit Card Transaction Report

Revenue  
**55.3M**

Total Inter...  
**44.5M**

Amount  
**7.8M**

Count  
**655.7K**

Q4

Q3

Q2

Q1

Week\_Start\_Date

All

Silver

Blue

Gold

Platin...

MED

LOW

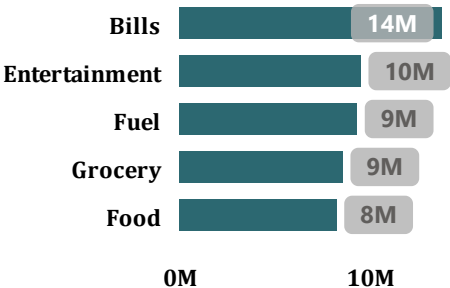
HIGH

F

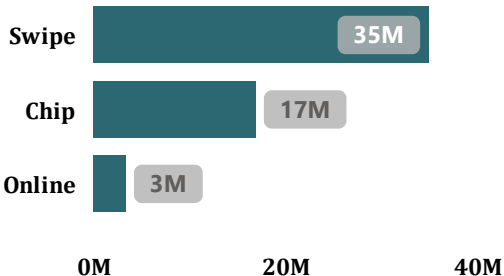
M

| Card_Category | Sum of Revenue | Sum of Total_Trans_Amt | Sum of Interest_Earned |
|---------------|----------------|------------------------|------------------------|
| Blue          | 46139398       | 36957875               | 64,95,887.74           |
| Silver        | 5586332        | 4586746                | 8,12,081.28            |
| Gold          | 2454072        | 2024078                | 3,73,784.16            |
| Platinum      | 1135608        | 953314                 | 1,61,629.05            |
| Total         | 55315410       | 44522013               | 78,43,382.23           |

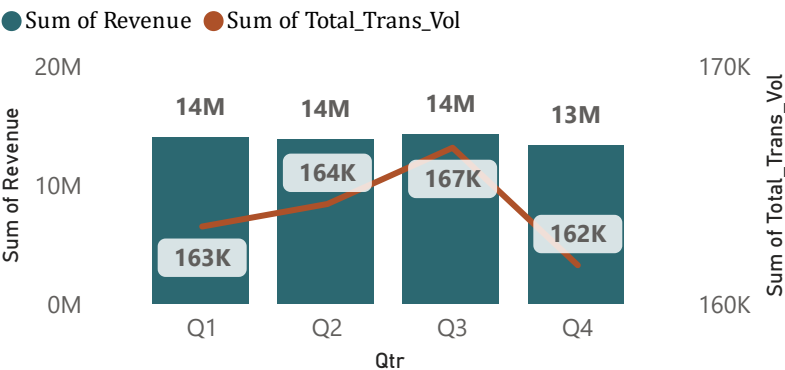
Revenue by Expenditure\_Type



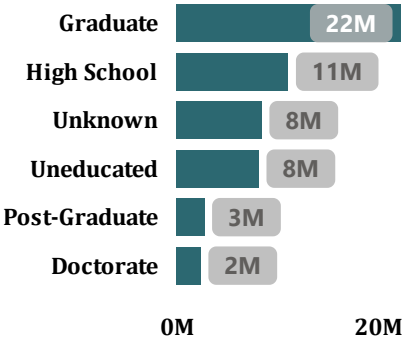
Revenue by Card Used Type



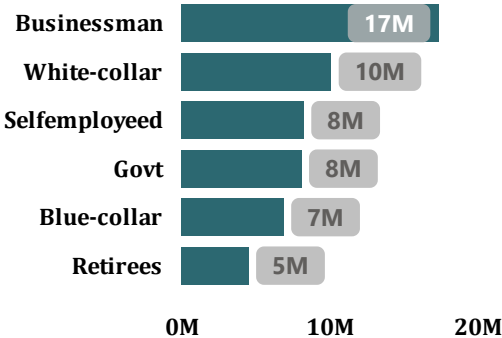
QTR Revenue and Total\_Trans Count



Revenue by Education



Revenue by Customer Job



Revenue by Card Type

