

91.55%

Present %

11.15%

WFH %

1.08%

SL %

Employee Presence Tracker

↶

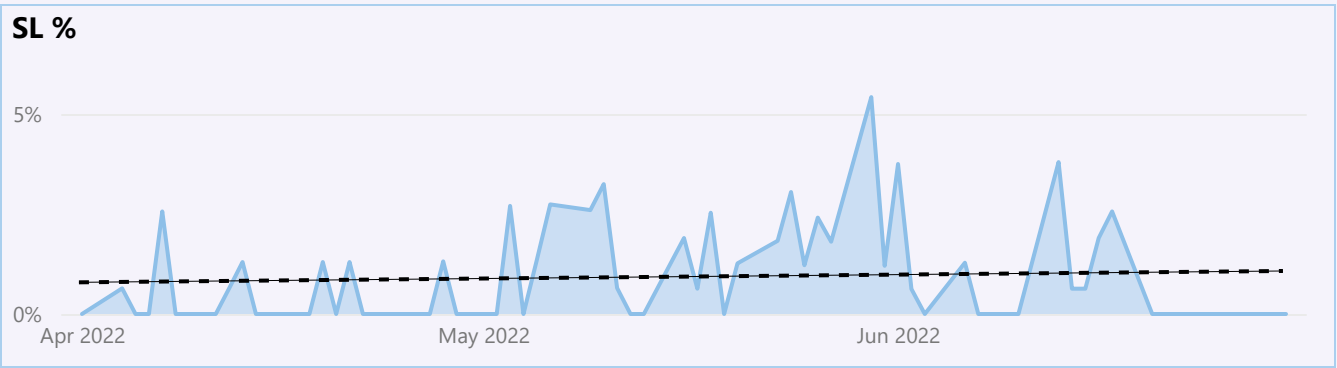
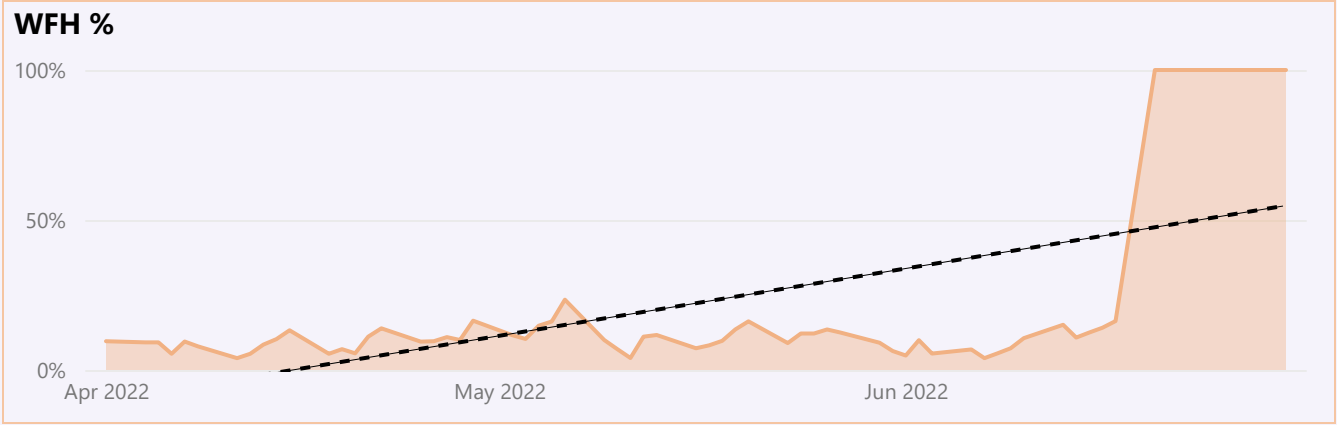
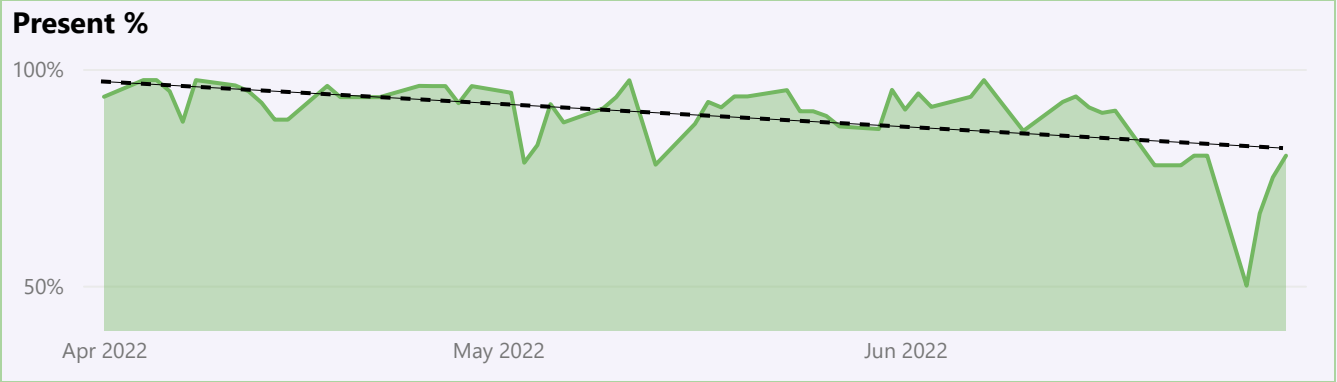
■ Apr, 22

■ May, 22

■ Jun, 22

Name	Present %	WFH %	SL %
Aditya Walls	93.33%	7.14%	0.00%
Adriel Pace	98.21%	5.45%	0.00%
Adyson Moyer	98.21%	10.91%	0.00%
Alexander Davenport	100.00%	100.00%	0.00%
Alyson Huber	100.00%	0.00%	0.00%
Ana Little	76.36%	0.00%	1.82%
Andrew Cummings	95.24%	40.00%	0.00%
April Ayers	96.43%	0.00%	1.79%
Athena Rios	90.00%	7.41%	0.00%
Ayanna Atkins	58.93%	9.09%	10.71%
Total	91.55%	11.15%	1.08%

Name	1 April, 2022	2 April, 2022	3 April, 2022	4 April,
Aditya Walls				
Adriel Pace	P	WO	WO	P
Adyson Moyer	P	WO	WO	P
Alexander Davenport				
Alyson Huber				
Ana Little	P	WO	WO	P
Andrew Cummings	P	WO	WO	P
April Ayers	P	WO	WO	P
Athena Rios				
Ayanna Atkins	WFH	WO	WO	P
Bo Cordova	P	WO	WO	P



DAY of Week	Present %
Tue	92.69%
Mon	92.66%
Wed	91.89%
Thu	90.54%
Fri	90.08%
Sat	0.00%
Sun	0.00%

DAY of Week	WFH %
Fri	13.83%
Thu	12.86%
Mon	10.01%
Wed	9.58%
Tue	9.36%
Sat	0.00%
Sun	0.00%

DAY of Week	SL %
Mon	1.59%
Tue	1.20%
Thu	1.03%
Wed	0.92%
Fri	0.69%
Sat	0.00%