

PERSONAL
CREDIT
CARD
SPEND
ANALYSIS



(Blank) 2022 2023 2024 (Blank) Jan Feb Mar Apr May Jun Jul Aug Sep Oct Nov

TotalAmount

3.38K

Transactions

214

Max transaction...

\$131.49

Min transaction...

0.53

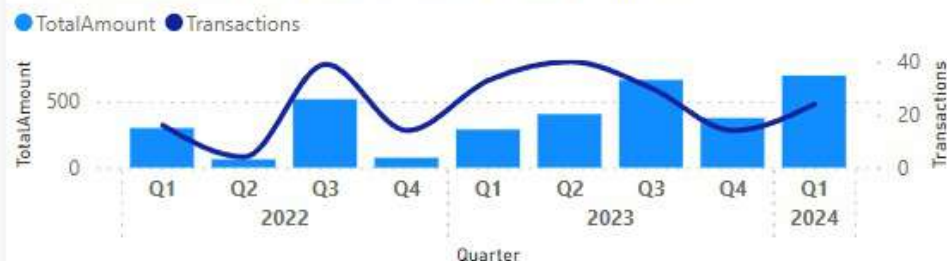
Most Expensive...

Jan-2024

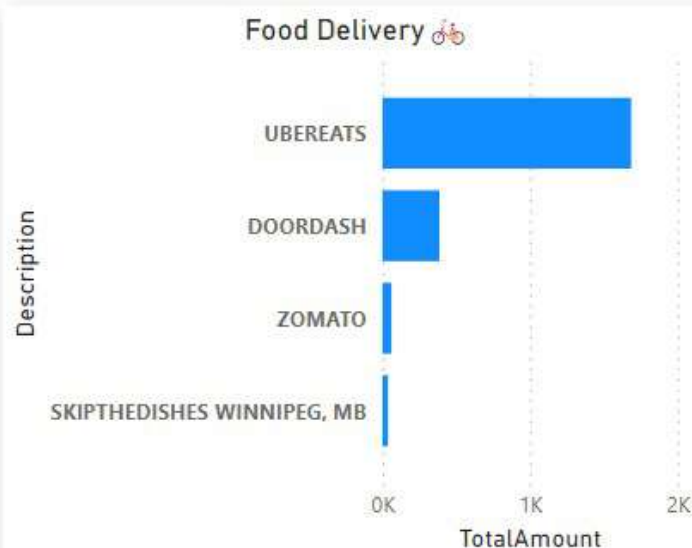
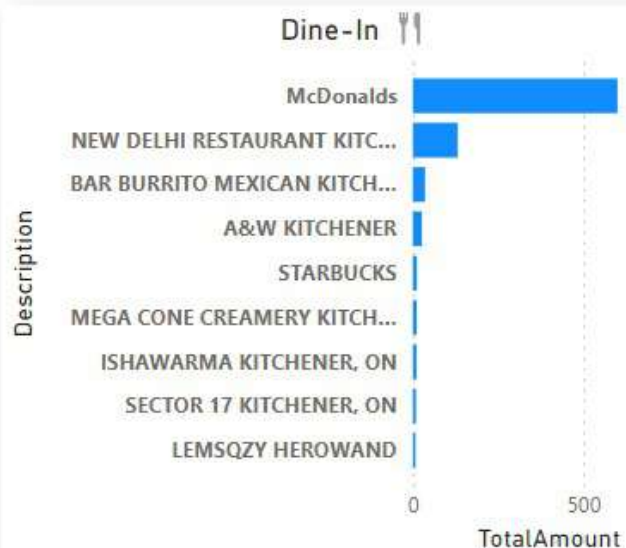
Least. Expensive...

Jun-2022

TotalAmount and Transactions by Year and Quarter



Year	Month Name	TotalAmount	Transactions	Monthly Spending Growth Rate	Year
2022	Feb	70.01	7		
2022	Mar	228.65	9	69.38%	
2022	Apr	37.27	1	-513.50%	
2022	May	23.15	2	-60.99%	
Total		3,376.14	214		



PERSONAL

CREDIT

CARD

SPEND

ANALYSIS



TotalAmount

21.01K

Transactions

437

Max transaction...

\$1.09479K

Min transaction...

0.05

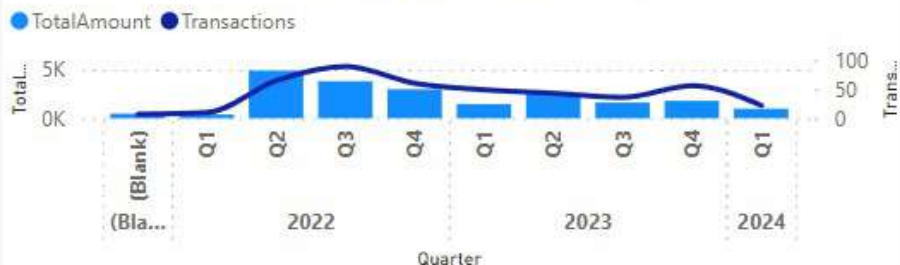
Most Expensive...

Jun-2022

Least. Expensive...

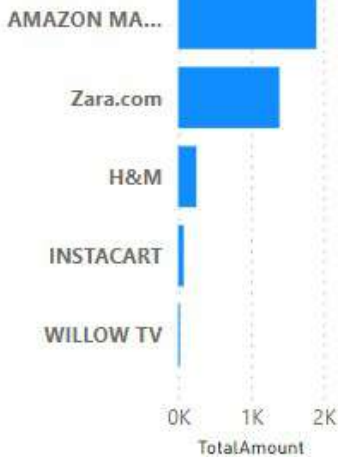
Mar-2022

TotalAmount and Transactions by Year and Quarter



Year	Month Name	TotalAmount	Transactions	Monthly Spending Growth Rate	Year
		484.59	7		
2022	Feb	332.24	8		
2022	Mar	63.49	2	-423.30%	
2022	Apr	1,552.15	20	95.91%	
Total		21,011.45	437		

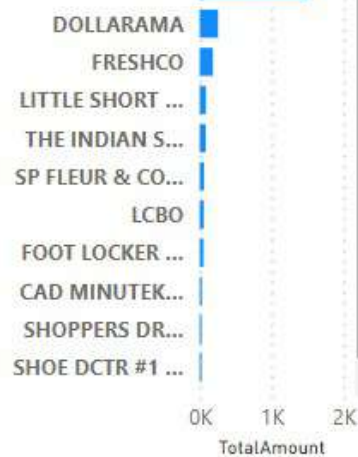
Online Shopping



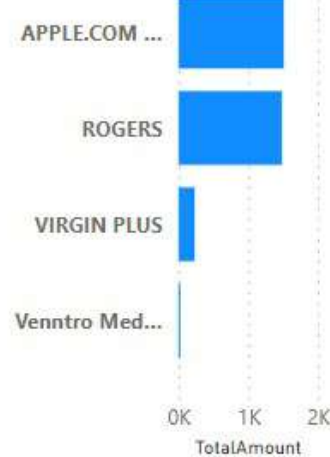
Gadgets



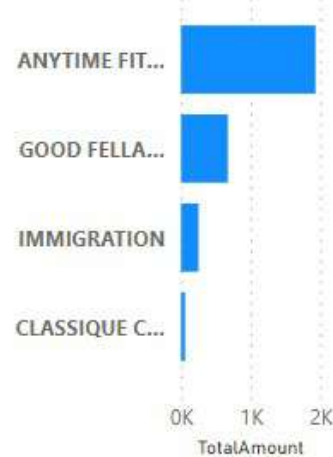
Retail



Phone



Other Monthly Expenses



PERSONAL

CREDIT

CARD

SPEND

ANALYSIS



TotalAmount

3.09K

Transactions

144

Max transaction...

\$73

Min transaction...

6.78

Most Expensive...

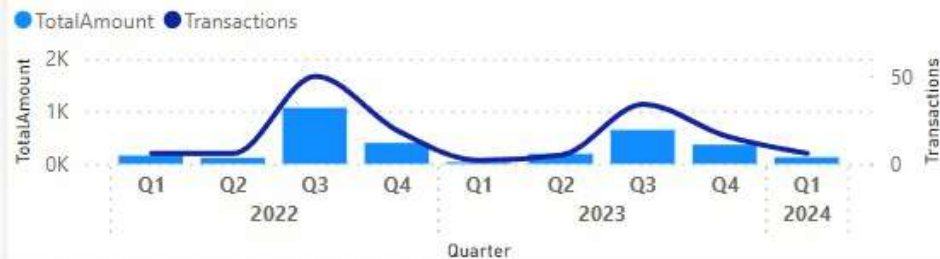
Jul-2022

Least. Expensive...

May-2022

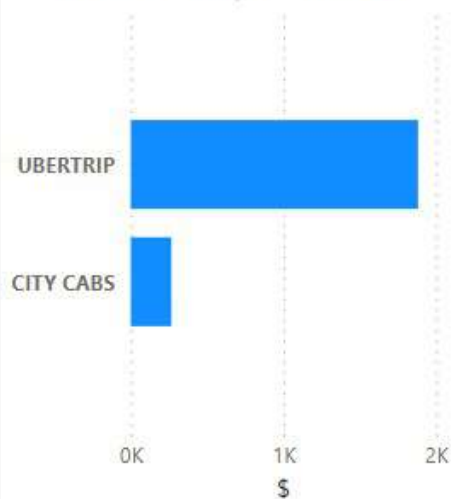


TotalAmount and Transactions by Year and Quarter

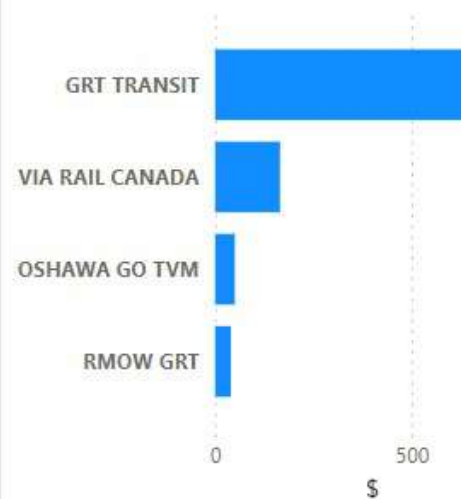


Year	Month Name	TotalAmount	Transactions	Monthly Spending Growth Rate
2022	Feb	160.00	6	
2022	Apr	31.29	2	
2022	May	11.29	1	-177.15%
2022	Jun	72.76	3	84.48%
Total		3,093.90	144	

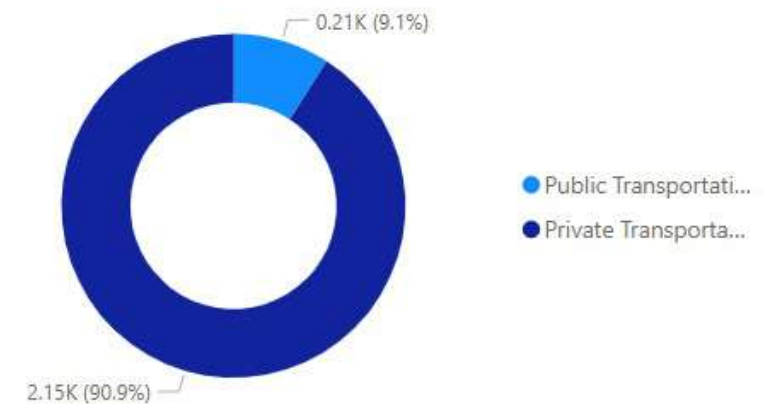
Private Transportation 🚗



Public Transportation 🚆



Total Spend Analysis 🇨🇦



PERSONAL

CREDIT

CARD

SPEND

ANALYSIS



TotalAmount

21.45K

Transactions

55

Max transaction...

\$7.911K

Min transaction...

1.00

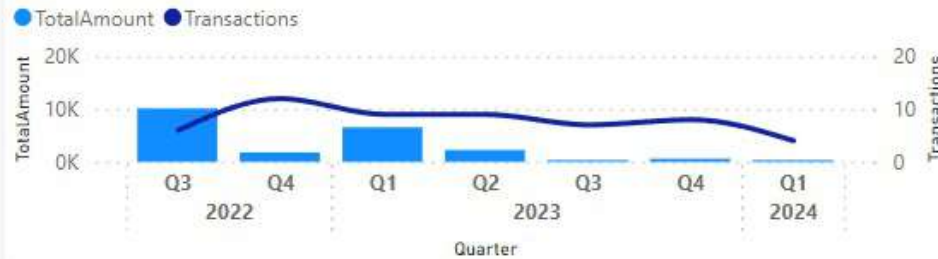
Most Expensive...

Aug-2022

Least. Expensive...

Jun-2023

TotalAmount and Transactions by Year and Quarter




Year	Month Name	TotalAmount	Transactions	Monthly Spending Growth Rate
2022	Aug	10,100.22	5	
2022	Sep	27.11	1	-37156.44%
2022	Oct	68.75	1	60.57%
2022	Nov	294.79	4	76.68%
Total		21,453.30	55	

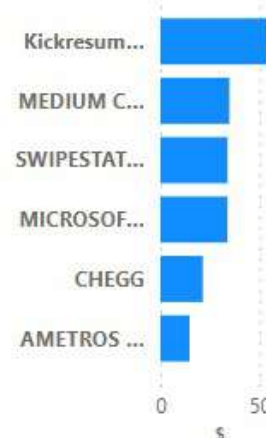
Education-Online Courses



Education-Coding practice



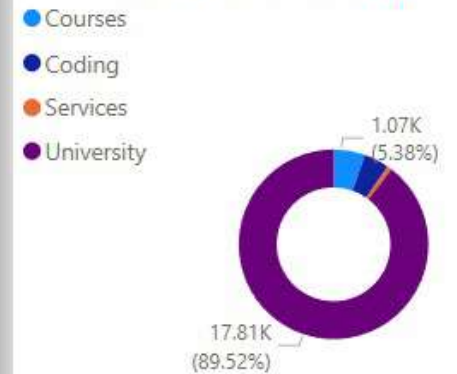
Education-Services



University Tution Fees



Total Spend Analysis



PERSONAL
CREDIT
CARD
SPEND
ANALYSIS



TotalAmount

3.12K

Transactions

108

Max transaction...

\$849.77

Min transaction...

1.41

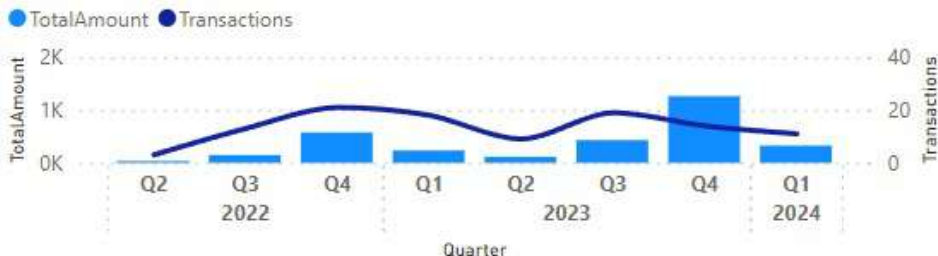
Most Expensive...

Oct-2023

Least. Expensive...

Jul-2022

TotalAmount and Transactions by Year and Quarter

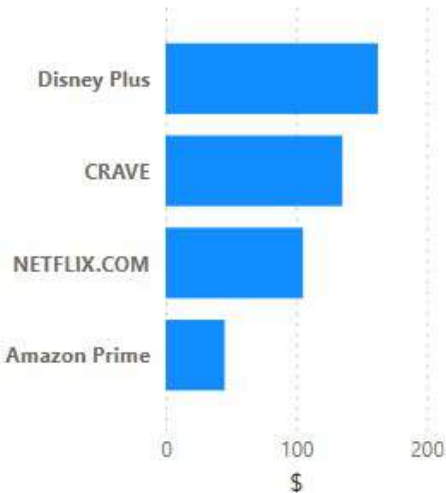


Year	Month Name	TotalAmount	Transactions	Monthly Spending Growth Rate
------	------------	-------------	--------------	------------------------------

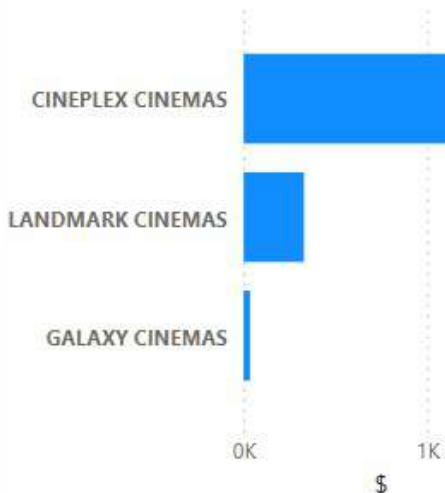
2022	Jun	28.52	3	
2022	Jul	22.58	2	-26.31%
2022	Aug	33.87	3	33.33%
2022	Sep	92.43	8	63.36%

Total	3,124.10	108
-------	----------	-----

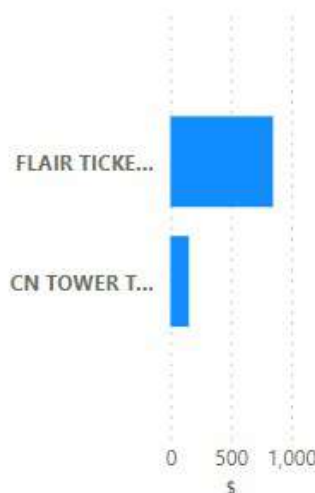
Movies-OTT platforms 🎬



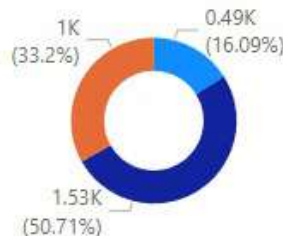
Movies-Cinemas 🎪



Leisure-Travel ✈️



● OTT
● cinema
● Leisu...



TotalAmount by Category and Year

Year (Blank) 2022 2023 2024

