

[EST-26] Products that are out of stock are not displayed in the initial search results when the product search is performed. Created: 11/Aug/24 Updated: 12/Aug/24

Status:	To Do
Project:	Ecommerce site testing
Components:	None
Affects versions:	None
Fix versions:	None

Type:	Bug	Priority:	Medium
Reporter:	Abhinab Talukdar	Assignee:	Abhinab Talukdar
Resolution:	Unresolved	Votes:	0
Labels:	None		
Remaining Estimate:	Not Specified		
Time Spent:	Not Specified		
Original estimate:	Not Specified		

Attachments:	 Product Out of Stock.png
Rank:	0 i0006n:
Sprint:	TutorialsNinjaSiteTest

Description

Products that are out of stock are not confirmed to the user during the initial product search

Steps to reproduce

- Open the browser and navigate to the URL”<https://tutorialsninja.com/demo/index.php?route=product/search&search=iph> ”
- Find the search bar located at the top of the page.
- Enter a product name like “Iphone” and press Enter.
- Find the results that are displayed.
- Select the required product and click on “Add to Cart”.
- Check the confirmation message if the product is added to Cart successfully.
- Click on the Check out button.
- Confirm if an alert message is displayed as “Product marked with *** are currently out of stock”.

[EST-25] [Attendance feature should be responsive irrespective of the number of applicants.](#) Created: 10/Aug/24 Updated: 11/Aug/24 Resolved: 11/Aug/24

Status:	Done
Project:	Ecommerce site testing
Components:	None
Affects versions:	None
Fix versions:	None

Type:	Bug	Priority:	Medium
Reporter:	Abhinab Talukdar	Assignee:	Abhinab Talukdar
Resolution:	Done	Votes:	0
Labels:	None		
Remaining Estimate:	Not Specified		
Time Spent:	Not Specified		
Original estimate:	Not Specified		

Rank:	0 i0006f:
Sprint:	EST 5-Kodnest Application

Description

The attendance feature sometimes takes longer time to respond if more number of applicants are attending the course.


[Steps to reproduce](#)

- **Open the Attendance Feature:** Access the section of the application that includes the attendance feature.
- **Add a Large Number of Applicants:** Input a significant number of applicants or data points.
- **Observe Responsiveness:** Check if the feature remains responsive or becomes slow/unresponsive with increased data.
- **Test Various Scenarios:** Test with different numbers and types of data to ensure consistent behavior.

[EST-22] The Login functionality of Kodnest Student Application should be compatible across all browsers. Created: 03/Aug/24 Updated: 03/Aug/24

Status:	To Do
Project:	Ecommerce site testing
Components:	None
Affects versions:	None
Fix versions:	None

Type:	Bug	Priority:	Medium
Reporter:	Abhinab Talukdar	Assignee:	Abhinab Talukdar
Resolution:	Unresolved	Votes:	0
Labels:	Compatibility		
Remaining Estimate:	Not Specified		
Time Spent:	Not Specified		
Original estimate:	Not Specified		

Attachments:	 Compatibility bug.png
Rank:	0 i0005r:
Sprint:	
Story point estimate:	5
Actual start:	03/Aug/24 2:00 AM

Description

We tried logging in to the Kodnest Student platform via Google chrome and MS Edge but while trying to do so it shown 404 Page not found error in MS Edge.

Steps to reproduce

- Open the MS Edge browser and type the url “<https://www.kodnest.com>”.
- The Kodnest student login feature will be displayed.
- Please enter valid username and password and click on LogIn.
- The error 404 will be displayed.
- Please check the server and proceed accordingly.

Comments

Comment by [Abhinab Talukdar](#) [03/Aug/24]

Please take it on priority and do the needful.

[EST-21] [Searching item functionality is working with partial data as well.](#)

Created: 27/Jul/24 Updated: 27/Jul/24

Status:	To Do
Project:	Ecommerce site testing
Components:	None
Affects versions:	None
Fix versions:	None

Type:	Bug	Priority:	Medium
Reporter:	Abhinab Talukdar	Assignee:	Abhinab Talukdar
Resolution:	Unresolved	Votes:	0
Labels:	None		
Remaining Estimate:	Not Specified		
Time Spent:	Not Specified		
Original estimate:	Not Specified		

Rank:	0 i0005j:
Sprint:	
Actual start:	10/Jul/24 12:30 AM

Description

On Home page, I have entered partial mobile name, as we click on search button, we are getting items in Result but as expected it should not display.

‘Steps to reproduce’

- 1.Go to home page.
- 2.In search button enter ‘ipho’.
- 3.Click on search button.

Expected: Should not get any search result.

Actual: We are getting search result.

[EST-15] When a user submits invalid data, an alert box appears. The icons to cancel the alert overlaps with the box. Created: 21/Jul/24 Updated: 12/Aug/24

Status:	To Do
Project:	Ecommerce site testing
Components:	None
Affects versions:	None
Fix versions:	None

Type:	Bug	Priority:	Medium
Reporter:	Abhinab Talukdar	Assignee:	Abhinab Talukdar
Resolution:	Unresolved	Votes:	0
Labels:	None		
Remaining Estimate:	Not Specified		
Time Spent:	Not Specified		
Original estimate:	Not Specified		

Rank:	0 i00047:
Sprint:	TutorialsNinjaSiteTest



[EST-13] [The product search criteria takes more time to load, should be checked on different browsers.](#) Created: 21/Jul/24 Updated: 11/Aug/24

Status:	In Progress
Project:	Ecommerce site testing
Components:	None
Affects versions:	None
Fix versions:	None

Type:	Bug	Priority:	Medium
Reporter:	Abhinab Talukdar	Assignee:	Abhinab Talukdar
Resolution:	Unresolved	Votes:	0
Labels:	None		
Remaining Estimate:	Not Specified		
Time Spent:	Not Specified		
Original estimate:	Not Specified		

Rank:	0 i0003r:
Sprint:	TutorialsNinjaSiteTest

Description

The product search input should only return display valid product details with the partial input.

Comments

Comment by [Abhinab Talukdar](#) [11/Aug/24]

The time taken for the search to find the product should be consistent in all the search criteria.

Steps to reproduce

- Open your web browser.
- Type the url “<https://tutorialsninja.com/demo/index.php?route=common/home> ” and press Enter.
- Locate the search bar at the top of the page.
- Input the search items into the search bar.
- Click the search button and press Enter to execute the search.
- Measure the time it takes for the search results to appear. This can be done by observing it visually or by using a timing tool.
- Confirm if there is any delay in the response.

Overall login page functionalities need to be checked. (EST-17)

 **[EST-12] While watching the video, the video scroll backward option is not functioning as expected.** Created: 21/Jul/24 Updated: 11/Aug/24

Status:	In Progress
Project:	Ecommerce site testing
Components:	None
Affects versions:	None
Fix versions:	None
Parent:	Overall login page functionalities need to be checked.

Type:	Bug	Priority:	Medium
Reporter:	Abhinab Talukdar	Assignee:	Abhinab Talukdar
Resolution:	Unresolved	Votes:	0
Labels:	None		
Remaining Estimate:	Not Specified		
Time Spent:	Not Specified		
Original estimate:	Not Specified		

Rank:	0 i0003j:
Sprint:	EST 5-Kodnest Application

Description

Video Swipe Backward options should be enabled.


Steps to reproduce

- Open the chrome browser and type the URL “<https://app.kodnest.com/student-webapp/home>” and press enter.
- On the Log-in dashboard please enter the valid Log- In credentials and press Enter.
- On the Home page find the “Start Learning” icon located at the navigation on the extreme left sidebar.
- On the new dashboard choose the Course category and select a preferred course.
- Once the Course video is displayed start playing the video.
- Locate the scroll bar and drag the slider backward.
- Observe if the video jumps to an earlier timestamp.

[EST-11] [Helpline/Support number is not displayed at the bottom of the dashboard.](#) Created: 21/Jul/24 Updated: 11/Aug/24

Status:	To Do
Project:	Ecommerce site testing
Components:	None
Affects versions:	None
Fix versions:	None

Type:	Bug	Priority:	Medium
Reporter:	Abhinab Talukdar	Assignee:	Abhinab Talukdar
Resolution:	Unresolved	Votes:	0
Labels:	None		
Remaining Estimate:	Not Specified		
Time Spent:	Not Specified		
Original estimate:	Not Specified		

Attachments:	 Helpline Number missing.png
Rank:	0 i0003b:
Sprint:	EST 5-Kodnest Application

Description

The Helpline/Technical Support number should be provided at the bottom of the page to ensure that the user can reach out any problems.

[Steps to reproduce](#)

- **Open the Application/Website:** Launch the relevant application or website.
- **Log In:** Enter credentials if required.
- **Navigate to Dashboard:** Go to the main dashboard.
- **Locate the Bottom of the Dashboard:** Scroll to the bottom section.
- **Check for the Helpline/Support Number:** Verify the absence of the number.

Comments

Comment by [Abhinab Talukdar](#) [11/Aug/24]

The Helpline/Technical Support number should be provided at the bottom of the page.

[Steps to reproduce](#)

- Open the browser and launch the application “<https://app.kodnest.com/student-webapp/home>”
- On the Log-in dashboard please enter the valid Log-In credentials and press Enter.

- Locate to the bottom of the dashboard and check for any Helpline/Technical Support number to be located.
- Confirm that the helpline number is absent
- Inspect with the developer tools if needed.

[EST-10] Resume section of the sidebar navigation is not displaying the name when being hovered. Created: 21/Jul/24 Updated: 11/Aug/24

Status:	To Do
Project:	Ecommerce site testing
Components:	None
Affects versions:	None
Fix versions:	None

Type:	Bug	Priority:	Medium
Reporter:	Abhinab Talukdar	Assignee:	Abhinab Talukdar
Resolution:	Unresolved	Votes:	0
Labels:	None		
Remaining Estimate:	Not Specified		
Time Spent:	Not Specified		
Original estimate:	Not Specified		

Attachments:	 Resume icon issue.png
Rank:	0 i0001i:
Sprint:	EST 5-Kodnest Application

Description

The Resume icon located at the extreme sidebar does not display the name of the icon on being hovered over it.


Steps to reproduce.

- Open the google chrome browser and paste the link “<https://app.kodnest.com/student-webapp/home>” to move to the application website.
- Locate the navigation bar that is located at the extreme left sidebar.
- Identify the icon representing “Resume” in the extreme sidebar.
- Hover your mouse pointer to the “Resume” icon.
- The hover should trigger a hover effect or tooltip displaying the icon Name.
- Confirm that no tooltip or name appears when hovering over the Resume icon. This indicates the issue of the icon not displaying its name.

[EST-9] Course completed and Course in Progress tracker does not display the correct course progress value. Created: 21/Jul/24 Updated: 11/Aug/24

Status:	In Progress
Project:	Ecommerce site testing
Components:	None
Affects versions:	None
Fix versions:	None

Type:	Bug	Priority:	Medium
Reporter:	Abhinab Talukdar	Assignee:	Abhinab Talukdar
Resolution:	Unresolved	Votes:	0
Labels:	None		
Remaining Estimate:	Not Specified		
Time Spent:	Not Specified		
Original estimate:	Not Specified		

Attachments:	 Course Completed and Course tracker bug.png
Rank:	0 i0001h:
Sprint:	EST 5-Kodnest Application

Description

The Course completed and course progress tracker should display the overall completed course progress as percentage.

Steps to reproduce

- Click the url “app.kodnest.com” and click Enter.
- Enter the valid user credentials and Log-In.
- Click on the “Start Learning” on the sidebar navigation.
- Validate the total course that the user has enrolled and the total courses that are in progress with the total courses that has been finished.
- Navigate to the Home Page and check the overall course-progress and course-completion tracker.
- It should display the correct progress status.
- Reproduce the steps again in other browsers and cross verify with the results.

[EST-8] :klklkl Created: 21/Jul/24 Updated: 21/Jul/24 Resolved: 21/Jul/24	
Status:	Done
Project:	Ecommerce site testing
Components:	None
Affects versions:	None
Fix versions:	None

Type:	Bug	Priority:	Medium
Reporter:	Abhinab Talukdar	Assignee:	Unassigned
Resolution:	Done	Votes:	0
Labels:	None		
Remaining Estimate:	Not Specified		
Time Spent:	Not Specified		
Original estimate:	Not Specified		

Rank:	0 i0002n:
Sprint:	



[EST-5] [The attendance functionality becomes deactivated under heavy load,it should be tested.](#) Created: 20/Jul/24 Updated: 27/Jul/24 Resolved: 27/Jul/24

Status:	Done
Project:	Ecommerce site testing
Components:	None
Affects versions:	None
Fix versions:	None

Type:	Bug	Priority:	Medium
Reporter:	Abhinab Talukdar	Assignee:	Abhinab Talukdar
Resolution:	Done	Votes:	0
Labels:	Attendance Functionality Check		
Remaining Estimate:	Not Specified		
Time Spent:	Not Specified		
Original estimate:	Not Specified		

Rank:	0 i0001f:
Sprint:	EST 2
Story point estimate:	2

Description

Testing attendance functionality with different student capacities.

Comments

Comment by [Abhinab Talukdar](#) [20/Jul/24]

How long the functionality will remain active after it is activated.

Generated at Mon Aug 12 15:13:34 UTC 2024 by Abhinab Talukdar using Jira 1001.0.0-SNAPSHOT#100262-rev:9d108040bb482ebd49b18ecce6ccca933451de68.