

Cause Code Analysis

Dashboard Filters:

START: Sat Jul 16 2016 00:00:00 GMT-0400 (Eastern Standard Time) 2016/07/16 EST

END: Thu Jul 21 2016 00:00:00 GMT-0400 (Eastern Standard Time) 2016/07/21 EST

Resolution: Daily

Service: Full Network

Interface Bundle: All

Interface: Gx

Protocol: Diameter

Procedure: Credit Control Init

Attribute: All

Node Group Type: All

Dimension Type 1: PGW Source Node

PGW Source Node Search: All

Dimension Type 2: All

CC Protocol: All

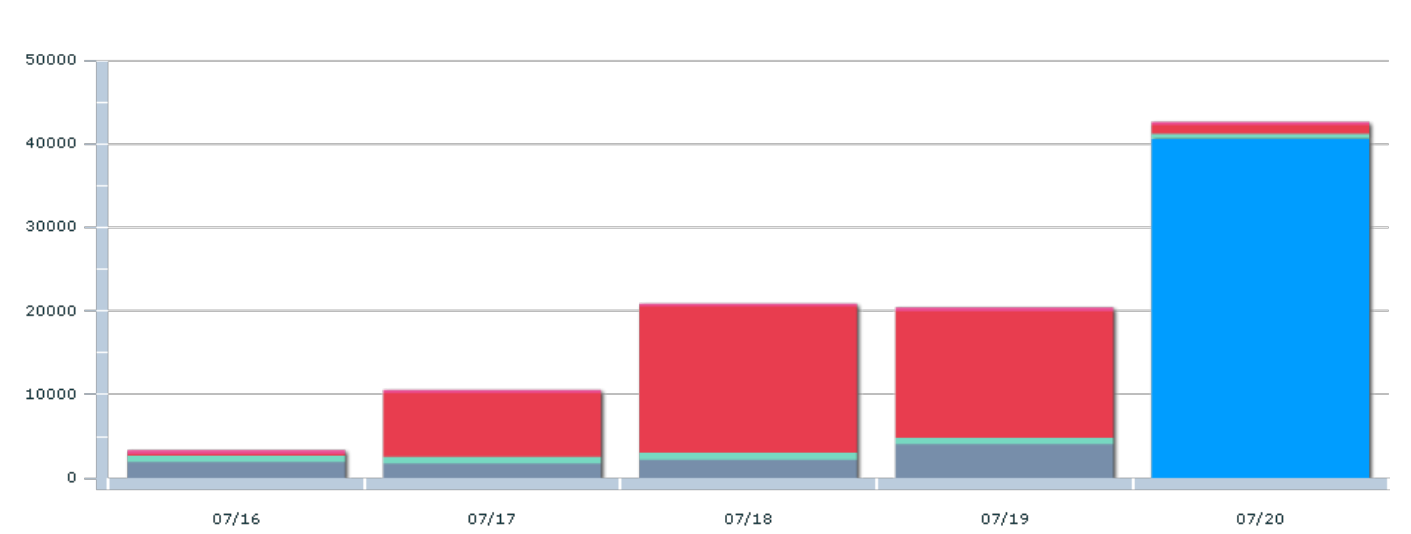
Cause Code Category: All

Cause Code: All

Cause Type: Failure Cause Codes

Min Samples: 0

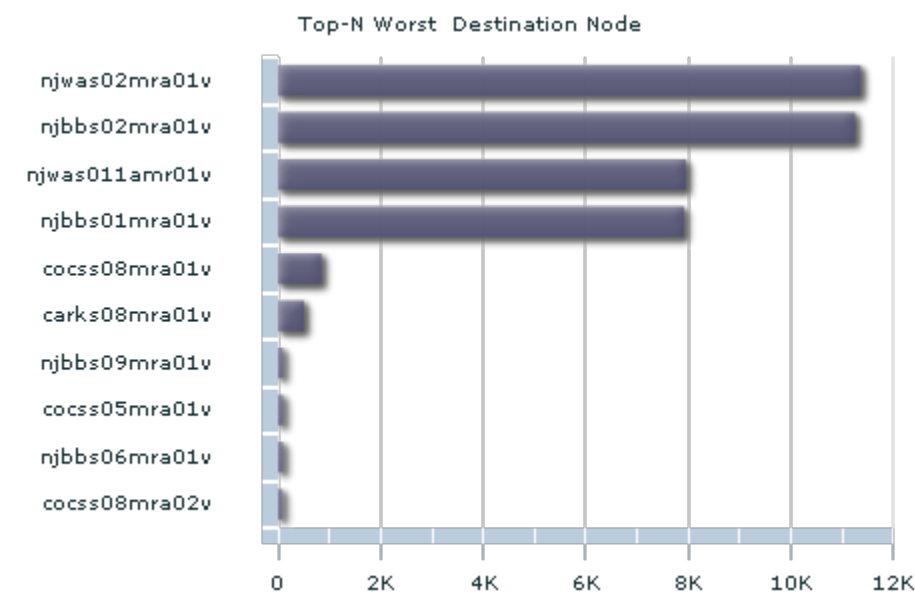
Cause Code Analysis



CCA Legend Table

Color	Cause Code Name	Code Category	Success/Failure/Timeout	Count	Percentage
	Result Code - 3002 - Diameter U	Result Code - General Failure	Failure	40572	95.24 %
	Result Code - 3005 - Diameter L	Result Code - General Failure	Failure	598	1.40 %
	Result Code - 5002 - Diameter U	Result Code - General Failure	Failure	5	0.01 %
	Result Code - 5003 - Diameter A	Result Code - General Failure	Failure	1069	2.51 %
	Result Code - 5012 - Diameter U	Result Code - General Failure	Failure	356	0.84 %

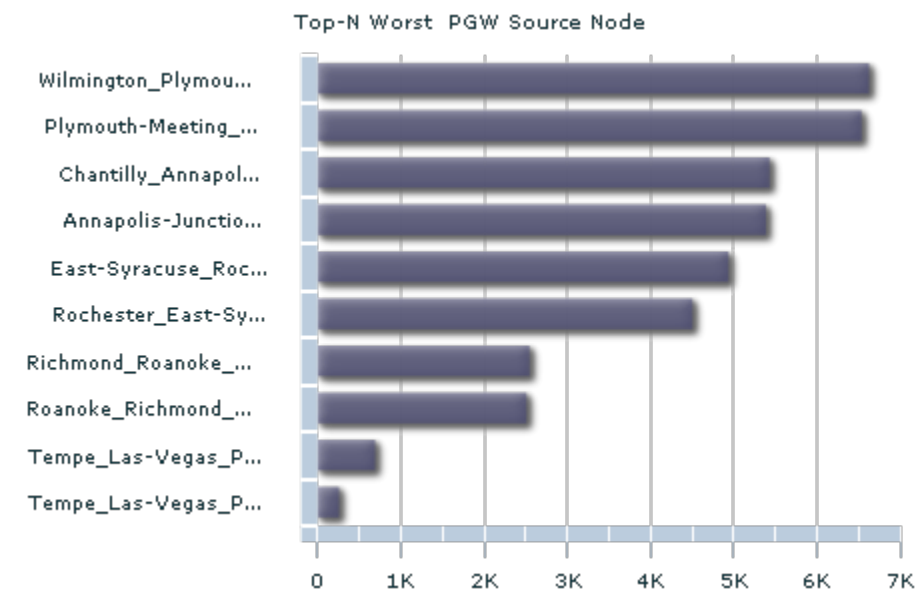
Destination Node



GGSN Destination Node

PGW Destination Node

PGW Source Node



PCRF Destination Node

Top-N Worst PCR Destination Node

