

Travin [Tourism website]



A Minor Project Report

in partial fulfillment of the degree

Bachelor of Technology
in
Computer Science & Artificial Intelligence

By

M.Abhinay

2103A51527

K.BHARATH

2103A51524

B. Aabhinnai reddy

2103A51194

Under the Guidance of

Dr.S.Naresh Kumar

Submitted to



SCHOOL OF COMPUTER SCIENCE & ARTIFICIAL INTELLIGENCE
SR UNIVERSITY, ANANTHASAGAR, WARANGAL
April, 2024.



SCHOOL OF COMPUTER SCIENCE & ARTIFICIAL INTELLIGENCE

CERTIFICATE

This is to certify that the minor project report Report entitled “**Travin (Tourism website)**” is a record of bonafide work carried out by the student M.abhinay, K.Bharath,B. Aabhinnai reddy,bearing Roll No(s) 2103A51527, 2103A51524,2103A51194 during the academic year 2022-2023 in partial fulfillment of the award of the degree of *Bachelor of Technology* in **Computer Science & Engineering** by the SR University, Hasanparthy.

Dr.s.Naresh kumar
Assoc. Prof. (CSE),
SR University,
Ananthasagar, Warangal.

Dr. M.Sheshikala
Assoc. Prof. & HOD (CSE),
SR University,
Ananthasagar, Warangal.

External Examiner

ACKNOWLEDGMENT

We owe an enormous debt of gratitude to our project guide Dr. Guide Name, Assistant Professor as well as Head of the CSE Department Dr. M.Sheshikala, Associate Professor for guiding us from the beginning through the end of the Minor Project with their intellectual advices and insightful suggestions. We truly value their consistent feedback on our progress, which was always constructive and encouraging and ultimately drove us to the right direction.

We express our thanks to the project co-ordinators Dr. P Praveen, Assoc. Prof for their encouragement and support.

We wish to take this opportunity to express our sincere gratitude and deep sense of respect to our beloved Dean, Dr.Indrajeet Gupta,Professor for his continuous support and guidance to complete this project in the institute.

Finally, we express our thanks to all the teaching and non-teaching staff of the department for their suggestions and timely support.

M.ABHINAY

K.BHARATH

B. Aabhinnai reddy

ABSTRACT

India, a land of vibrant colors, diverse cultures, and rich history, offers a mesmerizing travel experience that enchants the soul and captures the imagination. From the majestic Himalayas standing tall in the north to the serene backwaters of Kerala meandering in the south, India's landscapes paint a picture of unparalleled beauty and diversity.

As you traverse this enchanting land, you'll encounter a tapestry of experiences that resonate with the spirit of adventure and discovery. Ancient temples steeped in mythology and history beckon you to unravel their secrets, while bustling bazaars pulsate with life, offering a sensory overload of sights, sounds, and smells. The aroma of spices wafting through narrow lanes, the kaleidoscope of colors adorning traditional attire, and the rhythmic beats of folk music create an immersive experience like no other.

India's iconic landmarks stand as testaments to its glorious past and architectural brilliance. The resplendent Taj Mahal, a symbol of eternal love, leaves visitors awe-struck with its mesmerizing beauty, while the intricate carvings of Khajuraho temples evoke a sense of wonder and admiration. The imposing forts of Rajasthan narrate tales of valor and conquest, transporting you to a bygone era of chivalry and grandeur.

But India's allure extends beyond its tangible treasures. It lies in the warmth of its people, who welcome you with open arms and infectious smiles, eager to share their stories and traditions. Whether savoring the spicy delights of street food or partaking in elaborate feasts during festivals, every culinary experience in India is a journey of flavors and aromas, reflecting the country's culinary diversity and heritage.

Speaking of festivals, India's calendar is dotted with vibrant celebrations that showcase its cultural richness and fervor. From the colorful extravaganza of Holi to the spiritual fervor of Diwali, each festival is a celebration of life, love, and togetherness, leaving an indelible mark on your heart.

As you immerse yourself in the myriad experiences that India offers, you'll find yourself enchanted by its charm and captivated by its beauty. Every moment spent in this captivating destination is a journey of self-discovery, filled with unforgettable memories and soul-stirring encounters. So come, join us as we embark on this extraordinary odyssey through the heart of India's enchantment, where every step is a revelation and every corner, a treasure trove waiting to be explored.

Table of Contents

TITLE	Page no
1. Title page	1
2. Certificate	2
3. Acknowledgement	3
4. Abstract	4
5. Table of Contents	5
The content should be:	
1. INTRODUCTION	6
1.1. EXISTING SYSTEM	
1.2. PROPOSED SYSTEM	
2. LITERATURE SURVEY	7-8
3. DESIGN	9-10
3.1. REQUIREMENT SPECIFICATION(S/W & H/W)	
3.2. UML DIAGRAMS OR DFDs	
4. IMPLEMENTATION	11-26
4.1. MODULES	
4.2. OUTPUT SCREENS	
5. CONCLUSION	27
6. FUTURE SCOPE	28
BIBLIOGRAPHY	29

INTRODUCTION

1.1.EXISTING SYSTEM

Problem identification:

User Experience (UX):

Slow loading times

Difficult navigation or confusing layout

Lack of mobile responsiveness

Content:

Outdated or inaccurate information

Insufficient details on destinations, accommodations, or activities

Limited variety of destinations or experiences covered

Search Functionality:

Ineffective search results or filters

The search bar is not prominently displayed or easily accessible

Booking System:

Complicated booking process

Hidden fees or unclear pricing

Limited payment options

Visuals:

Low-quality images or lack of visuals

Inconsistent branding or design elements

Trust and Security:

Lack of SSL certificate (https)

Absence of customer reviews or testimonials

Inadequate privacy policy or terms of service

Engagement and Interactivity:

No social media integration or sharing options.

1.2.PROPOSED SYSTEM

Proposed Methodology:

Market Research:

Identify the target audience and their travel preferences.

Analyze competitors' websites to understand market gaps.

Website Planning:

Define website goals and objectives.

Decide on website structure, features, and functionalities.

Content Creation:

Develop high-quality content on Indian destinations, culture, and attractions.

Create engaging visuals like photos and videos.

Website Design:

Design a user-friendly interface with easy navigation.

Ensure mobile responsiveness for accessibility on various devices.

Development:

Choose a reliable platform like WordPress, Joomla, or custom development.

Implement features like a booking system, interactive maps, and user reviews.

Literature survey:

A literature survey on a travel website focused on India would cover various topics related to travel and tourism in the country. Here's a brief overview of what such a survey might include:

Historical Sites: Information about India's rich history and heritage sites like the Taj Mahal, Red Fort, and Hampi.

Cultural Diversity: Insights into India's diverse culture, languages, festivals, and traditions across different states.

Adventure Tourism: Details on adventure activities like trekking in the Himalayas, scuba diving in the Andaman Islands, and white-water rafting in Rishikesh.

Wildlife and Nature: Information about national parks, wildlife sanctuaries, and bird-watching destinations such as Jim Corbett National Park, Ranthambore, and the Western Ghats.

Cuisine: Exploring India's culinary delights, from street food to regional cuisines like Punjabi, South Indian, and Bengali.

Travel Tips: Practical advice on visas, local transportation, currency, safety, and etiquette for travelers visiting India.

Budget Travel: Tips and recommendations for budget-friendly accommodations, dining options, and activities.

Luxury Travel: Information on luxury resorts, spa retreats, and high-end experiences available in India.

Existing system :

User Interface (UI):

Homepage: Features highlights of popular destinations, travel deals, and user-friendly navigation to various sections.

Search and Filters: Allows users to search for flights, hotels, tours, and activities based on their preferences and filters.

Booking System:

Flight Booking: Enables users to search for and book domestic and international flights.

Hotel Booking: Provides options to book hotels, resorts, and homestays across different price ranges and locations.

Tour Packages: Offers curated tour packages for different regions, themes, and durations.

Activity Booking: Allows users to book activities like trekking, sightseeing tours, cultural experiences, and more.

Informational Content:

Destination Guides: Detailed guides on popular destinations, including attractions, accommodations, restaurants, and travel tips.

Travel Articles/Blogs: Regularly updated articles on travel trends, tips, and insights related to India.

Reviews and Ratings: User-generated reviews and ratings for hotels, tours, and activities to help other travelers make informed decisions.

User Accounts and Profiles:

Registration and Login: Allows users to create accounts, save preferences, and manage bookings.

Wishlist and Itinerary Planning: Enables users to save their favorite destinations, hotels, and activities to plan their trips.

Payment Gateway:

Secure Payment Options: Offers various payment methods for booking confirmation, including credit/debit cards, net banking, and mobile wallets.

Booking Confirmation: Instant confirmation of bookings via email/SMS with booking details and e-tickets/vouchers.

Customer Support:

FAQs and Help Section: Provides answers to frequently asked questions and support articles.

Customer Service: Offers customer support via phone, email, and live chat for booking assistance and queries.

Mobile Responsiveness:

Mobile-Friendly Design: Ensures the website is accessible and user-friendly on mobile devices through responsive design or a dedicated mobile app.

Social Media Integration:

Social Sharing: Allows users to share their travel plans, experiences, and reviews on social media platforms.

Research & Content Creation: Travel websites gather information about destinations, attractions, hotels, and activities. They create engaging content like articles, guides, and reviews to provide valuable insights to travelers.

User Interface & Design: A user-friendly interface with intuitive navigation is crucial. Websites often invest in responsive design to ensure a seamless experience across devices.

Booking & Reservation Systems: Integration with booking engines allows users to search, compare, and book flights, hotels, and activities directly through the website.

User Reviews & Ratings: User-generated content such as reviews and ratings play a significant role in helping travelers make informed decisions.

SEO & Digital Marketing: To attract organic traffic, websites optimize their content for search engines and use digital marketing strategies like PPC, social media marketing, and email campaigns.

Mobile App Development: Many travel websites also offer mobile apps for on-the-go bookings and information access.

Customer Support: Providing reliable customer support through chatbots, helplines, or email ensures user satisfaction and trust.

Partnerships & Collaborations: Collaborating with airlines, hotels, and tour operators helps in offering exclusive deals and packages to users.

These methodologies aim to offer a comprehensive and personalized travel planning experience to users while driving traffic and conversions for the website.



3.DESIGN

3.1.REQUIREMENT SPECIFICATION(S/W & H/W)

Software Requirements for Website Development:

Text Editor/IDE (Integrated Development Environment):

Examples: Visual Studio Code, Sublime Text, Atom, JetBrains WebStorm.

Used for writing and editing HTML, CSS, JavaScript, and other code files.

Web Browser:

Examples: Google Chrome, Mozilla Firefox, Safari, Microsoft Edge.

Required for testing and previewing the website during development.

Version Control System:

Example: Git.

Used for tracking changes to code and collaborating with team members.

Graphics Software:

Examples: Adobe Photoshop, Sketch, GIMP.

Used for creating and editing graphics, logos, and images for the website.

Web Development Frameworks/Libraries (Optional):

Examples: React.js, Angular, Vue.js.

Used for building interactive and dynamic web applications.

Content Management System (CMS) (Optional):

Examples: WordPress, Drupal, Joomla.

Used for creating and managing content for websites, especially for non-technical users.

General Hardware Requirements for Website Development:

Computer/Laptop:

Suitable hardware configuration for running development tools and software smoothly.

Adequate RAM, CPU, and storage space for handling project files and running multiple applications simultaneously.

Display Monitor:

High-resolution monitor for better visualization of website layouts and designs.

Internet Connection:

Stable internet connection for accessing online resources, testing websites across devices, and collaborating with team members if applicable.

Peripheral Devices (Optional):

Keyboard, mouse, and other input devices for interacting with the computer during development.

A graphics tablet (for graphic designers) for precise editing and drawing tasks.

Backup Storage:

External hard drive or cloud storage solution for backing up project files and important data to prevent data

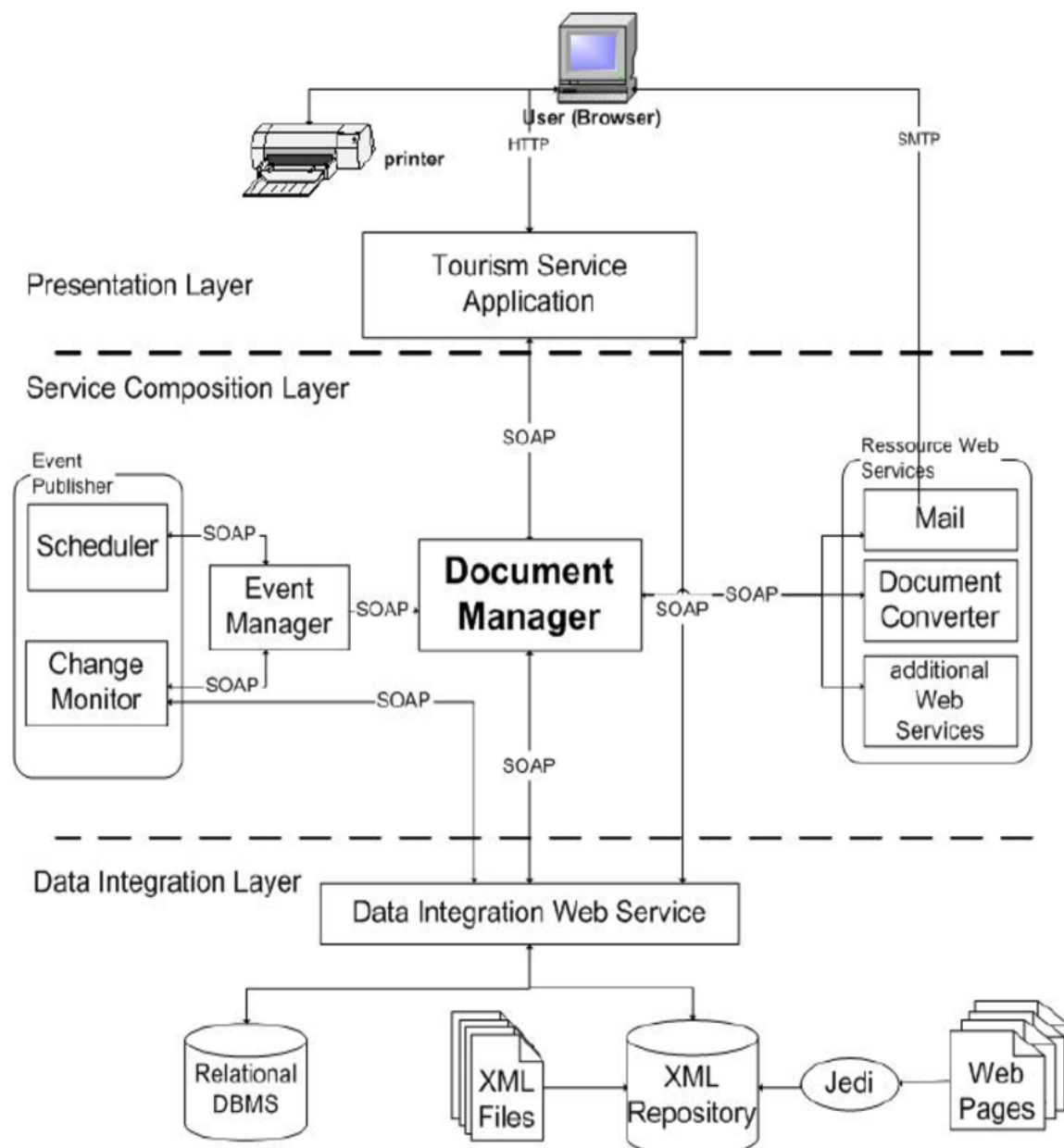
loss.

Testing Devices (Optional):

Smartphones, tablets, and different browsers for testing website compatibility and responsiveness across various devices and screen sizes.

Guidelines

3.2.UML DIAGRAMS OR DFDs



IMPLEMENTATION

4.1.MODULES

BOOKING.HTML

```
<!DOCTYPE html>
<html lang="en">

<head>
  <meta charset="UTF-8">
  <meta name="viewport" content="width=device-width, initial-scale=1.0">
  <title>Booking - Travin</title>
  <link
href="https://cdn.jsdelivrivr.net/npm/tailwindcss@2.2.19/dist/tailwind.min.css"
rel="stylesheet">
  <style>
    .bg-hero {
      background-image: url('https://via.placeholder.com/1920x1080');
      background-size: cover;
      background-position: center;
    }
  </style>
</head>

<body class="font-sans leading-normal tracking-normal">

  <!-- Navigation -->
  <nav class="bg-white p-6 shadow-md">
    <div class="container mx-auto flex justify-between items-center">
      <a class="text-xl font-bold text-gray-800" href="#">Travin</a>
      <ul class="flex space-x-4">
        <li><a href="#" class="text-gray-600 hover:text-gray-800">Home</a></li>
        <li><a href="#" class="text-gray-600 hover:text-gray-800">Destinations</a></li>
        <li><a href="#" class="text-gray-600 hover:text-gray-800">Packages</a></li>
        <li><a href="#" class="text-gray-600 hover:text-gray-800">Contact</a></li>
      </ul>
    </div>
  </nav>

  <!-- Booking Section -->
  <section class="h-screen bg-hero flex items-center">
    <div class="container mx-auto bg-white rounded-lg shadow-md p-8 max-w-lg mx-
auto">
```

```

        <h2 class="text-3xl font-semibold text-gray-800 mb-6">Book Golden
Triangle Tour</h2>
        <div class="mb-4">
            <label for="quantity" class="text-gray-600 block">Number of
Passengers:</label>
            <input type="number" id="quantity" name="quantity" min="1"
class="border border-gray-300 rounded-md px-3 py-2 w-full focus:outline-none
focus:border-indigo-500">
        </div>
        <div class="mb-4">
            <label for="paymentMethod" class="text-gray-600 block">Payment
Method:</label>
            <select id="paymentMethod" name="paymentMethod" class="border border-
gray-300 rounded-md px-3 py-2 w-full focus:outline-none focus:border-indigo-500">
                <option value="credit_card">Credit Card</option>
                <option value="debit_card">Debit Card</option>
                <option value="paypal">PayPal</option>
                <option value="upi">UPI</option>
            </select>
        </div>
        <div class="flex justify-center mb-6">
            
            
            
            
        </div>
        <button id="proceedToPay" class="bg-yellow-500 hover:bg-yellow-600 text-
white font-semibold py-2 px-4 rounded w-full">Proceed</button>
    </div>
</section>

<!-- Footer -->
<footer class="bg-gray-800 text-white py-8">
    <div class="container mx-auto text-center">
        <p>&copy; 2024 Travin - All rights reserved</p>
    </div>
</footer>

</body>

</html>

```

CHECKOUT.HTML

```
<!DOCTYPE html>
<html lang="en">

<head>
  <meta charset="UTF-8">
  <meta name="viewport" content="width=device-width, initial-scale=1.0">
  <title>Payment - Travin</title>
  <link
href="https://cdn.jsdelivr.net/npm/tailwindcss@2.2.19/dist/tailwind.min.css"
rel="stylesheet">
  <style>
    .bg-hero {
      background-image: url('https://via.placeholder.com/1920x1080');
      background-size: cover;
      background-position: center;
    }
  </style>
</head>

<body class="font-sans leading-normal tracking-normal">

  <!-- Navigation -->
  <nav class="bg-white p-6 shadow-md">
    <div class="container mx-auto flex justify-between items-center">
      <a class="text-xl font-bold text-gray-800" href="#">Travin</a>
      <ul class="flex space-x-4">
        <li><a href="#" class="text-gray-600 hover:text-gray-800">Home</a></li>
        <li><a href="#" class="text-gray-600 hover:text-gray-800">Destinations</a></li>
        <li><a href="#" class="text-gray-600 hover:text-gray-800">Packages</a></li>
        <li><a href="#" class="text-gray-600 hover:text-gray-800">Contact</a></li>
      </ul>
    </div>
  </nav>

  <!-- Payment Section -->
  <section class="h-screen bg-hero flex items-center">
    <div class="container mx-auto bg-white rounded-lg shadow-md p-8 max-w-lg mx-auto">
      <h2 class="text-3xl font-semibold text-gray-800 mb-6">Payment
Details</h2>
      <div class="mb-4">
        <p class="text-gray-600 mb-2">Trip Information:</p>
        <p class="font-semibold mb-2">Golden Triangle Tour</p>
      </div>
    </div>
  </section>
</body>
</html>
```

```

        <p class="text-gray-600 mb-2">Number of Passengers: <span
id="passengerCount">2</span></p>
        <p class="text-gray-600 mb-2">Base Price per Passenger: $1000</p>
        <p class="text-gray-600 mb-2">Taxes: $50</p>
    </div>
    <hr class="my-4">
    <div class="mb-4">
        <p class="text-gray-600 mb-2">Total Price: <span
id="totalPrice">$2050</span></p>
    </div>
    <button id="payButton" class="bg-yellow-500 hover:bg-yellow-600 text-
white font-semibold py-2 px-4 rounded w-full">Pay Now</button>
    </div>
</section>

<!-- Footer -->
<footer class="bg-gray-800 text-white py-8">
    <div class="container mx-auto text-center">
        <p>&copy; 2024 Travin - All rights reserved</p>
    </div>
</footer>

</body>

</html>

```

DESTINATIONS.HTML

```
<!DOCTYPE html>
<html lang="en">

<head>
  <meta charset="UTF-8">
  <meta name="viewport" content="width=device-width, initial-scale=1.0">
  <title>Destinations - Travin</title>
  <link
href="https://cdn.jsdelivr.net/npm/tailwindcss@2.2.19/dist/tailwind.min.css"
rel="stylesheet">
</head>

<body class="bg-gray-100 font-sans leading-normal tracking-normal">

  <!-- Navigation -->
  <nav class="bg-white p-6 shadow-md">
    <div class="container mx-auto flex justify-between items-center">
      <a class="text-xl font-bold text-gray-800" href="#">Travin</a>
      <ul class="flex space-x-4">
        <li><a href="#" class="text-gray-600 hover:text-gray-800">Home</a></li>
        <li><a href="#" class="text-gray-600 hover:text-gray-800">Destinations</a></li>
        <li><a href="#" class="text-gray-600 hover:text-gray-800">Packages</a></li>
        <li><a href="#" class="text-gray-600 hover:text-gray-800">Contact</a></li>
      </ul>
    </div>
  </nav>

  <!-- Destination Categories -->
  <section class="py-8">
    <div class="container mx-auto">
      <h2 class="text-3xl font-semibold text-gray-800 mb-4">Explore
Destinations by Category</h2>
      <div class="flex space-x-4">
        <a href="#" class="bg-yellow-500 hover:bg-yellow-600 text-white font-
semibold py-2 px-4 rounded-full inline-block">All</a>
        <a href="#" class="bg-yellow-500 hover:bg-yellow-600 text-white font-
semibold py-2 px-4 rounded-full inline-block">Beaches</a>
        <a href="#" class="bg-yellow-500 hover:bg-yellow-600 text-white font-
semibold py-2 px-4 rounded-full inline-block">Hill Stations</a>
        <a href="#" class="bg-yellow-500 hover:bg-yellow-600 text-white font-
semibold py-2 px-4 rounded-full inline-block">Pilgrimages</a>
        <!-- Add more categories as needed -->
      </div>
    </div>
  </section>
</body>
</html>
```

```

    </div>
</section>

<!-- Destination Cards -->
<section class="py-16">
    <div class="container mx-auto">
        <h2 class="text-3xl font-semibold text-gray-800 mb-8">Popular
Destinations</h2>
        <div class="grid grid-cols-1 md:grid-cols-3 gap-8">
            <!-- Destination Card 1 -->
            <div class="bg-white rounded-lg shadow-md">
                
                <div class="p-6">
                    <h3 class="text-xl font-semibold text-gray-800 mb-2">Goa</h3>
                    <p class="text-gray-600">Relax on the sandy beaches and
experience vibrant nightlife.</p>
                    <a href="#" class="mt-4 block text-yellow-500 hover:text-
yellow-600 font-semibold">View Packages</a>
                </div>
            </div>
            <!-- Destination Card 2 -->
            <div class="bg-white rounded-lg shadow-md">
                
                <div class="p-6">
                    <h3 class="text-xl font-semibold text-gray-800 mb-
2">Manali</h3>
                    <p class="text-gray-600">Explore the picturesque landscapes
and adventure activities.</p>
                    <a href="#" class="mt-4 block text-yellow-500 hover:text-
yellow-600 font-semibold">View Packages</a>
                </div>
            </div>
            <!-- Destination Card 3 -->
            <div class="bg-white rounded-lg shadow-md">
                
                <div class="p-6">
                    <h3 class="text-xl font-semibold text-gray-800 mb-
2">Varanasi</h3>
                    <p class="text-gray-600">Experience spirituality and cultural
richness along the banks of the Ganges.</p>
                    <a href="#" class="mt-4 block text-yellow-500 hover:text-
yellow-600 font-semibold">View Packages</a>
                </div>
            </div>
        </div>
    </div>
</section>

```



```
</section>

<!-- Footer -->
<footer class="bg-gray-800 text-white py-8">
  <div class="container mx-auto text-center">
    <p>&copy; 2024 Travin - All rights reserved</p>
  </div>
</footer>

</body>

</html>
```

HOMEPAGE.HTML

```
{% load static %}
<!DOCTYPE html>
<html lang="en">

<head>

    <title>Travin - Explore India</title>
    <link
href="https://cdn.jsdelivr.net/npm/tailwindcss@2.2.19/dist/tailwind.min.css"
rel="stylesheet">
</head>

<body class="bg-gray-100 font-sans leading-normal tracking-normal">

    <!-- Navigation -->
    <nav class="bg-white p-6 shadow-md">
        <div class="container mx-auto flex justify-between items-center">
            <a class="text-xl font-bold text-gray-800" href="#">Travin</a>
            <ul class="flex space-x-4">
                <li><a href="#" class="text-gray-600 hover:text-gray-800">Home</a></li>
                <li><a href="#" class="text-gray-600 hover:text-gray-800">Destinations</a></li>
                <li><a href="#" class="text-gray-600 hover:text-gray-800">Packages</a></li>
                <li><a href="#" class="text-gray-600 hover:text-gray-800">Contact</a></li>
            </ul>
        </div>
    </nav>
    <section class="bg-gray-900 text-white py-20">
        <div class="container mx-auto text-center">
            <h1 class="text-4xl md:text-6xl font-bold mb-4">Discover the Wonders of India</h1>
            <p class="text-lg md:text-xl mb-8">Explore vibrant cultures, majestic landscapes, and rich heritage.</p>
            <a href="#" class="bg-yellow-500 hover:bg-yellow-600 text-white font-bold py-4 px-8 rounded-full inline-block">Explore Destinations</a>
        </div>
    </section>

    <!-- Featured Destinations Section -->
    <section class="py-16">
        <div class="container mx-auto">
            <h2 class="text-3xl font-semibold text-gray-800 mb-8 text-center">Featured Destinations</h2>
            <div class="grid grid-cols-1 md:grid-cols-3 gap-8">
                <!-- Destination Card 1 -->
                <div class="bg-white rounded-lg shadow-md">
```

```

        
        <div class="p-6">
            <h3 class="text-xl font-semibold text-gray-800 mb-
2">Jaipur</h3>
            <p class="text-gray-600">Explore the Pink City and its
majestic forts and palaces.</p>
            <a href="#" class="mt-4 block text-yellow-500 hover:text-
yellow-600 font-semibold">View Packages</a>
        </div>
    </div>
    <!-- Destination Card 2 -->
    <div class="bg-white rounded-lg shadow-md">
        
        <div class="p-6">
            <h3 class="text-xl font-semibold text-gray-800 mb-2">Goa</h3>
            <p class="text-gray-600">Relax on the sandy beaches and
experience vibrant nightlife.</p>
            <a href="#" class="mt-4 block text-yellow-500 hover:text-
yellow-600 font-semibold">View Packages</a>
        </div>
    </div>
    <!-- Destination Card 3 -->
    <div class="bg-white rounded-lg shadow-md">
        
        <div class="p-6">
            <h3 class="text-xl font-semibold text-gray-800 mb-
2">Kerala</h3>
            <p class="text-gray-600">Experience the backwaters and lush
greenery of God's Own Country.</p>
            <a href="#" class="mt-4 block text-yellow-500 hover:text-
yellow-600 font-semibold">View Packages</a>
        </div>
    </div>
</div>
</section>
<!-- Footer -->
<footer class="bg-gray-800 text-white py-8">
    <div class="container mx-auto text-center">
        <p>&copy; 2024 Travin - All rights reserved</p>
    </div>
</footer>

</body>
</html>

```

LOGIN.HTML

```
<!DOCTYPE html>
<html lang="en">

<head>
  <meta charset="UTF-8">
  <meta name="viewport" content="width=device-width, initial-scale=1.0">
  <title>Login - Travin</title>
  <link
href="https://cdn.jsdelivrivr.net/npm/tailwindcss@2.2.19/dist/tailwind.min.css"
rel="stylesheet">
  <style>
    .bg-hero {
      background-image: url('https://via.placeholder.com/1920x1080');
      background-size: cover;
      background-position: center;
    }
  </style>
</head>

<body class="font-sans leading-normal tracking-normal">

  <!-- Navigation -->
  <nav class="bg-white p-6 shadow-md">
    <div class="container mx-auto flex justify-between items-center">
      <a class="text-xl font-bold text-gray-800" href="#">Travin</a>
      <ul class="flex space-x-4">
        <li><a href="#" class="text-gray-600 hover:text-gray-800">Home</a></li>
        <li><a href="#" class="text-gray-600 hover:text-gray-800">Destinations</a></li>
        <li><a href="#" class="text-gray-600 hover:text-gray-800">Packages</a></li>
        <li><a href="#" class="text-gray-600 hover:text-gray-800">Contact</a></li>
      </ul>
    </div>
  </nav>

  <!-- Login Section -->
  <section class="h-screen bg-hero flex items-center">
    <div class="container mx-auto bg-white rounded-lg shadow-md p-8 max-w-lg mx-auto">
      <h2 class="text-3xl font-semibold text-gray-800 mb-6">Login to Travin</h2>
      <form>
        <div class="mb-4">
          <label for="email" class="text-gray-600 block">Email:</label>
```

```

        <input type="email" id="email" name="email" class="border border-
gray-300 rounded-md px-3 py-2 w-full focus:outline-none focus:border-indigo-500">
    </div>
    <div class="mb-4">
        <label for="password" class="text-gray-600
block">Password:</label>
        <input type="password" id="password" name="password"
class="border border-gray-300 rounded-md px-3 py-2 w-full focus:outline-none
focus:border-indigo-500">
    </div>
    <button type="submit" class="bg-blue-500 hover:bg-blue-600 text-white
font-semibold py-2 px-4 rounded w-full">Login</button>
</form>
    <p class="text-gray-600 mt-4">Don't have an account? <a href="#"
class="text-blue-500">Sign up</a></p>
</div>
</section>

<!-- Footer -->
<footer class="bg-gray-800 text-white py-8">
    <div class="container mx-auto text-center">
        <p>&copy; 2024 Travin - All rights reserved</p>
    </div>
</footer>

</body>

</html>

```

PACAKAGE DETAILS.HTML

```
<!DOCTYPE html>
<html lang="en">

<head>
  <meta charset="UTF-8">
  <meta name="viewport" content="width=device-width, initial-scale=1.0">
  <title>Package Details - Travin</title>
  <link
href="https://cdn.jsdelivr.net/npm/tailwindcss@2.2.19/dist/tailwind.min.css"
rel="stylesheet">
</head>

<body class="bg-gray-100 font-sans leading-normal tracking-normal">

  <!-- Navigation -->
  <nav class="bg-white p-6 shadow-md">
    <div class="container mx-auto flex justify-between items-center">
      <a class="text-xl font-bold text-gray-800" href="#">Travin</a>
      <ul class="flex space-x-4">
        <li><a href="#" class="text-gray-600 hover:text-gray-
800">Home</a></li>
        <li><a href="#" class="text-gray-600 hover:text-gray-
800">Destinations</a></li>
        <li><a href="#" class="text-gray-600 hover:text-gray-
800">Packages</a></li>
        <li><a href="#" class="text-gray-600 hover:text-gray-
800">Contact</a></li>
      </ul>
    </div>
  </nav>

  <!-- Package Details -->
  <section class="py-8">
    <div class="container mx-auto">
      <div class="max-w-4xl mx-auto bg-white rounded-lg shadow-md">
        <div class="p-6">
          <h2 class="text-3xl font-semibold text-gray-800 mb-4">Golden
Triangle Tour</h2>
          <p class="text-gray-600 mb-4">Explore Delhi, Agra, and Jaipur in
this classic tour.</p>
          <div class="mb-4">
            <p class="text-gray-600"><span class="font-
semibold">Price:</span> $1000</p>
            <p class="text-gray-600"><span class="font-
semibold">Duration:</span> 7 days</p>
            <p class="text-gray-600"><span class="font-semibold">Mode of
Travel:</span> Flight</p>
```

```

        </div>
        <p class="text-gray-600 mb-4">Lorem ipsum dolor sit amet,
consectetur adipiscing elit. Vivamus
        nec feugiat
        felis, nec blandit risus. Curabitur ultricies feugiat purus,
vitae vestibulum dolor
        dignissim ac.
        Fusce consequat neque vitae mauris eleifend dignissim.</p>
        <div class="grid grid-cols-1 md:grid-cols-3 gap-4">
            <div class="rounded-lg overflow-hidden">
                
            </div>
            <div class="rounded-lg overflow-hidden">
                
            </div>
            <div class="rounded-lg overflow-hidden">
                
            </div>
        </div>
        <button class="bg-yellow-500 hover:bg-yellow-600 text-white font-
semibold py-2 px-4 rounded mt-6">Book
        Package</button>
    </div>
</div>
</div>
</section>

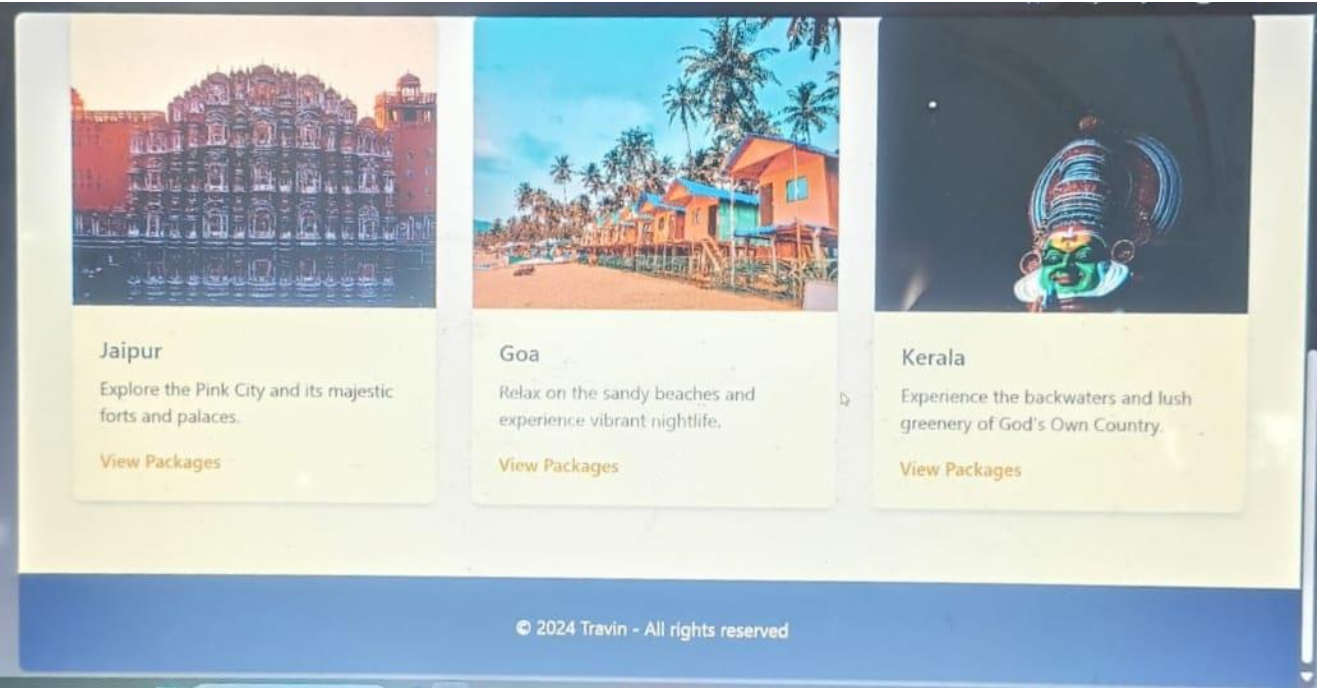
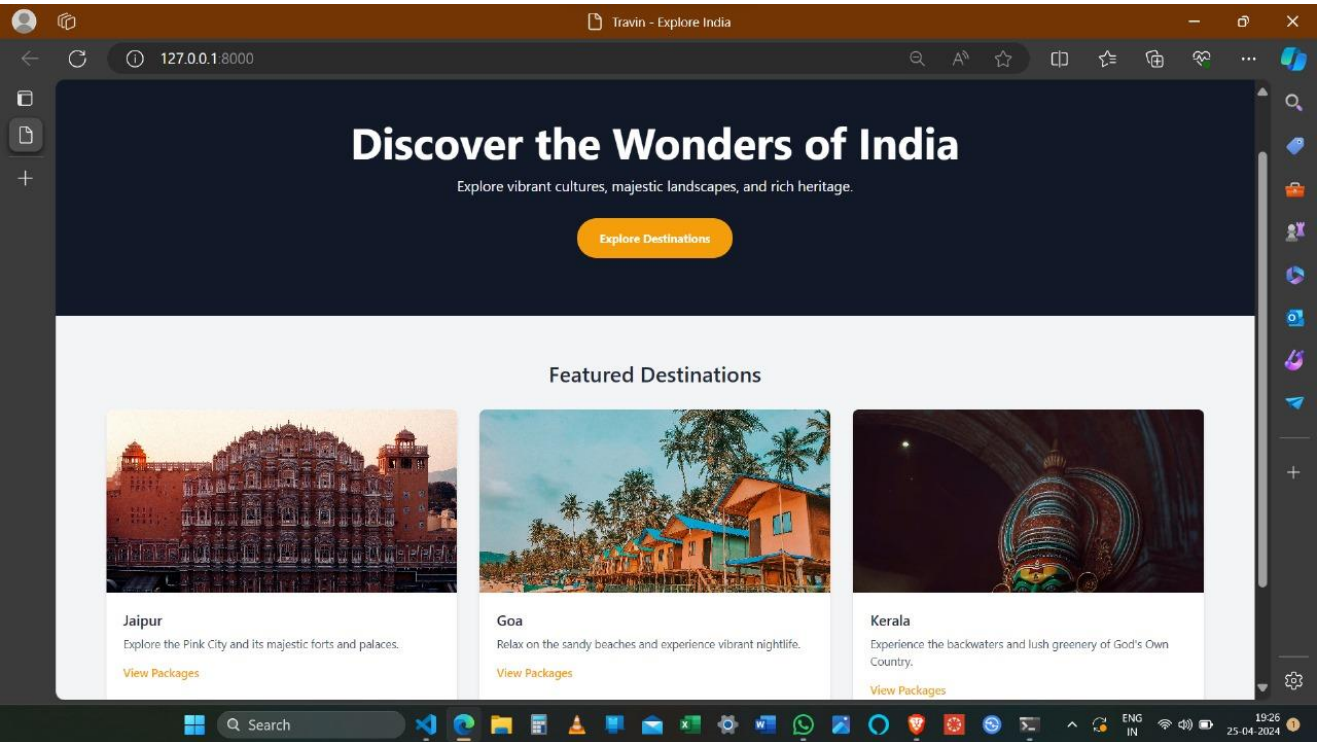
<!-- Footer -->
<footer class="bg-gray-800 text-white py-8">
    <div class="container mx-auto text-center">
        <p>&copy; 2024 Travin - All rights reserved</p>
    </div>
</footer>

</body>

</html>

```

4.1.2OUTPUT SCREENS



Book Golden Triangle Tour

Number of Passengers:

Payment Method:

Credit Card 



Proceed

Payment Details

Trip Information:

Golden Triangle Tour

Number of Passengers: 2

Base Price per Passenger: \$1000

Taxes: \$50

Total Price: \$2050

Pay Now

Popular Destinations



Goa

Relax on the sandy beaches and experience vibrant nightlife.


[View Packages](#)



Manali

Explore the picturesque landscapes and adventure activities.

[View Packages](#)



Varanasi

Experience spirituality and cultural richness along the banks of the Ganges.

[View Packages](#)

CONCLUSION

Traveling to India offers a transformative experience that goes beyond mere sightseeing. It's a journey that allows you to connect with centuries-old traditions, immerse yourself in diverse cultures, and witness the breathtaking beauty of its landscapes. From the bustling streets of Delhi to the tranquil beaches of Goa, India captivates travelers with its contrasts and complexities. Our exploration of India's landmarks, cultural experiences, and hidden gems has showcased the country's unique charm and allure. As travelers venture into this enchanting land, they not only discover the beauty of India but also gain a deeper understanding of its people, history, and way of life. Whether you're a first-time visitor or a returning traveler, India promises to leave you with unforgettable memories and a desire to explore more of its wonders in the future. Embrace the magic of India and let it inspire your next adventure!

FUTURE SCOPE

The future scope of a tourism website project is expansive, with numerous avenues for growth and innovation. Integration of cutting-edge technologies like virtual reality (VR) and augmented reality (AR) promises to revolutionize how travelers explore destinations, offering immersive experiences that aid in decision-making. Artificial intelligence (AI) algorithms will power personalized recommendations and assist users in real-time, enhancing engagement and efficiency. User-generated content and social media integration will add authenticity and foster community engagement. Blockchain technology will ensure security and transparency in transactions, while sustainable tourism initiatives will cater to the growing demand for eco-conscious travel options. Dynamic pricing strategies will optimize rates, while multi-language support and accessibility features will enhance inclusivity. Embracing emerging travel trends like experiential tourism and wellness travel will enable the website to stay ahead of the curve and cater to evolving traveler preferences. Through collaboration with local communities and destination marketing organizations, the website can promote destinations authentically and empower local stakeholders. Overall, these advancements will ensure the website remains relevant, competitive, and impactful in the dynamic tourism industry landscape.

BIBLIOGRAPHY

<https://github.com/abhinaymarupakula/travel-project/upload/main>