

# Super Store Sales Dashboard

Region

Central

East

South

West

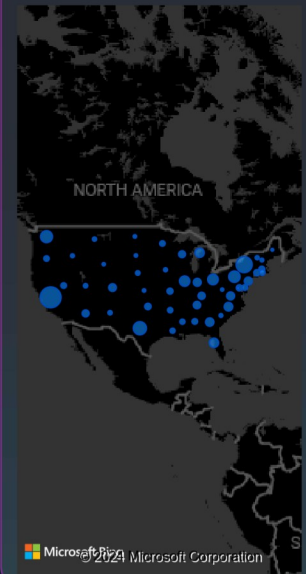
Sales  
1.6M

Quantity  
22K

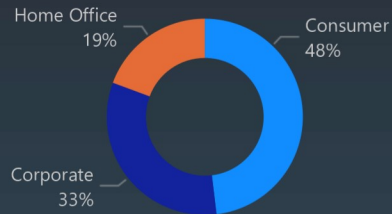
Profit  
175K

AvgDeliveryDay  
4

## Sales and Profit By State



## Sales by Customer Segment

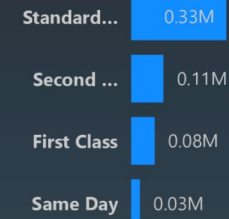


## Monthly Sales YoY

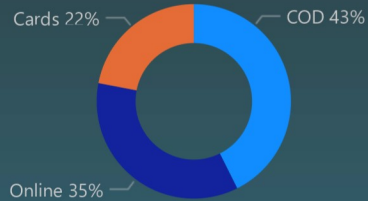
Year ● 2019 ● 2020



## Sales by Ship Mode

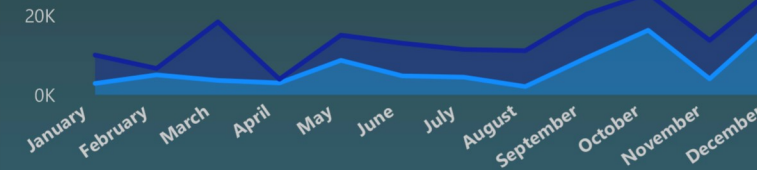


## Sales by Payment Mode

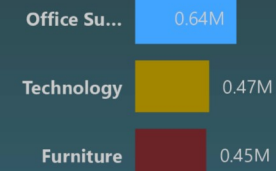


## Monthly Sales YoY

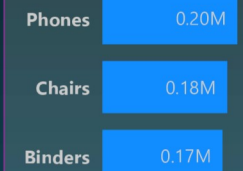
Year ● 2019 ● 2020



## Sales by Category



## Sales by SubCategory



# SuperStore Sales Forecast - 15 Days Forecast

Sum of Sales by Order Date



Sum of Sales by Order Date



Sales by States

