

Cucumber Report

14-Jan-2025, 9:03:59 am

Start : Jan 14, 9:03:55.323 am

End : Jan 14, 9:03:58.638 am

Duration : 3.315 s

Features

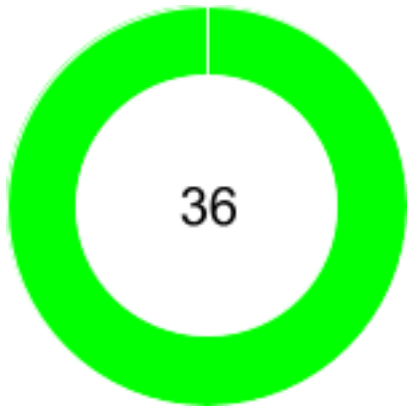
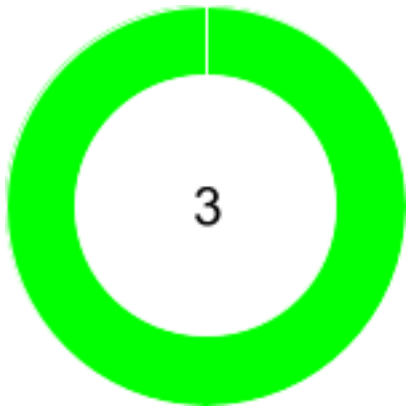
Scenarios

Steps

PASSED - 3
FAILED - 0
SKIPPED - 0

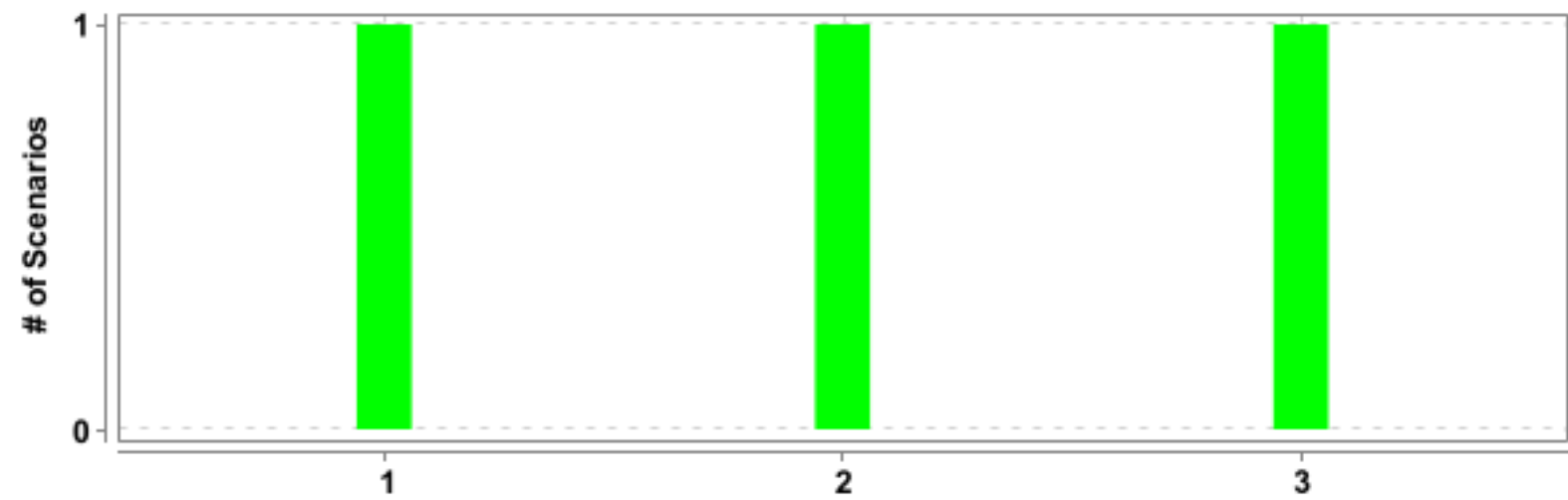
PASSED - 3
FAILED - 0
SKIPPED - 0

PASSED - 36
FAILED - 0
SKIPPED - 0

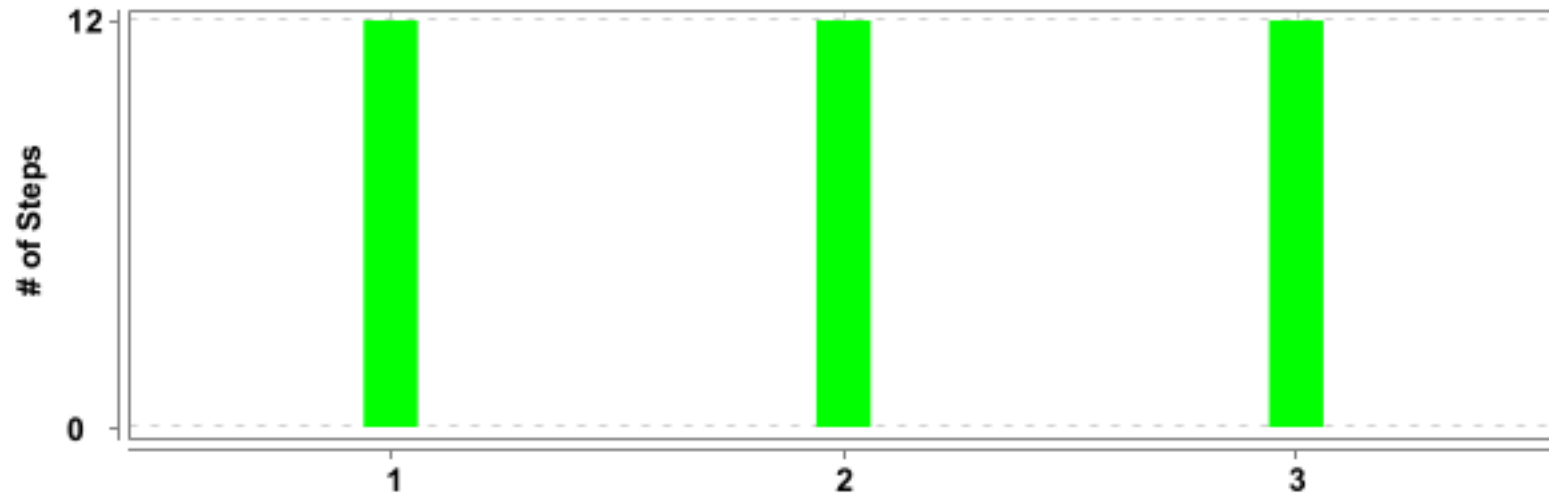


Feature		Scenario				Step			
Name	Duration	T	P	F	S	T	P	F	S
<u>Test All Customers endpoints</u>	3.059 s	1	1	0	0	12	12	0	0
<u>Test All Personals endpoints</u>	0.090 s	1	1	0	0	12	12	0	0
<u>Test All Students endpoints</u>	0.112 s	1	1	0	0	12	12	0	0

Tag	Scenario				Feature			
Name	<i>T</i>	<i>P</i>	<i>F</i>	<i>S</i>	<i>T</i>	<i>P</i>	<i>F</i>	<i>S</i>
@CustomersApi	1	1	0	0	1	1	0	0
@PersonalsApi	1	1	0	0	1	1	0	0
@StudentsApi	1	1	0	0	1	1	0	0





#	Feature Name	T	P	F	S	Duration
1	<u>Test All Customers endpoints</u>	1	1	0	0	3.059 s
2	<u>Test All Personals endpoints</u>	1	1	0	0	0.090 s
3	<u>Test All Students endpoints</u>	1	1	0	0	0.112 s

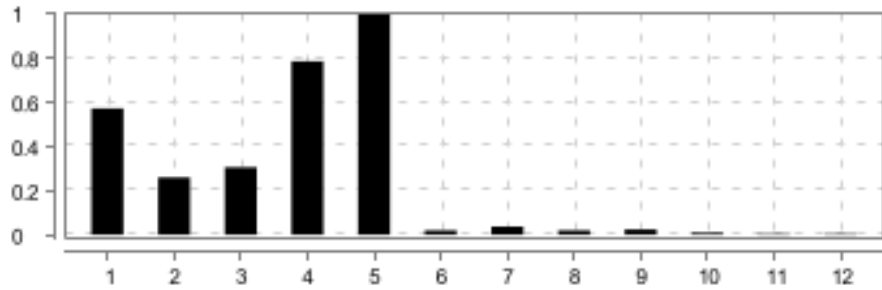



#	Feature Name	Scenario Name	T	P	F	S	Duration
1	<u>Test All Customers endpoints</u>	<u>create new customer</u>	12	12	0	0	3.056 s
2	<u>Test All Personals endpoints</u>	<u>create new personals</u>	12	12	0	0	0.090 s
3	<u>Test All Students endpoints</u>	<u>create new students</u>	12	12	0	0	0.112 s

Test All Customers endpoints



PASSED	DURATION - 3.059 s	Scenarios Total - 1 Pass - 1 Fail - 0 Skip - 0		Steps Total - 12 Pass - 12 Fail - 0 Skip - 0	
/ 9:03:55.323 am // 9:03:58.382 am /					

create new customer

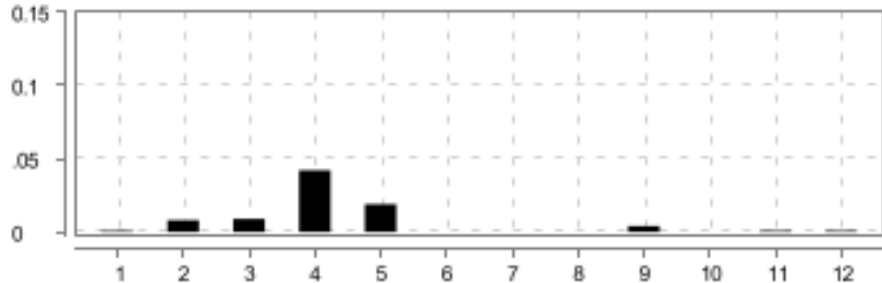

<div>PASSED</div> <div>DURATION - 3.056 s</div>	<div></div>	<div>Steps</div> <div>Total - 12</div> <div>Pass - 12</div> <div>Fail - 0</div> <div>Skip - 0</div>	<div></div>
<div>/ 9:03:55.326 am // 9:03:58.382 am /</div>			
<div>Test All Customers endpoints</div>			
<div>@CustomersApi</div>			

#	Step / Hook Details	Status	Duration
1	* configure base uri	PASSED	0.573 s
2	Given get request specification object	PASSED	0.259 s
3	And attach "POST" request payload from customers Payload json file	PASSED	0.305 s
4	When create new customer using post request	PASSED	0.786 s
5	Then capture customer id number from response payload	PASSED	0.999 s
6	And get the validatable response object	PASSED	0.019 s
7	And validate status code 201	PASSED	0.037 s
8	And validate status line "Created"	PASSED	0.019 s
9	And validate response time should below 5000 milliseconds	PASSED	0.024 s
10	And validate "Content-Type" and "application/json" response header	PASSED	0.009 s
11	And validate "Date" and current month and year response header	PASSED	0.004 s
12	And generate response logs	PASSED	0.005 s

Test All Personals endpoints



PASSED	DURATION - 0.090 s	Scenarios Total - 1 Pass - 1 Fail - 0 Skip - 0		Steps Total - 12 Pass - 12 Fail - 0 Skip - 0	
/ 9:03:58.417 am // 9:03:58.507 am /					

create new personals

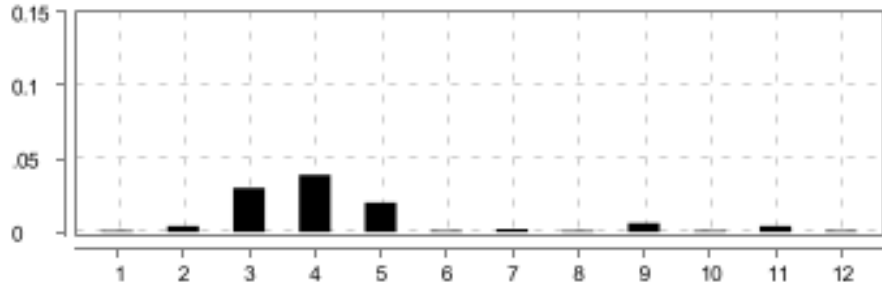

<div>PASSED</div>	<div>DURATION - 0.090 s</div>	<div></div>	<div>Steps</div> <div>Total - 12</div> <div>Pass - 12</div> <div>Fail - 0</div> <div>Skip - 0</div>	<div></div>
<div>/ 9:03:58.417 am // 9:03:58.507 am /</div>				
<div>Test All Personals endpoints</div>				
<div>@PersonalsApi</div>				

#	Step / Hook Details	Status	Duration
1	* configure base uri	PASSED	0.001 s
2	Given get request specification object	PASSED	0.008 s
3	And attach "POST" request payload from personals Payload json file	PASSED	0.009 s
4	When create new personals using post request	PASSED	0.042 s
5	Then capture personals id number from response payload	PASSED	0.019 s
6	And get the validatable response object	PASSED	0.000 s
7	And validate status code 201	PASSED	0.000 s
8	And validate status line "Created"	PASSED	0.000 s
9	And validate response time should below 5000 milliseconds	PASSED	0.004 s
10	And validate "Content-Type" and "application/json" response header	PASSED	0.000 s
11	And validate "Date" and current month and year response header	PASSED	0.001 s
12	And generate response logs	PASSED	0.001 s

Test All Students endpoints

PASSED	DURATION - 0.112 s	Scenarios Total - 1 Pass - 1 Fail - 0 Skip - 0		Steps Total - 12 Pass - 12 Fail - 0 Skip - 0	
/ 9:03:58.526 am // 9:03:58.638 am /					

create new students

<div>PASSED</div>	<div>DURATION - 0.112 s</div>		<div>Steps</div> <div>Total - 12</div> <div>Pass - 12</div> <div>Fail - 0</div> <div>Skip - 0</div>	
<div>/ 9:03:58.526 am // 9:03:58.638 am /</div>				
<div>Test All Students endpoints</div>				
<div>@StudentsApi</div>				

#	Step / Hook Details	Status	Duration
1	* configure base uri	PASSED	0.001 s
2	Given get request specification object	PASSED	0.004 s
3	And attach "POST" request payload from students Payload json file	PASSED	0.030 s
4	When create new students using post request	PASSED	0.039 s
5	Then capture students id number from response payload	PASSED	0.020 s
6	And get the validatable response object	PASSED	0.001 s
7	And validate status code 201	PASSED	0.002 s
8	And validate status line "Created"	PASSED	0.001 s
9	And validate response time should below 5000 milliseconds	PASSED	0.006 s
10	And validate "Content-Type" and "application/json" response header	PASSED	0.001 s
11	And validate "Date" and current month and year response header	PASSED	0.004 s
12	And generate response logs	PASSED	0.001 s