

Uber

Total Trip Requests

6,745

Trips Completed

2,831

Trips Cancelled

1,264

Cars Unavailable

2,650

Pickup point

Airport

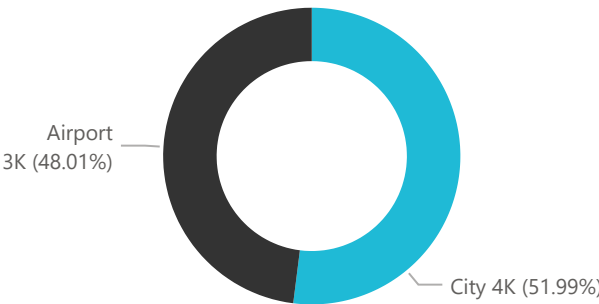
Parameter

- Select all
- Trips Completed
- Trips Cancelled
- Cars Unavailable

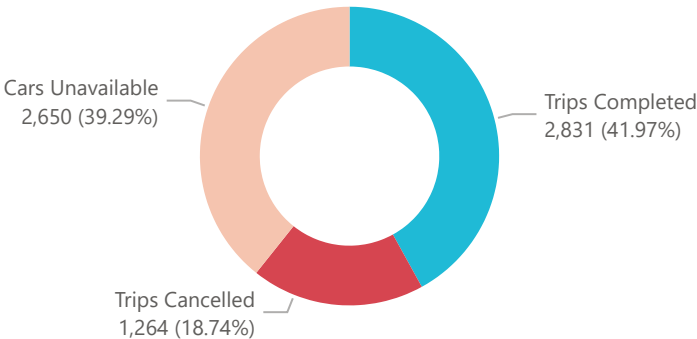
Parameter

- Request Timeslot
- Request Hour

Total Trip Requests by Pickup point

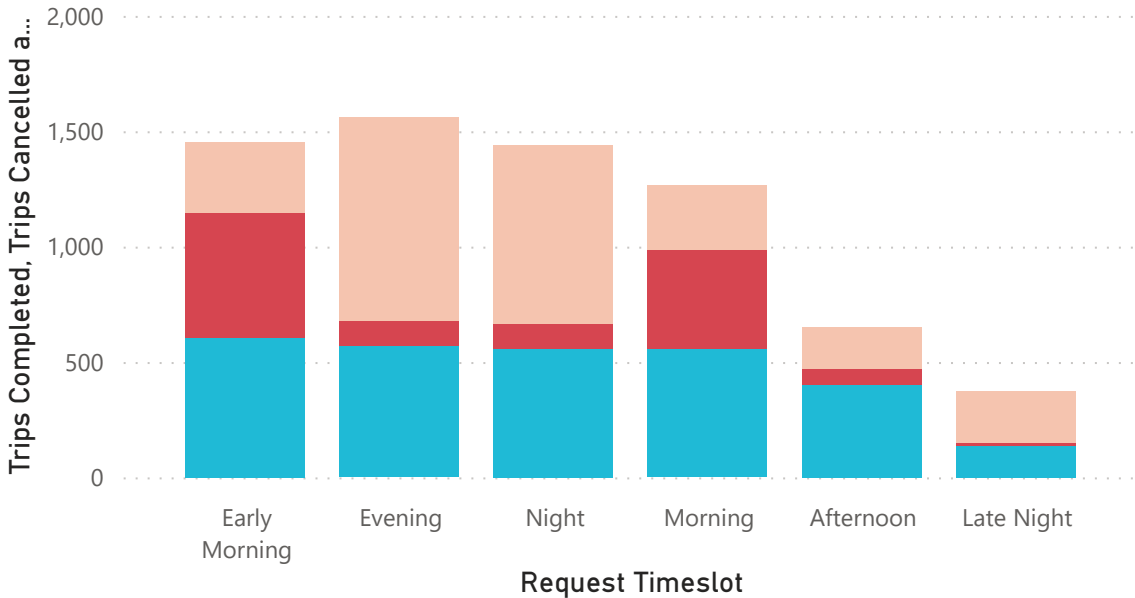


Trips Completed, Trips Cancelled and Cars Unavailable



Trips Completed, Trips Cancelled and Cars Unavailable by Request Timeslot

Trips Completed Trips Cancelled Cars Unavailable



Driver id	Sum of Trip Duration	Trips Completed	Trips Cancelled
22	878.45	16	5
126	818.32	14	4
212	810.61	14	5
23	809.09	14	1
16	801.60	14	5
24	800.58	14	6
274	788.47	14	4
233	784.94	15	3
279	784.47	13	4
105	756.71	14	4
37	754.49	13	5
81	751.00	13	4
176	746.91	14	7
225	742.19	13	5
Total	1,48,383.42	2,831	1,264

Uber

Total Trip Requests

6,745

Trips Completed

2,831

Trips Cancelled

1,264

Cars Unavailable

2,650

Supply_Gap



Select all

Gap

Supply

Pickup point

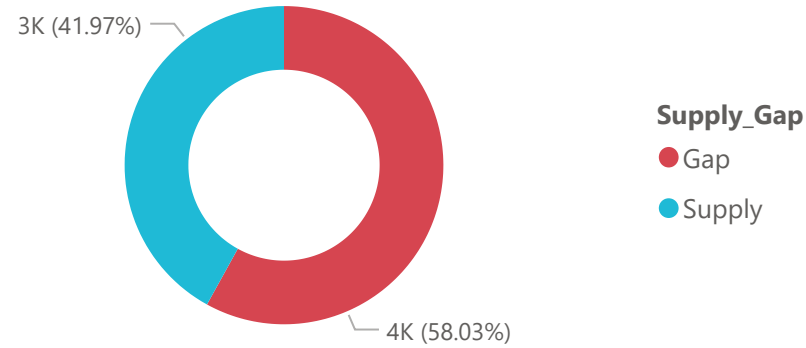


Select all

Airport

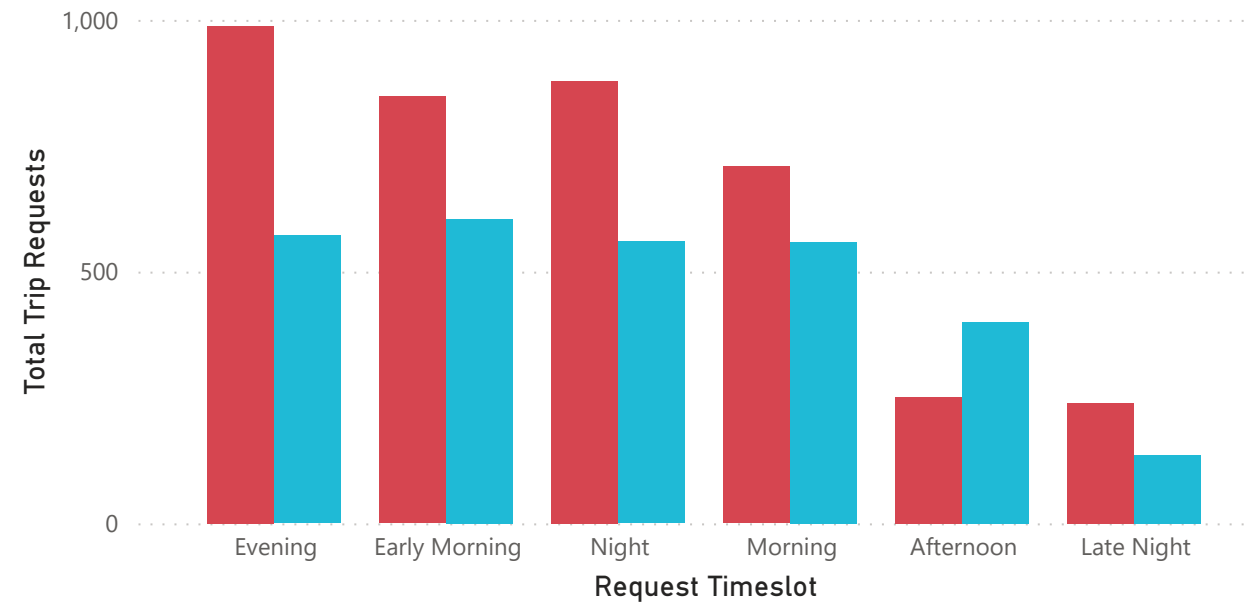
City

Total Trip Requests by Supply_Gap



Total Trip Requests by Request Timeslot and Supply_Gap

Supply_Gap ● Gap ● Supply



Parameter

☒ Request Timeslot

☐ Request Hour