

CUSTOMER TRANSACTION REPORT

Total Revenue
56.52M

Transaction Amount
46M

Total Income
588M

CS Score
3.19

Q4

Q3

Q2

Q1

week_start_date

All

Gold

Silver

Blue

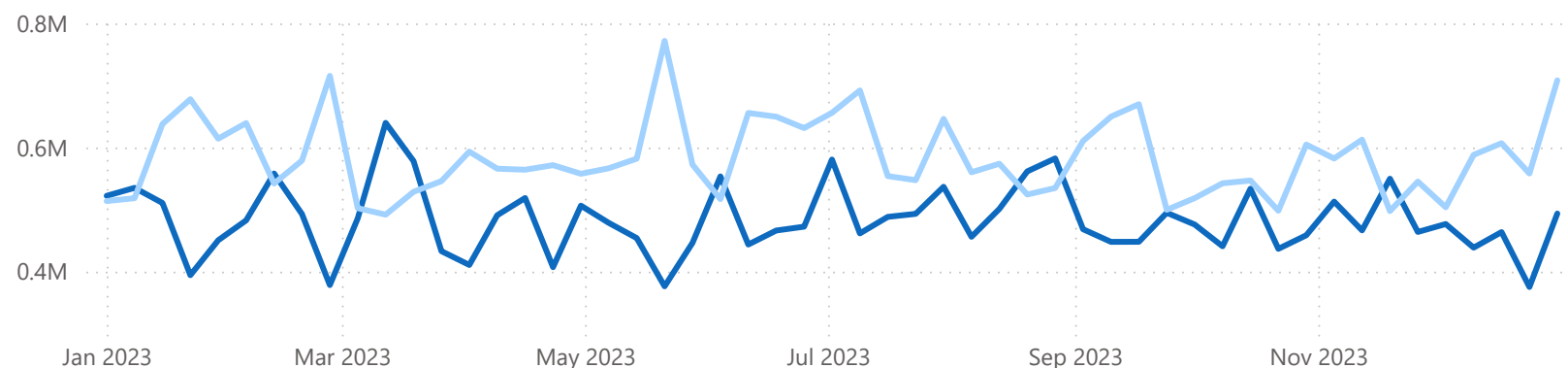
Platinum

F

M

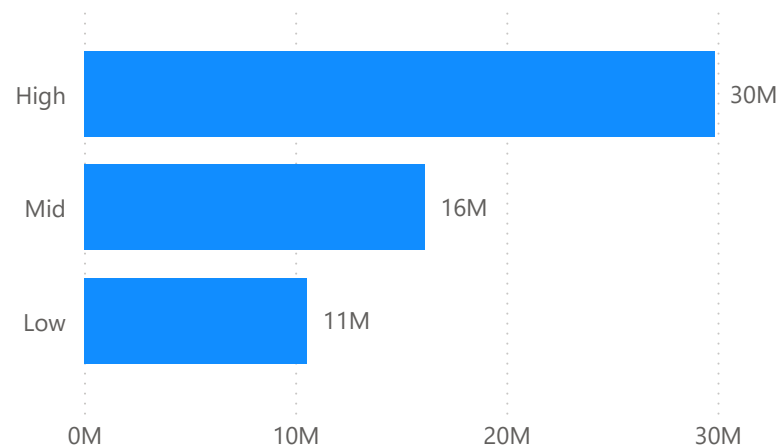
Revenue by Week

gender ● F ● M

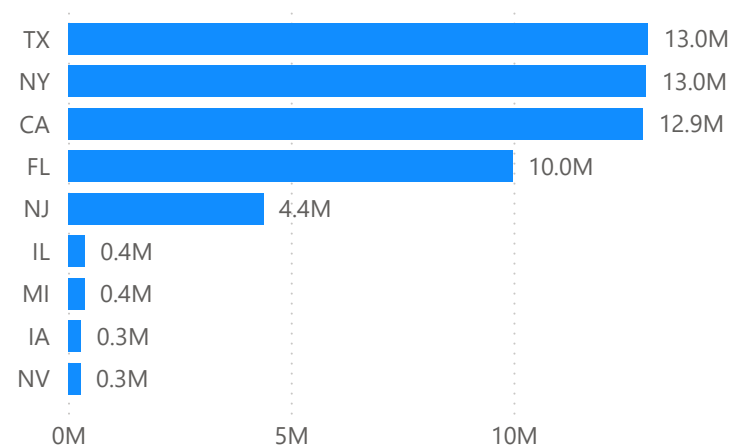


customer_job	Revenue	Interest_earned	Sum of income
Blue-collar	70,40,606.42	9,67,751.42	73516911
Businessman	1,76,97,472.01	25,84,604.01	190350431
Govt	83,35,533.84	11,82,230.84	90834727
Retirees	46,17,448.22	6,41,692.22	49619308
Selfemployed	85,42,826.40	11,41,510.40	77659931
White-collar	1,02,83,123.92	14,64,690.92	105618475
Total	5,65,17,010.81	79,82,479.81	587599783

Revenue by Income Group



Top 10 States Revenue



Revenue by Education Level

