

PANJAB UNIVERSITY

PANJAB UNIVERSITY SWAMI SARVANAND GIRI REGIONAL CENTRE
BAJWARA HOSHIARPUR



IPD

Library Management System

CO-CREATORS

MUSKAN (SG-18332)

ABHISHEK DUBEY (SG-18302)

ACKNOWLEDGEMENT

The satisfaction that accompanies the successful completion of our project would be incomplete without the mention of people whose co-operation made it possible, whose constant guidance and encouragement crown all efforts with success.

First I wish to acknowledge my sincere gratitude to my respected supervisor and guide, Mr. Vivek , who not only guided the work but also provided motivation for completion of the work. He always kept me on the right track, gave encouragement, constructive criticism, made stimulating discussion and took keen interest in course of the research. t

I also take the opportunity to tender my respect and thanks to the Library authorities of the UIET for providing me the data related to the website.

My deep gratitude and respect to the authorities of UIET, Hoshiarpur for providing me the opportunity and extending full cooperation and all-out support.

I express my heartfelt thanks to Mr. Dilip Kumar Sharma (founder of Platorm Tech Solutions) and my elder brother Mr. Pravin Lawania (Sr. Software Engineer at Protatech India Solutions Pvt. Ltd.) for their kind cooperation and gave their valuable suggestions. Last but not the least, we would like to thanks our friend and family for the support and encouragement they have given us during the course of our work.

CONTENTS

1. ABSTRACT

2. INTRODUCTION

- Project Aims and Objectives

3. BACKGROUND STUDY OF PROJECT

4. PURPOSE

- Objectives
- Goals
- Tasks
- Frame Work Building
- Designing
- Testing
- Coding
- Bugs Fixing
- Final Documentation

5. PAGES

6. MILESTONE

7. PROJECT GROUP

8. REQUIREMENTS

9. PROJECT SPECIFICATION

10. PROJECT EXPERIENCE

11. REFERENCE

ABSTRACT

Library management system is a project which aims in developing a computerized system to maintain all the daily work library. This project has many features which are generally not available in normal library management systems like facility of User login and Admin login.

It also has a facility of admin login through which the admin can monitor the whole system. It also has facility of an online notice board where students can check updated event, news and notice. It has also facility where student after logging in their accounts can see list of books issued and its issued date and return date and also students can request the librarian to add new books by filling the feedback form.

Overall this project of ours is being developed to help the students as well as staff of library to maintain the library in the best way possible.

INTRODUCTION :-

A college library management is a project that manages and stores books information electronically according to students needs. The system helps both students and library manager to keep a constant track of all the books available in the library. It allows both the admin and the student to search for the desired book. It becomes necessary for colleges to keep a continuous check on the books d issued and return and even calculate fine. This task if carried out manually will be tedious and includes chances of mistakes. These errors are avoided by allowing the system to keep track of information such as issue date, last date to return the book and even fine information and thus there is no need to keep manual track of this information which thereby avoids chances of mistakes.

Thus this system reduces manual work to a great extent allows smooth flow of library activities by removing chances of errors in the details. This Project is also one of that projects in which our team worked together to build a brand new website for our college library. This project is only the demonstration for the college Library Management without using database.

1.1 PROJECT AIMS AND OBJECTIVES:-

The project aims and objectives that will be achieved after completion of this project are discussed in this subchapter. The aims and objectives are as follows:

- Online book issue.
- Feedback column for students for providing new books.
- Student login page where student can find books issued by him/her and date of return.
- A search column to search availability of books
- A teacher login page where teacher can add any events being organized in the college
- Online notice board about the events, news and notice.

BACKGROUND STUDY OF PROJECT :-

Nowadays, in a highly technological society, human productivity is made more efficient through the development of electronic gadgets .Technologies are Important and helpful in everyone's life. A library is a place in which literary and artistic material such as books , periodicals , newspaper ,records are kept for reading for reference.

A library management system is made to have fast process for generating an accurate report. Library is important part of the academic sector as well as professional sectors too like, the efficiency of a library lies on how the books are arranged and how easily one can get the books of their choice.

Generally, what we see today is the manual library management system Where process of operation is very much hectic .The efficiency of a library lies on how books are

arranged and can easily control all the students borrowing and returning the books.

PURPOSE

1. The purpose of this project is to provide a friendly environment to maintain the details of books and library members.
2. The main purpose of this project is to maintain easy circulation systems using computers and to provide different reports.
3. The system contains data where all information will be stored safely.
4. Through this system everyone knows how much late is their books.
5. Proper login systems are for both admin and users so that no one can open others Accounts.

OBJECTIVES :-

1. To build a system that can receive input and generate automatically output in easy way and short time to build a Monitoring system that is able to monitor and manage all library operations efficiently
2. Give an opportunity to librarians to reduce mistakes that always happen during manual method.

3. To store properly the library items in order to maintain their security.
4. To preserve details of various issues.

GOALS:-

As like of any project the very first goal is to complete the work on Time with all the functionalities working and with proper testing and bug fixings. Now coming to the others goals, the list is as follows:

1. Responsive Web Site
2. Tawk.io API
3. Google Maps API
4. Formspree API
5. Carousal
6. Accordion

TASKS:-

a) Proper Environment Setup:

Before stating the actual coding, it is necessary that we should first set up the Development Environment for the whole team. It involves installing softwares and adding Content delivery Network Links to the required sites in the project. The list is as follows:

- a.1) Adobe Photoshop
- a.2) ATOM Text editor

a.3) Visual Studio Code

a.4) Bootstrap 3.3 CDN links

a.5) Team Viewer

a.6) Git Bash

a.7) GitHub Desktop

b) Frame Work building:

Even after the environment setup we could not start the core coding because the very next requirement is to build the frame work of the website which involves things like total number of pages, layout of every single page, which functionality should work on which page and how we are going to implement it and more things.

c) Designing:

Now, after when the frame work building is completed, the next step is to make a beautiful design because whenever a coder starts the coding, he/she should not think about the design because it will ultimately reduce the efficiency of the coder. Not only this reason, design is very important for the website because everything in this world is first determined by the looks. If looks are not good, one is not going to like it and in our case it looks of our website is not good, and then visitors are not going to visit the website.

d) Coding:

This section involves the core development of the website that is the coding. As now layout and design is ready, coders can start working on the project. The most important and necessary thing for Web Developer is to build the website as is it is to the design given by the Web Designer.

e) Testing:

Now as the development of the website is completed it's the time for the Tester to start working. Testing can be done manually or automated. In our case we have done it manually. Testing is the one of the most essential part of any product based project. It involves the checking if all the functionalities are working properly or not, if all the APIs are properly fetched or not, if all the web pages are properly aligned or not, if server is working properly or not, if all the pages are linked properly or not. In short, development is incomplete without testing.

f) Bug Fixing:

No any project is completed in the first run. Every app, every website is built in several versions. After the testing definitely several bugs occurs. That bugs are then reported to the Developer Team and now it's the duty of the developer team to fix them and send to tester for rechecking. We have also done our project in the same way. Several bugs Occurs while coding that were fixed with time to time and even still now some bugs are not fixed.

g) Final Documentation:

Now after all the above steps completed, it's time for us to build a beautiful documentation of our project that contains the whole information about the Project like Objective , tasks, goals , working model , functionalities , milestone , theme, aim and many more. Documentation should be very very beautiful because it is the complete image of your project and Image must be good.

PAGES:-

1. Home
2. About Us
3. Collections
 - Books Column
4. Gallery
5. Log In
6. Penalty Form
7. Feedback

MILESTONE:-

Description	Fixed Date
Kick off	Project start date – June 4, 2019
Meetings	Total 8 meetings were held
Design	Design and layout must be completed till June 12, 2019
Basic Structure	Basic structure of the website must be completed till June 13, 2019
Functionalities	All the functionalities and APIs must be completed till June 14, 2018
Testing	Testing should be done till June 20, 2018
Bug Fixing	Till June 22, 2018
Finishing	Design finishing should be done till June 27, 2018

PROJECT GROUP:-

Name	Responsibilities
Abhishek Dubey	Frontend developer, Debugger, Testing, Implementation, Analysis and Documentation
Muskan	Content- Writer, Designer, and Documentation.

Requirements:-

Description	Completed
Wire Framing	Yes
API	Yes
Environment Setup (i) Atom (ii) VS Code	Yes
Bootstrap Framework	Yes
Basic: (i) HTML (ii) CSS (iii) JS	Yes
Internet	Yes
Team Viewer	Yes
Github	Yes

Project Specification:-

Website Url	abhishekDubey010.github.io/gyansagar
Reference site	library.puchd.ac.in
Color Reference	#212529
Responsive	Completely Responsive
Frontend	Well-managed

PROJECT EXPERIENCE:-

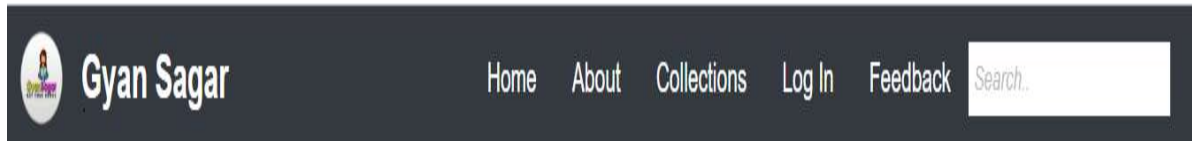
- (i) Learn Time management and get to know how to tackle problems.
- (ii) Group Coordination Improvement.
- (iii) Improve Mistakes.
- (iv) Positive and excellent experience during doing this project

REFERENCES:-

A.C. Joshi Library

Pages

Navbar



HTML

```
<html>

<head>

<meta charset="utf-8">

<meta name="viewport" content="width=device-width, initial-scale=1">

<link rel="stylesheet" href="https://maxcdn.bootstrapcdn.com/bootstrap/4.0.0/
css/bootstrap.min.css" integrity="sha384-Gn5384xqQ1aoWXA+058RXPxPg6fy4IWvTNh0E263XmFcJ
lSAwiGgFAW/dAiS6JXm" crossorigin="anonymous">

<link rel="stylesheet" type="text/css" href="css/style.css">

<link href='https://fonts.googleapis.com/css?family=Merienda' rel='stylesheet'>

<link href="https://cdn.rawgit.com/michalsnik/aos/2.1.1/dist/aos.css" rel="stylesheet">

<title>Gyan Sagar</title>

<link rel="icon" href="images/gyansagarlogo.png">

</head>

<body data-spy="scroll" data-target=".navbar" data-offset="50">

<div id="Welcome">

<!--Start navigation Bar -->

<nav class="navbar navbar-expand-lg navbar fixed-top navbar-light bg-dark">

<div class="thumbnail">
```

```


</div>

<a class="navbar-brand" href="index.html">

<b style="color:white;">Gyan Sagar </b>

</a>

<button class="navbar-toggler" type="button" data-toggle="collapse" data-target="#navbarText"
aria-controls="navbarText" aria-expanded="false" aria-label="Toggle navigation">

<span class="navbar-toggler-icon"></span>

</button>

<div class="collapse navbar-collapse" id="navbarText">

<ul class="navbar-nav ml-auto">

<li class="nav-item">

<a class="nav-link" href="index.html">Home</a>

</li>

<li class="nav-item">

<a class="nav-link" href="choose.html">About</a>

</li>

<li class="nav-item">

<a class="nav-link" href="Collections.html">Collections</a>

</li>

<li class="nav-item">

<a class="nav-link" href="login.html">Log In</a>

</li>

<li class="nav-item">

<a class="nav-link" href="feedback.html"> Feedback</a>

</li>

<div class="tpnav">

<input type="text" placeholder="Search..">

</div>

</ul>

</div>

</nav>

<!-- End Navigation Bar -->
```


CSS

```
<style>
/* Add a black background color to the top navigation bar */
.tpnav {
  overflow: hidden;
}

/* Style the links inside the navigation bar */
.tpnav a {
  float: left;
  display: block;
  color: black;
  text-align: center;
  padding: 14px 16px;
  text-decoration: none;
  font-size: 17px;
}

/* Change the color of links on hover */
.tpnav a:hover {
  background-color: #ddd;
  color: black;
}

/* Style the "active" element to highlight the current page */
.tpnav a.active {
  background-color: #2196F3;
  color: white;
}

/* Style the search box inside the navigation bar */
.tpnav input[type=text] {
  float: right;
  padding: 6px;
  border: none;
  margin-top: 8px;
  margin-right: 16px;
  font-size: 17px;
}

/* When the screen is less than 600px wide, stack the links and the search field vertically instead of horizontally */
@media screen and (max-width: 600px) {
  .tpnav a, .tpnav input[type=text] {

```

```

float: none;
display: block;
text-align: left;
width: 100%;
margin: 0;
padding: 14px;
}
.tpnv input[type=text] {
border: 1px solid #ccc;
}
}
.nav-link{
color:white !important;
display: block !important
}
    }
    .nav-item{
padding-right: 12px;
padding-left: 12px;
    }
    .navbar-brand{
font-size: 30px;

padding-left: 20px;
    }

    .mt-8 {
margin-top: 80px;
    }

    .flag{
max-height: 20px;
max-width: 20px;
margin-top: 10px;
    }

    .nav-link{
color:white !important;
display: block !important;
padding: .6rem 1rem;

    }

    .nav-link:hover{
background-color: lightgrey !important;
color:black !important;
}

```

Footer

Address:

Panjab University Swami Sarvanand Giri Regional Centre
Una Road, Bajwara, Hoshiarpur, Punjab 146021
Phone: 0188 228 2617

Visit us via-

<http://ssgpurc.puchd.ac.in/>

Enquiry No(s): 1800-180-2065, +91
172 2534818, 2534866

HTML

```
<!-- Start of footer -->
<footer>
  <div class="container">
    <div class="row">
      <div class="col-lg-6"><br>
        <h6 style="margin-left: -700px">Address:</h6>
        <p style="margin-left: -250px">Panjab University Swami Sarvanand Giri Regional Centre<br>
          Una Road, Bajwara, Hoshiarpur, Punjab 146021 <br> Phone: 0188 228 2617
        </div>
      <div class="col-lg-6"><br>
        <h6>Visit us via-</h6>
        <p><a href="http://ssgpurc.puchd.ac.in/" style="margin-left:
          250px">http://ssgpurc.puchd.ac.in/</a></p>
        <p style="margin-left:250px">Enquiry No(s): 1800-180-2065, +91 172 2534818, 2534866</p>
      </div>
    </div>
  </div>
</footer>
<!-- end of footer -->
```

Css

```
.footer{
margin-bottom: 30px;
margin-top: 30px;
padding-top: 20px;
}
.social-icon{
font-size:28;
}
```

```
footer {
```

```
background-color: #000;  
color: #fff;  
width: 100%;  
text-align: center;  
padding-bottom: 5px;  
}
```

1.) Home



Library

We inspire you to reach for the stars. To find, analyse, use and manage knowledge.
To build your skills for study and work. To make change.

Library History

A Library is a place where there is a huge collection of books and other resources that is made accessible for reading and reference purpose. Our library was **established in 2006** with donations of **Lajpat Rai s/o Prem Saini** of Nangal Shahidan distt Hoshairpur and his Sons **Maharaj Krishan Baldev Krishan and Kewal Krishan**. Its Modular and functional style fulfills a purpose of planned library.





Benefits of library

- The library Management system is simple,user-friendly and can be easily intergrated.
- The library management system provides mobile access to search the library catalog,schedules,books and resources from anywhere
- Archives Preserve historic artifacts,oral histories ,digital history projects and monographs relevant to the community, including minority groups-encourage a love of reading just by being there gives children access to books.
- It encourages interest as student's have easy access to books on hobbies, etc.
- Library offers free educational resources to everyone.

Man's Best Friend

The relation between Books and Man are like Best friends as Books always inspire man to do great things in life. Man learn alot from Books just like a good friend.
Books are not only one's best friend but also contribute wisdom. Books gives us hope, courage and motivation.

Some *good qualities* that we can learn from good books like *barve, optimist, never give up, compassionate, thankful, helpful.*



HTML

<!-- Start Carousel -->

<div id="carouselExampleIndicators" class="carousel slide" data-ride="carousel">

<ol class="carousel-indicators">

<li data-target="#carouselExampleIndicators" data-slide-to="0" class="active">

<li data-target="#carouselExampleIndicators" data-slide-to="1">

<li data-target="#carouselExampleIndicators" data-slide-to="2">

<div class="carousel-inner">

<div class="carousel-item active" style="padding-top:20px">

<div class="carousel-caption">

<h2 style="font-family: 'Merienda'; color:rgb(34, 231, 165); margin-top:

20px">Education

 is Not the Learning

 of Focus But the Training

Of the Mind to Think</h2>

<p>...</p>

</div>

</div>

</div> -->

<div class="carousel-item" style="padding-top: 20px">

<div class="carousel-caption">

```
<h2 style="font-family: 'Merienda'; color: springgreen">I Have found the <br><br> most
<strong>valuable</strong> thing <br><br> in my Wallet is my
<br><br><strong style="color: red">Library card</strong></h2>
```

```
<p>...</p>
```

```
</div>
```

```
</div>
```

```
<div class="carousel-item" style="padding-top: 20px"><br><br>
```

```

```

```
<div class="carousel-caption">
```

```
<h2 style="font-family: 'Merienda'; color: chartreuse">There is no friend <br><br> as loyal as a
book</h2>
```

```
<p>...</p>
```

```
</div>
```

```
</div>
```

```
</div>
```

```
<a class="carousel-control-prev" href="#carouselExampleIndicators" role="button" data-
slide="prev">
```

```
<span class="carousel-control-prev-icon" aria-hidden="true"></span>
```

```
<span class="sr-only">Previous</span>
```

```
</a>
```

```
<a class="carousel-control-next" href="#carouselExampleIndicators" role="button" data-
slide="next">
```

```
<span class="carousel-control-next-icon" aria-hidden="true"></span>
```

```
<span class="sr-only">Next</span>
```

```
</a>
```

```
</div>
```

```
</div>
```

```
<div id="about"></div><br>
```

```
<!-- End of Carousel -->
```

```
<div class="container">
```

```
<!-- <div id="about"> -->
```

```
<h1 style="margin-top: 50px; font-size: 35px; color: #006dae; border-radius:
2px"><strong><center>Library</center></strong></h1>
```

```
<p class="introduction" style="padding: 20px;"><strong>We inspire you to reach for the stars. To
find, analyse, use and manage knowledge. <br>
```

```
To build your skills for study and work. To make change.</strong></p><br>
```

```
<div class="row" style="margin-top: 30px;">
```

```
<div class="col-lg-6">
```

```
<h2 class="library-history"><strong>Library History</strong></h2>
```

```
<p style="font-size: 20px; margin-top: 20px">A Library is a place where there is a huge collection of
books and other resources that is made
```

```
accessible for reading and reference purpose. Our library was <b>established in 2006</b> with
donations of <b>Lajpat Rai s/o Prem Saini</b> of Nangal Shahidan distt Hoshairpur and
```

his Sons Maharaj Krishan Baldev Krishan and Kewal Krishan. Its Modular and functional style fulfills a purpose of planned library.

```
</p>
</div>
<div class="col-lg-6">

</div>
</div>
</div>
```

```
<div class="row" style="margin-top: 30px">
<div class="col-lg-6"><br><br>

</div>
<div class="col-lg-6">
<h2 class="library-history" style="margin-top:50px"><strong>Benefits of library</strong></h2>
<p>
<ul>
<li>The library Management system is simple,user-friendly and can be easily intergrated.</li>
<li>The library management system provides mobile access
to search the library catalog,schedules,books and resources from anywhere</li>
<li>Archives Preserve historic artifacts,oral histories ,digital history projects
and monographs relevant to the community, including minority groups-encourage a love of reading
just by being
there gives children access to books.
<li>It encourages interest as student's have easy access to books on hobbies, etc.</li>
<li>Library offers free educational resources to everyone.</li>
</ul>
</p>
</div>
</div><br><br>
```

```
<div class="row" style="margin-top: 30px" >
<div class="col-lg-6">
<h2 class="library-history" style="margin-left: 80px"><strong>Man's Best Friend</strong></h2>
<p style="margin-left:80px; font-size: 20px; margin-top: 20px">
The relation between Books and Man are like Best friends as Books always inspire man to do great
things in life.
Man learn alot from Books just like a good friend.<br>
Books are not only one's best friend but also contribute wisdom. Books gives us hope, courage and
motivation.<br><br>
```

Some <i>good qualities</i> that we can learn from good books like <i>barve, optimist, never give up, compassionate, thankful, helpful.</i>

</p>

</div>

<div class="col-lg-6">

</div>

</div>

<!-- Start of Our Location -->

<div class="row" id="OurLocation">

<div class="col navMenu">

<h2 class="text-center" style="color: #006dae; font-size: 35px; ">~ Our Location

~</h2>

</div>

</div>

<div class="row" style="padding-left: 20px;">

<div id="map" class="col-md-9 col-lg-6 map"><iframe

src="https://www.google.com/maps/embed?pb=!1m18!1m12!1m3!1d3401.2131985077413!2d75.

9684319151506!3d31.51830388137034!2m3!1f0!2f0!3f0!3m2!1i1024!2i768!4f13.1!3m3!1m2!

1s0x391ae3c77ed7b187%3A0x7e1e97621f579c17!2sPanjab+University+Swami+Sarvanand+Giri+Reg
ional+Centre!

5e0!3m2!1sen!2sin!4v1560315877567!5m2!1sen!2sin" width="600" height="400" frameborder="0"
style="border:0"

allowfullscreen></iframe>

</div>

<div class="col-md-3 col-lg-6">

<div class="container"><h4 style="text-align:left; margin-left: -15px;color: #8e632a;">

OUR AGENTS: </h4>

<div class="row">

<div class="col-lg-6">

<div class="caption">

<p style="margin-top: 50px">NAME : Abhishek Dubey</p>

<p>CONTACT : +91 7973335726</p>

<p>EMAIL : dubeyabhi010@gmail.com</p>

</div>

</div>

<div class="col-lg-6">

<div class="caption">

<p style="margin-top: 50px">NAME : Muskan</p>

<p>CONTACT : +91 9465932994</p>


```
<p>EMAIL : 123.mangooo@gmail.com</p>
```

```
</div>
```

```
</div>
```

```
</div>
```

```
</div>
```

```
</div></div>
```

```
<br><br><BR></BR><br>
```

```
<!-- End of Our Location -->
```

CSS

```
.card-body{  
-webkit-transition: all 1s ease; /* Safari and Chrome */  
-moz-transition: all 1s ease; /* Firefox */  
-o-transition: all 1s ease; /* IE 9 */  
-ms-transition: all 1s ease; /* Opera */  
transition: all 1s ease;  
}
```

```
.card-body:hover{  
-webkit-transform: scale(1.05);  
-moz-transform: scale(1.05);  
-o-transform: scale(1.05);  
-ms-transform: scale(1.05);  
transform: scale(1.05);  
}
```

```
.reserve-text{  
position: absolute;  
top: 40%;  
left: 50%;  
transform: translate(-50%, -50%);  
}
```

```
.image-reserve{  
opacity: 0.4;  
max-height: 750px;  
}
```

```
.carousel-caption{  
top: 40%;  
}
```

```
.img-slider{
```

```
min-height: 320px;
}

.navMenu{
padding-top: 75px;
padding-bottom: 20px;
}
.card-img-top{
height: 200px;
}

.map{
height: 200px;
}

@media screen and (max-width : 1920px){
.only-mobile{
visibility:hidden;
}
}

@media screen and (max-width : 506px){
.only-mobile{
visibility:visible;
}
}
```

2.) About Us

Library Policy

Borrowing Policy

Returning Policy

Renewing Policy

Fine Policy

Overview

To Learn. To Lead. To Make a Difference.

Vision

Mission

Values

Privacy Policy

Protocols

Vision

Our University library are engaged in learning and discovery as essential participants in educational Community. We develop, organize, provide access to and Preserve Materials to meet the needs of present and future generations of students. We explore and implement innovative technologies and services to deliver information and scholarly resources conveniently to users anytime anyplace. Our library will be recognized as an accessible and exceptional center of learning, research and creativity focused on student success.

Events, Notice & Circulars

For the latest news and updates

[Click here](#)

Hours

Days	Opening Hours
Monday	9:00 am - 5:00 pm
Tuesday	9:00 am - 5:00 pm
Wednesday	9:00 am - 5:00 pm
Thursday	9:00 am - 5:00 pm
Friday	9:00 am - 5:00 pm
Saturday	Closed
Sunday	Closed

Note:- Library is closed on Government Holidays.

Address

Books Column - 1st
floor, opposite
Auditorium

Reading Hall - 2nd
floor, above Books
Column.

Academic Block,
PUSSGRC,
Hoshiarpur Pin-
146001.

HTML

```
<div class="acc-dropdown" style="margin-left: 20px;">
```

```
<h2 style="color:crimson; margin-left:30px;" ><strong>Library Policy</strong></h2><br>
```

```
<button class="accordion"><h3>Borrowing Policy</h3></button>
```

```
<div class="panel">
```

```
<p style="padding: 20px;">All the students can borrow books from the Circulation Desk located on the 1st floor. You will need <br> your four-digit PIN and username or your Roll No. to borrow books. Standard books are borrowed <br> for 2 weeks. If books are on a reading list, they are often limited to 3-day or 7-day to make sure <br> everyone on a course gets a chance to use them. Please note that reference material, journals <br> and newspapers cannot be borrowed. Students have allowance of 4 books and they have to <br> return or renew it within 15 days tenure.</p></div>
```

```
<button class="accordion"><h3>Returning Policy</h3> </button>
```

```
<div class="panel">
```

```
<p style="padding: 20px;">Before returning the book you have to submit return request to the librarian. When you come with <br> the returning book, first you have to verified it to the librarian at the Circulation Desk. After it's <br> verification that this book belongs to the Library and was issued in your account, he will validate <br> your request. And it will be recorded that the book has been returned in your account.</p></div>
```

```
<button class="accordion"><h3>Renewing Policy</h3></button>
```

```
<div class="panel">
```

```
<p style="padding: 20px;">You can renew your loans at the Cirulation Desk or you can also renew books online by signing into <br> your account, only when you do not have any fine and the request for renewing should be within 2 <br> weeks. Please ensure that the book is returned by the new due date. You will be fined for books <br> that are overdue.</p></div>
```

```
<button class="accordion"><h3>Fine Policy</h3> </button>
```

```
<div class="panel">
```

```
<p style="padding: 20px;">It is important for all library users to be able to access the material they need. Therefore, we charge <br> fines on overdue items to encourage users to return material promptly. If the issued book is not <br> submitted on submission date,then you will be fined Rupee 2 per book.
```

```
<ul>
```

```
<strong>To avoid fines:</strong>
```

```
<li> Check your due dates regularly and renew items on your account.</li>
```

 Do not share your username and password to someone else - you are responsible for the items on your account.

Note: If you owe the Library more than 100 rupee in fines, you will find that you are unable to borrow any more books, or renew the
 books that you already have.

</p></div></div>

<meta charset="UTF-8">

<!-- Linking starts of vertical nav-->

<section class="bg-info">

<article class="py-3 text-center text-light ">

<div>

<h1 class="display-4 text-white ">Overview</h1>

<p>To Learn. To Lead. To Make a Difference.</p>

</div>

</article>

</section>

<div class="container mtb">

<div class="row">

<div class="col-lg-3">

<div class="gap">

</div>

<ul style="list-style: none;" class="nav flex-column" id="myTab1">

<li class="nav-item">Vision

<li class="nav-item">Mission

<li class="nav-item">Values

```
<li class="nav-item"><a href="#collab NIa" class="nav-link size"
onclick="collabFunctionality()" >Privacy Policy</a></li>
```

```
<li class="nav-item"><a href="#funding NIa" class="nav-link size"
onclick="fundingFunctionality()" >Protocols</a></li>
```

```
</ul>
```

```
<div class="col-lg-9">
```

```
<div class="visibility" id="vision" style="display:block;">
```

```
<div class="gap"><br><br></div>
```

```
<div class="container" style="width: 75%;" >
```

```
<div class="jumbotron">
```

```
<h2 style="font-family: 'Merienda';">Vision</h2>
```

```
<p style="font-family:Verdana, Geneva, Tahoma, sans-serif;">Our University library are engaged in learning and discovery as essential participants in educational Community. We develop, organize, provide access to and Preserve Materials to meet the needs of present and future generations of students. We explore and implement innovative technologies and services to deliver information and scholarly resources conveniently to users anytime anyplace. Our library will be recognized as an accessible and exceptional center of learning, research and creativity focused on student success.
```

```
</p></div></div></div>
```

```
<div class="visibility active" id="mission" style="display:none;">
```

```
<div class="gap"><br><br></div>
```

```
<div class="container" style="width: 75%;">
```

```
<div class="jumbotron">
```

```
<h2 style="font-family: 'Merienda';">Misson</h2>
```

```
<p style="font-family:Verdana, Geneva, Tahoma, sans-serif;"> Our University Library Strengthen and enhance the Teaching, Research and Services. The library promote intellutual growth and creativity by developing Collections, Facilitating access to information resources and evaluation skills and offering research assistance. Our Library provides Inspirational Environments for Collaborative and individual discovery, study and learning. We promote reading and lifelong learning.
```

```
</p></div></div></div>
```

<div class="visibility" id="belief" style="display:none;">

<div class="gap">

</div>

<div class="container" style="width: 75%;">

<div class="jumbotron">

<h2 style="font-family: 'Merienda';">Value</h2>

<p style="font-family:Verdana, Geneva, Tahoma, sans-serif;">

<ul style="list-style-type: circle;">

We recognize Users as our Primary Focus.

We are innovative and Proactive.

We support self-education, learning and research.

We respect our users privacy.

We Develop our human resources and support continuous Professional Development.

We aspire to be a flexible and Experimental organization that encourages innovation and staff collaboration.

</p></div></div></div>

<div id="collab" style="display:none;">

<div class="gap">

</div>

<div class="container" style="width: 75%;">

<div class="jumbotron">

<h2 style="font-family: 'Merienda';">Privacy Policy</h2>

<p style="font-family:Verdana, Geneva, Tahoma, sans-serif;"> It is policy of PUSSGRC University Library

that Privacy of all Users will be respected in Compliance. All the library

records and Other information relating to an individuals use of the library and its resources are considered

Confidential. These records include but not limited to Circulation records of library materials. We Protect Each library

students right to privacy and Confidentially with respect to information sought or received and resources Consulted,

Borrowed, Acquired Or Transmitted.

</p></div></div></div>

<div class="visibility" id="funding" style="display:none;">

<div class="gap">

</div>

<div class="container" style="width: 75%;">

<div class="jumbotron">

<h2 style="font-family: 'Merienda';">Protocols</h2>

<p style="font-family: Verdana, Geneva, Tahoma, sans-serif;"> Welcomes you to an Environment Conducive to a variety of study Needs and Intellutual pursuits. Our library provides quality services, excellence resources, comprehensive collections and a comfortable safe environment. The library code of conduct applies to all library users like students, staff and members. Students are kindly requested not to make Noise or Disturb other and also not to misuse or damage library resources and to return books on time. Respect the rights of others by helping to create an Environment Suitable for learning. Please keep the library clean by Placing Trash in appropriate containers.</p>

</div></div></div></div>

</div>

</div>

<section class="bg-info">

<article class="py-3 text-center text-light ">

<div>

<h3 class="display-4 text-white ">Events, Notice & Circulars</h3>

<p >For the latest news and updates</p>

<button class="btn btn-warning" onclick="location.href='http://exams.puchd.ac.in/show-noticeboard.php'" type="button">Click here</button>

</div>

</article>

</section>

<div class="row" style="margin-left: 400px">

<div class="column" style="width:40%" >

<div class="card">

<h3 style="color: maroon">Hours</h3>

<table>

<tr>

<th>Days</th>

<th>Opening Hours</th>

</tr>

<tr>

<td>Monday</td>

<td>9:00 am - 5:00 pm</td>

</tr>

<tr>

<td>Tuesday</td>

<td>9:00 am - 5:00 pm</td>

</tr>

<tr>

<td>Wednesday</td>

<td>9:00 am - 5:00 pm</td>

</tr>

<tr>

<td>Thursday</td>

<td>9:00 am - 5:00 pm</td>

</tr>

<tr>

<td>Friday</td>

<td>9:00 am - 5:00 pm</td>

</tr>

<tr>

<td>Saturday</td>

<td>Closed</td>

</tr>

<tr>

<td>Sunday</td>

<td>Closed</td>

</tr>

</table>

Note:- Library is closed on Government Holidays.

</div>

</div>

<div class="column" >

<div class="card">

<h4 style="color: maroon">Address</h4>

<p>Books Column - 1st floor, opposite Auditorum </p>

<p> Reading Hall - 2nd floor, above Books Column. </p>

<p>Academic Block, PUSSGRC, Hoshiarpur Pin- 146001.</p>

</div></div>

</div>

CSS

```
.Nla:active {  
  
background-color: #a6a5a4;  
  
border-radius: 5px;  
  
padding: 5px inherit 5px 5px;  
  
border: 1px solid #a6a5a4;  
  
color: #fd3300;  
  
}  
  
.size {  
  
font-size: 145%;  
  
color: #000 !important;  
  
}  
  
.size:hover {  
  
border: 1px solid #fd3300;  
  
border-radius: 5px;  
  
box-sizing: border-box;  
  
border-width: auto;  
  
}  
  
h2 {  
  
color: #760972;  
  
}  
  
table {
```

```
font-family: arial, sans-serif;

border-collapse: collapse;

width: 100%;

}
```

```
td, th {

border: 1px solid #dddddd;

text-align: left;

padding: 8px;

}
```

```
tr:nth-child(even) {

background-color: #dddddd;

}
```

```
.acc-class{

padding-top: 10px;

}
```

```
.accordion {

background-color: #eee;

color: #444;

cursor: pointer;

padding: 18px;

width: 60%;

border: solid 1px;

text-align: left;

outline: none;

font-size: 15px;

transition:2000;
```

```
border-radius: 20px;

margin-left: 30px;

}

.panel {

padding: 0 18px;

display: none;

background-color: #FFF8DC;

overflow: hidden;
```

3.) Collection

Classification System

Engineering Block



Select course

Choose Branch ▾

In our college, Engineering have four main branches: Computer Software engineering, Information Technology, electronic and communication engineering, and mechanical engineering. In our library, there are approx. **14,000** books out of which **9,000** books are only of Engineering department.

MCA Block



Select semester

Choose Semester ▾

M.C.A. or Master of Computer Applications is a post-graduate Information Technology course. Master of Computer Applications has 6 semesters, And there are about **1,000** books are available of MCA department.

LAW Block



Select course

Choose Branch ▾

A law degree is an academic degree conferred for studies in law. Our College offers two courses of Law: **B.A.L.L.B** and **L.L.B**. And there are approx. **4,000** books of Law department are available in our library.

CSE Books

3rd Semester

Sr. No.	Code	Subject	Name Of Books	No.Of Books
1	CS-202	Data structure	<ul style="list-style-type: none">Fundamental of data StructureData Structure and program Design	15 10
2	CS-302	Fundamentals of Database System	<ul style="list-style-type: none">database Management SystemSystems concept	11 8
3	CS-303	Discrete Structures	<ul style="list-style-type: none">Elements of Discrete structuresDiscrete Mathematics	15 12
4	CS-304	Microprocessors	<ul style="list-style-type: none">Microprocessor programmingMicroprocessor Principles and Applications	16 18
5	AS-201	Economics	<ul style="list-style-type: none">Modern EconomicsEconomics for Engineers	12 7

Gallery



HTML

<!-- start of block -->

<div class="container mt-8" >

<h2 class="text-center" style="font-size: 3.5em; margin-top: -70px; font-family: 'Montserrat', sans-serif;" >

Classification System</h2>

<div class="row">

<div class="col-md-4">

<div id="mid">

<h4 style=" color: #006dae; font-size: 25px; padding-top: 20px; padding-bottom: 10px;">

Engineering Block</h4>

<div class="flip-box mb-2">

<div class="flip-box-inner">

<div class="flip-box-front" style="padding-top: 20px">

<h4 class="btn1"> Select course</h4>

<div class="dropdown">

<button class="btn btn-danger dropdown-toggle" type="button" data-toggle="dropdown">Choose Branch </button>

<ul class="dropdown-menu">

C.S.E

<ul class="dropdown-submenu_1">

1st Sem.

2nd Sem.

3rd Sem.

4th Sem.

5th Sem.

6th Sem.

7th Sem.

8th Sem.

I.T

<ul class="dropdown-submenu_1">

1st Sem.

```

<li><a tabindex="-1" href="data/IT/it2.html">2nd Sem.</a></li>

<li><a tabindex="-1" href="data/IT/it3.html">3rd Sem.</a></li>

<li><a tabindex="-1" href="data/IT/it4.html">4th Sem.</a></li>

<li><a tabindex="-1" href="data/IT/it5.html">5th Sem.</a></li>

<li><a tabindex="-1" href="data/IT/it6.html">6th Sem.</a></li>

<li><a tabindex="-1" href="data/IT/it7.html">7th Sem.</a></li>

<li><a tabindex="-1" href="data/IT/it8.html">8th Sem.</a></li>

</ul>

</li>

<li>

<a class="test" tabindex="-1" href="#">E.C.E <span class="caret"></span></a>

<ul class="dropdown-submenu_1">

<li><a tabindex="-1" href="data/ECE/ECE1.html">1st Sem.</a></li>

<li><a tabindex="-1" href="data/ECE/ECE2.html">2nd Sem.</a></li>

<li><a tabindex="-1" href="data/ECE/ECE3.html">3rd Sem.</a></li>

<li><a tabindex="-1" href="data/ECE/ECE4.html">4th Sem.</a></li>

<li><a tabindex="-1" href="data/ECE/ECE5.html">5th Sem.</a></li>

<li><a tabindex="-1" href="data/ECE/ECE6.html">6th Sem.</a></li>

<li><a tabindex="-1" href="data/ECE/ECE7.html">7th Sem.</a></li>

<li><a tabindex="-1" href="data/ECE/ECE8.html">8th Sem.</a></li>

</ul>

</li>

<li>

<a class="test" tabindex="-1" href="#">MECHANICAL <span class="caret"></span></a>

<ul class="dropdown-submenu_1">

<li><a tabindex="-1" href="data/Mech/mech1.html">1st Sem.</a></li>

<li><a tabindex="-1" href="data/Mech/mech2.html">2nd Sem.</a></li>

```


3rd Sem.

4th Sem.

5th Sem.

6th Sem.

7th Sem.

8th Sem.

</div>

</div>

</div>

</div>

<p>In our college, Engineering have four main branches: Computer Software engineering, Information Technology, electronic and communication engineering, and mechanical engineering. In our library, there are approx. 14,000 books out of which 9,000 books are only of Engineering department. </p> </p>

</div>

</div>

<!-- end of engineering block -->

<div class="col-md-4">

<!-- start of MCA block -->

<div id="right">

<h4 style=" color: #006dae; font-size: 25px; padding-top: 20px; padding-bottom: 10px;">

 MCA Block</h4>

<div class="flip-box mb-2">

<div class="flip-box-inner">

<div class="flip-box-front" style="padding-top: 20px">

```

```

```
<h4 class="btn1"><strong>Select semester</strong></h4>
```

```
<button class="btn btn-danger dropdown-toggle" type="button" data-toggle="dropdown">Choose Semester
```

```
<span class="caret"></span></button><br><br>
```

```
<ul class="dropdown-menu">
```

```
<li>
```

```
<a class="test" tabindex="-1" href="data/MCA/M1st Sem.html">1st SEM. <span class="caret"></span></a>
```

```
<a class="test" tabindex="-1" href="data/MCA/M2nd Sem.html">2nd SEM. <span class="caret"></span></a>
```

```
<a class="test" tabindex="-1" href="data/MCA/M3rd Sem.html">3rd SEM. <span class="caret"></span></a>
```

```
<a class="test" tabindex="-1" href="data/MCA/M4th Sem.html">4th SEM. <span class="caret"></span></a>
```

```
<a class="test" tabindex="-1" href="data/MCA/M5th Sem.html">5th SEM. <span class="caret"></span></a>
```

```
<a class="test" tabindex="-1" href="data/MCA/M6th Sem.html">6th SEM. <span class="caret"></span></a> </li>
```

```
</ul>
```

```
</div>
```

```
</div>
```

```
</div> <br>
```

```
<p>M.C.A. or Master of Computer Applications is a post-graduate Information Technology course.
```

```
Master of Computer Applicatipons has 6 semesters, And there are about <strong>1,000</strong>
```

```
books are available of MCA department.</p>
```

```
</div>
```

```
<!-- end of MCA block -->
```

```
</div>
```

```
<div class="col-md-4">
```

```

<div id="mid">

<h4 style=" color: #006dae; font-size: 25px; padding-top: 20px; padding-bottom: 10px;">

<strong>LAW Block </strong> </h4>

<div class="flip-box mb-2">

<div class="flip-box-inner">

<div class="flip-box-front" style="padding-top: 20px">



<h4 class="btn1"><strong> Select course</strong></h4>

<div class="dropdown">

<button class="btn btn-danger dropdown-toggle" type="button" data-toggle="dropdown">Choose
Branch

<span class="caret"></span></button><br><br>

<ul class="dropdown-menu">

<li>

<a class="test" tabindex="-1" href="#">L.L.B <span class="caret"></span></a>

<ul class="dropdown-submenu">

<li><a tabindex="-1" href="data/LAW/L.L.B/1st yr.html">1st year</a></li>

<li><a tabindex="-1" href="data/LAW/L.L.B/2nd yr.html">2nd year</a></li>

<li><a tabindex="-1" href="data/LAW/L.L.B/3rd yr.html">3rd year</a></li>

</ul>

</li>

<li>

<a class="test" tabindex="-1" href="#">B.A.L.L.B <span class="caret"></span></a>

<ul class="dropdown-submenu">

<li><a tabindex="-1" href="data/LAW/B.A.L.L.B/1st yr.html">1st year</a></li>

<li><a tabindex="-1" href="data/LAW/B.A.L.L.B/2nd yr.html">2nd year</a></li>

```

3rd year

4th year

5th year

</div>

</div>

</div>

</div>

<p>A law degree is an academic degree conferred for studies in law. Our College offers two courses of Law:

B.A.L.L.B and L.L.B. And there are approx.

4,000 books of LAW department are available in our library. </p>

</div>

</div>

</div>

<!-- end of Law block -->

</div>

<section>

<div class="container">

<h1 class="text-center pt-5 ">Gallery</h1>

<hr class="w-25 mx-auto pt-5">

<div class="row">

<div class="col-lg-4 col-md-2 col-12 mb-4 ">

<div class="box">

</div> </div>

CSS

```
.box {  
  
position: relative;  
  
display: inline-block;  
  
/* width: 50%;  
height: 50%; */  
  
background-color: #fff;  
  
border-radius: 5px;  
  
box-shadow: 0 1px 2px rgba(0, 0, 0, 0.1);  
  
border-radius: 5px;  
  
-webkit-transition: all 0.6s cubic-bezier(0.165, 0.84, 0.44, 1);  
transition: all 0.6s cubic-bezier(0.165, 0.84, 0.44, 1);  
  
}  
  
.box::after {  
  
content: "";  
  
border-radius: 5px;  
  
position: absolute;  
  
z-index: -1;  
  
top: 0;  
  
left: 0;  
  
width: 50%;  
  
height: 50%;  
  
box-shadow: 0 5px 15px rgba(0, 0, 0, 0.3);  
  
opacity: 0;  
  
-webkit-transition: all 0.6s cubic-bezier(0.165, 0.84, 0.44, 1);  
transition: all 0.6s cubic-bezier(0.165, 0.84, 0.44, 1);
```

```
}  
  
.box:hover {  
-webkit-transform: scale(1.15, 1.15);  
transform: scale(1.15, 1.15);  
}  
  
.box:hover::after {  
opacity: 1;  
}
```

```
.dropdown-menu{  
position: relative;  
}  
  
.dropdown-submenu_1 {  
position: absolute;  
background-color: #f1f1f1;  
min-width: 160px;  
bottom: 50px;  
z-index: 1;  
top: 90;  
left: 100%;  
}
```

```
.dropdown-submenu {  
position: absolute;  
top: 0;  
left: 100%;  
white-space: nowrap;  
background: white;
```

```
border: 1px solid #ccc;

box-shadow: 3px 3px 6px rgba(197, 179, 179, 0.3);

}

.dropdown-menu a, .dropdown-submenu a {

display: block;

padding: 10px;

}
```

4.) Log In

Student's Log in

Roll No.

Password

☐ Keep me logged in

Login

Not a member yet ? [Join](#)

Sign up

Username

Roll No.

Your email

Password

Confirm password

Sign up

Already a member ? [Go and log in](#)

Penalty Form

Basic Details

Full Name

Your Name

Email

name@example.com

Stream

ex- B.E/Law/MCA

Semester/Year

1st sem/ 1st year

No. of Books Issued

3

Fine Amount

100

Payment

Accepted Cards



Name on Card

Your Name

Credit card number

1111-2222-3333-4444

Exp Month

September

Exp Year

2018

CVV

352

Submit

If Issued book is not submit on Submission date then Rupee 2 will be fined per book.

Issued Book

Fine

Book 1	₹ 12
Book 2	₹ 4
Book 3	₹ 8
Book 4	₹ 10
Total	₹ 34

Admin Log In

Full name

Email address

Password

Repeat Password

 Sign Up

[< Back](#)

HTML

```
<div class="container">

<div class="row">

<div class="col-lg-6">

<div id="logreg-forms">

<form class="form-signin">

<h1 class="h1 mb-3 font-weight-normal" style="text-align: center">Admin Log In</h1>

<input type="email" id="inputEmail" class="form-control" placeholder="Email address" required=""
autofocus="">

<input type="password" id="inputPassword" class="form-control" placeholder="Password" required="">

<button class="btn btn-success btn-block" type="submit"><i class="fas fa-sign-in-alt"></i> Sign in</button>

<a href="#" id="forgot_pswd">Forgot password?</a>

<hr>

<!-- <p>Don't have an account!</p> -->

<button class="btn btn-primary btn-block" type="button" id="btn-signup"><i class="fas fa-user-plus"></i>
Sign up
New Account</button>

</form>

<form action="/reset/password/" class="form-reset">

<input type="email" id="resetEmail" class="form-control" placeholder="Email address" required=""
autofocus="">

<button class="btn btn-primary btn-block" type="submit">Reset Password</button>

<a href="#" id="cancel_reset"><i class="fas fa-angle-left"></i> Back</a>

</form>

<form action="/signup/" class="form-signup">

<h1 class="h1 mb-3 font-weight-normal" style="text-align: center">Sign Up</h1>

<input type="text" id="user-name" class="form-control" placeholder="Full name" required=""
autofocus="">

<input type="email" id="user-email" class="form-control" placeholder="Email address" required
autofocus="">
```

```
<input type="password" id="user-pass" class="form-control" placeholder="Password" required autofocus="">
```

```
<input type="password" id="user-repeatpass" class="form-control" placeholder="Repeat Password" required autofocus="">
```

```
<button class="btn btn-primary btn-block" type="submit"><i class="fas fa-user-plus"></i> Sign Up</button>
```

```
<a href="#" id="cancel_signup"><i class="fas fa-angle-left"></i> Back</a>
```

```
</form>
```

```
<br>
```

```
</div></div>
```

```
<div class="col-lg-6">
```

```
<section>
```

```
<div id="container_demo">
```

```
<!-- hidden anchor to stop jump http://www.css3create.com/Astuce-Empecher-le-scroll-avec-l-utilisation-de-target#wrap4 -->
```

```
<a class="hiddenanchor" id="toregister"></a>
```

```
<a class="hiddenanchor" id="tologin"></a>
```

```
<div id="wrapper">
```

```
<div id="login" class="animate form">
```

```
<form action="payment.html" autocomplete="on">
```

```
<h1> Student's Log in</h1>
```

```
<p>
```

```
<label for="username" class="uname"> Roll No. </label>
```

```
<input id="username" name="username" required="required" type="text"
```

```
placeholder="SG18302" />
```

```
</p>
```

```
<p>
```

```
<label for="password" class="youpasswd"> Password </label>
```

```
<input id="password" name="password" required="required" type="password"
```

placeholder="eg. X8d90EO" />

</p>

<p class="keeplogin">

<input type="checkbox" name="loginkeeping" id="loginkeeping" value="loginkeeping" />

<label for="loginkeeping">Keep me logged in</label>

</p>

<p class="login button" id="demo">

<input type="submit" value="Login" onclick="myFunction()" />

</p>

<p class="change_link">

Not a member yet ?

Join

</p>

</form>

</div>

<div id="register" class="animate form">

<form>

<h1> Sign up </h1>

<p>

<label for="usernameSignup" class="uname">Username</label>

<input id="usernameSignup" name="usernameSignup" required="required" type="text"

placeholder="Archana Singh" />

</p>

<p>

<label for="rollnoSignup" class="URollNo">Roll No.</label>

<input id="rollnoSignup" name="rollnoSignup" required="required" type="text"

placeholder="SG18302" />

</p>

<p>

<label for="emailsignup" class="youmail"> Your email</label>

<input id="emailsignup" name="emailsignup" required="required" type="email"
placeholder="mail@mail.com" />

</p>

<p>

<label for="passwordsignup" class="youpasswd">Password </label>

<input id="passwordsignup" name="passwordsignup" required="required" type="password"
placeholder="eg. X8d90EO" />

</p>

<p>

<label for="passwordsignup_confirm" class="youpasswd">Confirm password </label>

<input id="passwordsignup_confirm" name="passwordsignup_confirm" required="required"
type="password" placeholder="eg. X8d90EO" />

</p>

<p class="signin button" id="newDemo">

<input type="submit" value="Sign up" onclick="popup()" />

<script>

function popup(){

alert("You are successfully Logged In")

}

</script>

</p>

<p class="change_link">

Already a member ?

 Go and log in

```
</p>
</form>
</div>
</div>
</div>
</section>
</div>
</div>
</div>
```

CSS

```
#container_demo{
text-align: left;
margin: 0;
padding: 0;
margin: 0 auto;
font-family: "Trebuchet MS","Myriad Pro",Arial,sans-serif;
}
a.hiddenanchor{
display: none;
}
#wrapper{
width: 60%;
right: 0px;
min-height: 560px;
margin: 0px auto;
```

```
width: 500px;

position: relative;

}

#wrapper a{

color: rgb(95, 155, 198);

text-decoration: underline;

}

#wrapper h1{

font-size: 48px;

color: rgb(6, 106, 117);

padding: 2px 0 10px 0;

font-family: 'FranchiseRegular','Arial Narrow',Arial,sans-serif;

font-weight: bold;

text-align: center;

padding-bottom: 30px;

}

#wrapper h1{

background: -webkit-repeating-linear-gradient(-45deg,

rgb(18, 83, 93) ,

rgb(18, 83, 93) 20px,

rgb(64, 111, 118) 20px,

rgb(64, 111, 118) 40px,

rgb(18, 83, 93) 40px);

-webkit-text-fill-color: transparent;

-webkit-background-clip: text;

}

#wrapper h1:after{
```

```
content: ' ';

display: block;

width: 100%;

height: 2px;

margin-top: 10px;

background: -moz-linear-gradient(left, rgba(147,184,189,0) 0%, rgba(147,184,189,0.8) 20%,
rgba(147,184,189,1) 53%, rgba(147,184,189,0.8) 79%, rgba(147,184,189,0) 100%);

background: -webkit-gradient(linear, left top, right top, color-stop(0%,rgba(147,184,189,0)), color-
stop(20%,rgba(147,184,189,0.8)), color-stop(53%,rgba(147,184,189,1)), color-
stop(79%,rgba(147,184,189,0.8)), color-stop(100%,rgba(147,184,189,0)));

background: -webkit-linear-gradient(left, rgba(147,184,189,0) 0%,rgba(147,184,189,0.8)
20%,rgba(147,184,189,1) 53%,rgba(147,184,189,0.8) 79%,rgba(147,184,189,0) 100%);

background: -o-linear-gradient(left, rgba(147,184,189,0) 0%,rgba(147,184,189,0.8)
20%,rgba(147,184,189,1) 53%,rgba(147,184,189,0.8) 79%,rgba(147,184,189,0) 100%);

background: -ms-linear-gradient(left, rgba(147,184,189,0) 0%,rgba(147,184,189,0.8)
20%,rgba(147,184,189,1) 53%,rgba(147,184,189,0.8) 79%,rgba(147,184,189,0) 100%);

background: linear-gradient(left, rgba(147,184,189,0) 0%,rgba(147,184,189,0.8) 20%,rgba(147,184,189,1)
53%,rgba(147,184,189,0.8) 79%,rgba(147,184,189,0) 100%);

}

#wrapper p{

margin-bottom:15px;

}

#wrapper p:first-child{

margin: 0px;

}

#wrapper label{

color: rgb(64, 92, 96);

position: relative;

}

input:-moz-placeholder,
```



```
textarea:-moz-placeholder{  
  color: rgb(190, 188, 188);  
  font-style: italic;  
}  
  
input {  
  outline: none;  
}  
  
p.login.button, p.signin.button{  
  text-align: right;  
  margin: 5px 0;  
}  
  
.keeplogin{  
  margin-top: -5px;  
}  
  
.keeplogin input, .keeplogin label{  
  display: inline-block;  
  font-size: 12px;  
  font-style: italic;  
}  
  
.keeplogin input #loginkeeping{  
  margin-right: 5px;  
}  
  
.keeplogin label{  
  width: 80%;  
}  
  
p.change_link{  
  position: absolute;
```

```
color: rgb(127, 124, 124);

left: 0px;

height: 20px;

width: 440px;

padding: 17px 30px 20px 30px;

font-size: 16px ;

text-align: right;

border-top: 1px solid rgb(219, 229, 232);

-webkit-border-radius: 0 0 5px 5px;

-moz-border-radius: 0 0 5px 5px;

border-radius: 0 0 5px 5px;

background: rgb(225, 234, 235);

background: -moz-repeating-linear-gradient(-45deg,
rgb(247, 247, 247) ,
rgb(247, 247, 247) 30px
);

background: -webkit-repeating-linear-gradient(-45deg,
rgb(247, 247, 247) ,
rgb(247, 247, 247) 15px,
rgb(247, 247, 247) 30px
);

background: -o-repeating-linear-gradient(-45deg,
rgb(247, 247, 247) ,
rgb(247, 247, 247) 15px,
);

background: repeating-linear-gradient(-45deg,
rgb(247, 247, 247) ,
```

```
    rgb(247, 247, 247) 15px,  
    rgb(225, 234, 235) 15px,  
    rgb(225, 234, 235) 30px,  
    rgb(247, 247, 247) 30px  
    );  
    }  
  
    #wrapper p.change_link a {  
  
        display: inline-block;  
  
        font-weight: bold;  
  
        background: rgb(247, 248, 241);  
  
        padding: 2px 6px;  
  
        color: rgb(29, 162, 193);  
  
        margin-left: 10px;  
  
        text-decoration: none;  
  
        -webkit-border-radius: 4px;  
  
        -moz-border-radius: 4px;  
  
        border-radius: 4px;  
  
        border: 1px solid rgb(203, 213, 214);  
  
        -webkit-transition: all 0.4s linear;  
  
        -moz-transition: all 0.4s linear;  
  
        -o-transition: all 0.4s linear;  
  
        -ms-transition: all 0.4s linear;  
  
        transition: all 0.4s linear;  
  
    }  
  
    #wrapper p.change_link a:hover {  
  
        color: rgb(57, 191, 215);  
  
        background: rgb(247, 247, 247);  
    }
```

```
border: 1px solid rgb(74, 179, 198);
}

#wrapper p.change_link a:active{
position: relative;
top: 1px;
}

#register,
#login{
position: absolute;
top: 0px;
width: 88%;
padding: 18px 6% 60px 6%;
margin: 0 0 35px 0;
background: rgb(247, 247, 247);
border: 1px solid rgba(147, 184, 189,0.8);
}

#register{
z-index: 21;
opacity: 0;
}

#login{
z-index: 22;
}

#toregister:target ~ #wrapper #register,
#tologin:target ~ #wrapper #login{
z-index: 22;
-webkit-animation-name: fadeInLeft;
```

```
-moz-animation-name: fadeInLeft;
-ms-animation-name: fadeInLeft;
-o-animation-name: fadeInLeft;
animation-name: fadeInLeft;
-webkit-animation-delay: .1s;
-moz-animation-delay: .1s;
-o-animation-delay: .1s;
-ms-animation-delay: .1s;
animation-delay: .1s;
}

#toregister:target ~ #wrapper #login,
#tologin:target ~ #wrapper #register{
-webkit-animation-name: fadeOutLeft;
-moz-animation-name: fadeOutLeft;
-ms-animation-name: fadeOutLeft;
-o-animation-name: fadeOutLeft;
animation-name: fadeOutLeft;
}
```

/** the actual animation, credit where due : <http://daneden.me/animate/> ***/

```
.animate{
-webkit-animation-duration: 0.5s;
-webkit-animation-timing-function: ease;
-webkit-animation-fill-mode: both;
-moz-animation-duration: 0.5s;
-moz-animation-timing-function: ease;
-moz-animation-fill-mode: both;
```

```
-o-animation-duration: 0.5s;
-o-animation-timing-function: ease;
-o-animation-fill-mode: both;
-ms-animation-duration: 0.5s;
-ms-animation-timing-function: ease;
-ms-animation-fill-mode: both;
animation-duration: 0.5s;
animation-timing-function: ease;
animation-fill-mode: both;
}
```

```
.lt8 #wrapper input{
padding: 10px 5px 10px 32px;
width: 92%;
}
```

```
.lt8 #wrapper input[type=checkbox]{
width: 10px;
padding: 0;
}
```

```
.lt8 #wrapper h1{
color: #066A75;
}
```

```
.lt8 #register{
display: none;
}
```

```
.lt8 p.change_link,
.ie9 p.change_link{
```

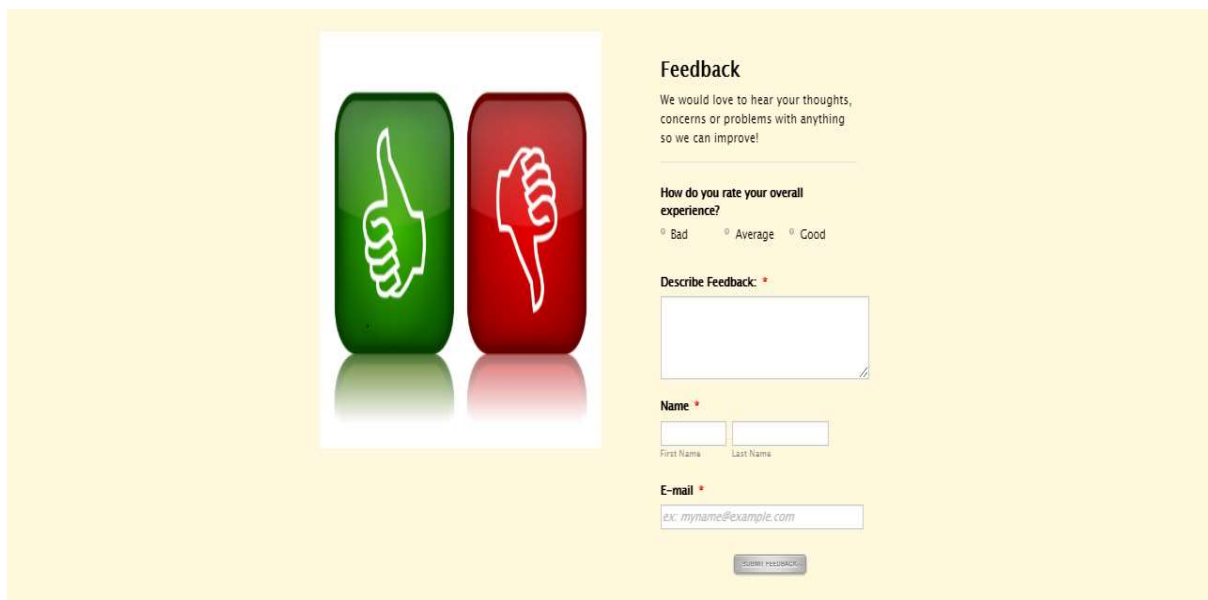
```
position: absolute;

height: 90px;

background: transparent;

}
```

5.) Feedback Form

A feedback form UI mockup on a light yellow background. On the left is a graphic with two rounded rectangular buttons: a green one with a white thumbs-up icon and a red one with a white thumbs-down icon, both with reflections. To the right, the form is titled "Feedback" in bold. Below the title is a short paragraph: "We would love to hear your thoughts, concerns or problems with anything so we can improve!". This is followed by a horizontal line. Then, the text "How do you rate your overall experience?" is shown, with three radio button options: "Bad", "Average", and "Good". Below this is the label "Describe Feedback: *" followed by a large white text area with a small icon in the bottom right corner. Underneath the text area is the label "Name *" followed by two input fields, with "First Name" and "Last Name" labels below them. Then, the label "E-mail *" is followed by an input field with a placeholder text "ex: myname@example.com". At the bottom right of the form is a grey button with the text "SUBMIT FEEDBACK:".

HTML

```
<div class="container">

<div class="row" >

<div class="col-lg-6"><br><br>


```

```

</div>

<div class="col-lg-6">

<form class="jotform-form" action="/form-templates/preview/thank-you/classic" method="get"
name="form_21022509285447" id="21022509285447" accept-charset="utf-8" style="margin-left:
50px">

<input type="hidden" name="formID" value="21022509285447" />

<div role="main" class="form-all" style="margin:0 auto;max-width: 100%">

<ul class="form-section page-section">

<li id="cid_1" class="form-input-wide" data-type="control_head">

<div class="form-header-group ">

<div class="header-text htta htvam"><br><br>

<h2 id="header_1" class="form-header" data-component="header" style="font: Sans-serif">

<b>Feedback</b>

</h2>

<div id="subHeader_1" class="form-subHeader" style="padding-top: 10px">

We would love to hear your thoughts, concerns or problems with anything so we can improve!

</div></div></div>

</li>

<li class="form-line" data-type="control_radio" id="id_3">

<label class="form-label form-label-top form-label-auto" id="label_3" for="input_3">How do you
rate your overall experience? </label>

<div id="cid_3" class="form-input-wide">

<div class="form-multiple-column" data-columncount="3" data-component="radio">

<span class="form-radio-item">

<span class="dragger-item">

</span>

<input type="radio" class="form-radio" id="input_3_0" name="q3_feedbackType"
value="Comments" />

<label id="label_input_3_0" for="input_3_0"> Bad</label>

```


<input type="radio" class="form-radio" id="input_3_1" name="q3_feedbackType"
value="Bug Reports" />

<label id="label_input_3_1" for="input_3_1"> Average </label>

<input type="radio" class="form-radio" id="input_3_2" name="q3_feedbackType"
value="Questions" />

<label id="label_input_3_2" for="input_3_2"> Good </label>

</div></div>

<li class="form-line jf-required" data-type="control_textarea" id="id_4">

<label class="form-label form-label-top form-label-auto" id="label_4" for="input_4">

Describe Feedback:

*

</label>

<div id="cid_4" class="form-input-wide jf-required">

<textarea id="input_4" class="form-textarea validate[required]" name="q4_describeFeedback"
cols="30"

rows="6" data-component="textarea" required="" aria-labelledby="label_4"></textarea>

</div>


```
<li class="form-line jf-required" data-type="control_fullname" id="id_8">

<label class="form-label form-label-top form-label-auto" id="label_8" for="first_8">

Name

<span class="form-required">

*

</span>

</label>

<div id="cid_8" class="form-input-wide jf-required">

<div data-wrapper-react="true">

<span class="form-sub-label-container" style="vertical-align:top">

<input type="text" id="first_8" name="q8_name[first]" class="form-textbox validate[required]"

size="10" value="" data-component="first" aria-labelledby="label_8 sublabel_8_first"

required="" />

<label class="form-sub-label" for="first_8" id="sublabel_8_first" style="min-height:13px"> First

Name</label></span>

<span class="form-sub-label-container" style="vertical-align:top">

<input type="text" id="last_8" name="q8_name[last]" class="form-textbox validate[required]"

size="15" value="" data-component="last" aria-labelledby="label_8 sublabel_8_last"

required="" />

<label class="form-sub-label" for="last_8" id="sublabel_8_last" style="min-height:13px"> Last Name

</label></span></div></div></li>

<li class="form-line jf-required" data-type="control_email" id="id_6">

<label class="form-label form-label-top form-label-auto" id="label_6" for="input_6">

E-mail

<span class="form-required">

*

</span></label>
```

```
<div id="cid_6" class="form-input-wide jf-required">

<input type="email" id="input_6" name="q6_email6" class="form-textbox validate[required, Email]"
size="32" value="" placeholder="ex: myname@example.com" data-component="email"
aria-labelledby="label_6" required="" />

</div></li>

<li class="form-line" data-type="control_button" id="id_2">

<div id="cid_2" class="form-input-wide">

<div style="margin-left:156px" class="form-buttons-wrapper">

<button id="input_2" type="submit" class="form-submit-button form-submit-button-steel"
data-component="button" onclick="popup()">Submit Feedback</button>

</div></div></li>

<li style="display:none">

Should be Empty:

<input type="text" name="website" value="" /></li></ul></div></div></div>

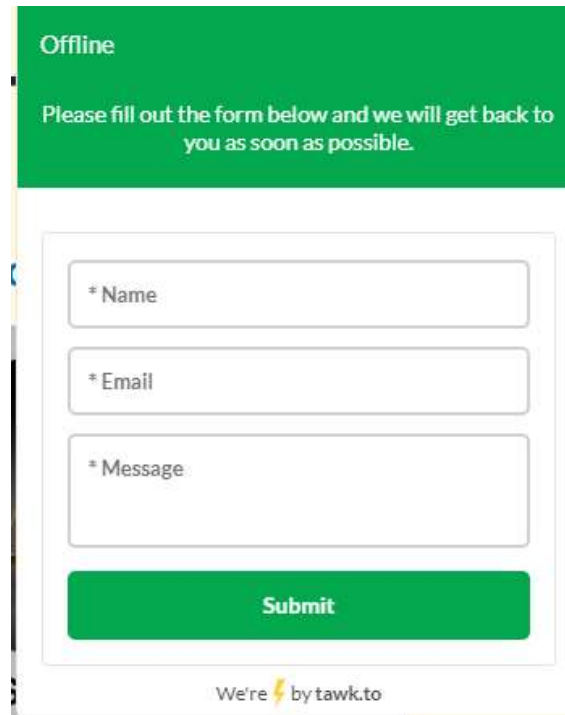
</div><br><br>

<input type="hidden" id="simple_spc" name="simple_spc" value="21022509285447" />

</form>
```

API's Used

TAWK.IO:



Tawk.to API Code

```
<script type="text/javascript">

var Tawk_API=Tawk_API || {}, Tawk_LoadStart=new Date();

(function(){

var s1=document.createElement("script"),s0=document.getElementsByTagName("script")[0];

s1.async=true;

s1.src='https://embed.tawk.to/5d30a6739b94cd38bbe812a8/default';

s1.charset='UTF-8';

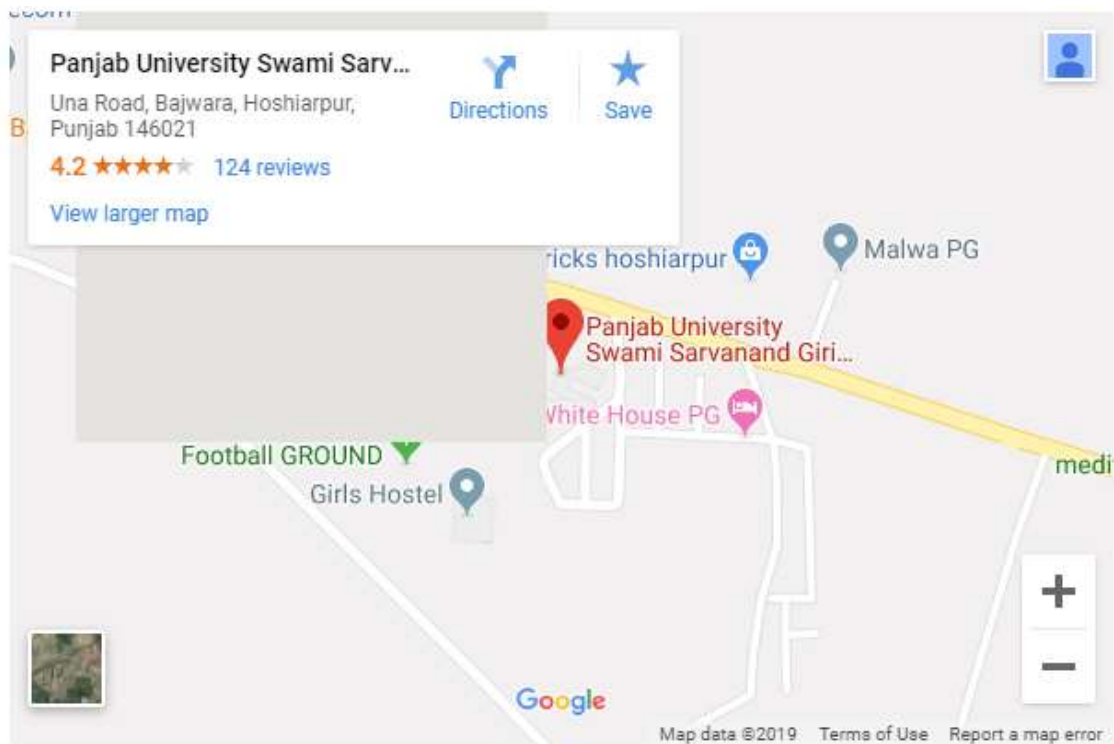
s1.setAttribute('crossorigin','*');

s0.parentNode.insertBefore(s1,s0);

})();

</script>
```

Google Map API:



Google Map API Code

```
<div id="map" class="col-md-9 col-lg-6 map">

<iframe
src="https://www.google.com/maps/embed?pb=!1m18!1m12!1m3!1d3401.213198507741
3!2d75.
9684319151506!3d31.51830388137034!2m3!1f0!2f0!3f0!3m2!1i1024!2i768!4f13.1!3m3!1
m2!
1s0x391ae3c77ed7b187%3A0x7e1e97621f579c17!2sPanjab+University+Swami+Sarvanand+
Giri+Regional+Centre!
5e0!3m2!1sen!2sin!4v1560315877567!5m2!1sen!2sin" width="600" height="400"
frameborder="0" style="border:0"

allowfullscreen>

</iframe>
```

Github Commits

The screenshot displays a web browser window with the GitHub repository page for 'abhishekubey010/gyansagar'. The browser's address bar shows the URL 'https://github.com/abhishekubey010/gyansagar/commits/master'. The page header indicates the current branch is 'master'. The commit history is organized by date, with three sections visible:

- Commits on Jul 28, 2019:**
 - Commit: **feedback and tawk redesign** (hash: 10b0ae51) by abhishekubey010, committed 13 hours ago.
 - Commit: **tawk added in login & feedback** (hash: 41301c6) by abhishekubey010, committed 13 hours ago.
 - Commit: **final updation without tawk.to** (hash: 1d4813f) by abhishekubey010, committed 13 hours ago.
- Commits on Jul 18, 2019:**
 - Commit: **live chat box is putted** (hash: 4696aeb) by abhishekubey010, committed 11 days ago.
 - Commit: **some changes for more improvement** (hash: af0b088) by abhishekubey010, committed 11 days ago.
- Commits on Jul 14, 2019:**
 - Commit: **Gyan sagar alpha version is ready** (hash: ab8ba92) by abhishekubey010, committed 15 days ago.

At the bottom of the page, there are 'Newer' and 'Older' buttons for navigating through the commit history. The Windows taskbar at the very bottom shows the search bar and various application icons, including the Start menu, File Explorer, Edge, and the taskbar itself.

