

Player Analysis



Qualifier

Super 12

Openers

Middle Order

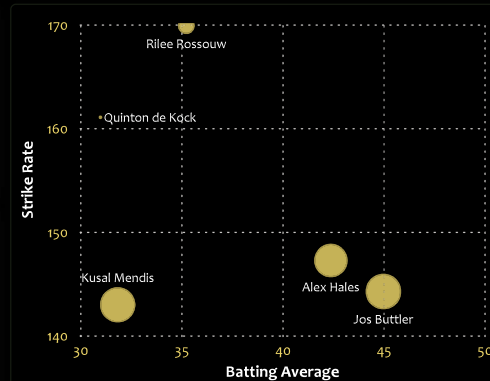
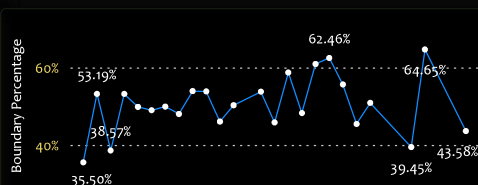
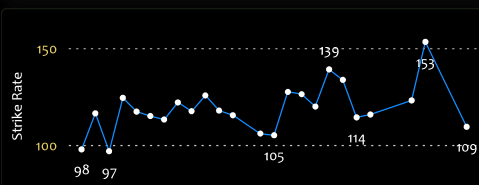
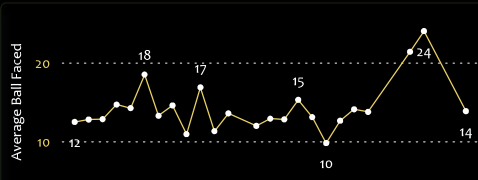
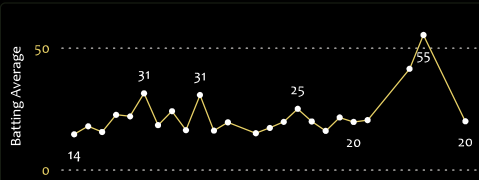
Finishers

All Rounders

Bowlers

Openers

name	team	battingStyle	Total Innings Batted	Total Runs	Total Ball Faced	Strike Rate	Batting Average	Batting Position	Boundary Percentage
Alex Hales	England	Right hand Bat	6	212	144	147.22	42.40	2	64.15%
Jos Buttler	England	Right hand Bat	6	225	156	144.23	45.00	1	61.33%
Kusal Mendis	Sri Lanka	Right hand Bat	8	223	156	142.95	31.86	2	57.40%
Quinton de Kock	South Africa	Left hand Bat	5	124	77	161.04	31.00	2	75.81%
Rilee Rossouw	South Africa	Left hand Bat	4	141	83	169.88	35.25	3	63.83%



Player Analysis



Qualifier

Super 12

Openers

Middle Order

Finishers

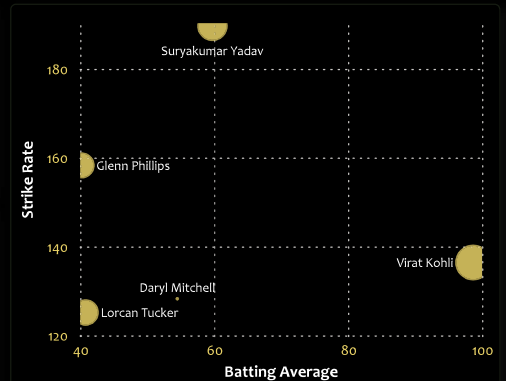
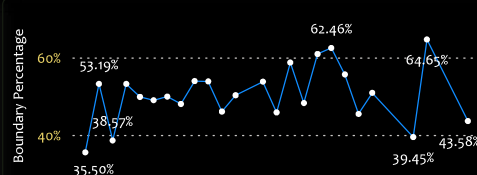
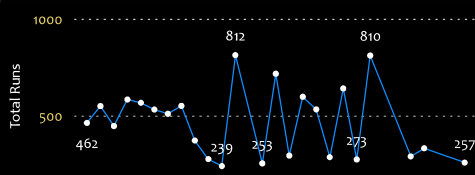
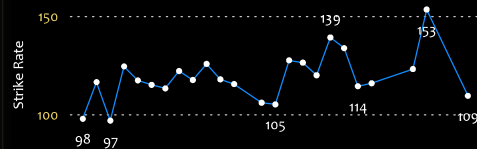
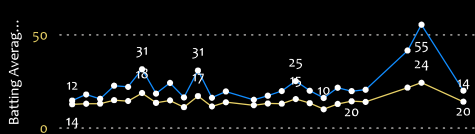
All Rounders

Bowlers

Middle Order

name	team	battingStyle	Total Innings Batted	Total Runs	Total Ball Faced	Strike Rate	Batting Average	Batting Position	Boundary Percentage
Virat Kohli	India	Right hand Bat	6	296	217	136.41	98.67	3	50.00%
Suryakumar Yadav	India	Right hand Bat	6	239	126	189.68	59.75	4	66.11%
Lorcan Tucker	Ireland	Right hand Bat	7	204	163	125.15	40.80	3	49.02%
Glenn Phillips	New Zealand	Right hand Bat	5	201	127	158.27	40.20	4	61.69%
Daryl Mitchell	New Zealand	Right hand Bat	4	109	85	128.24	54.50	6	23.85%

● Batting Average ● Average Ball Faced



Player Analysis



Qualifier

Super 12

Openers

Middle Order

Finishers

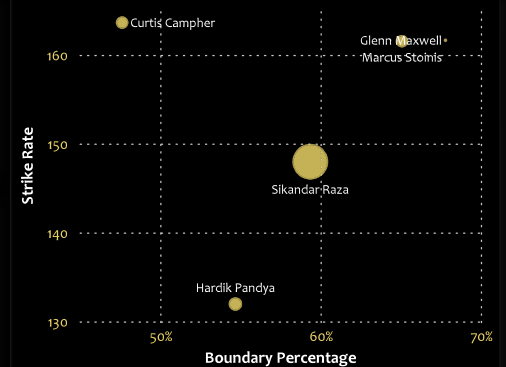
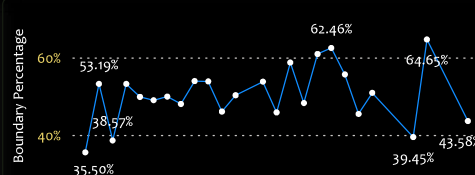
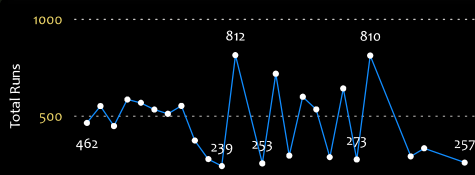
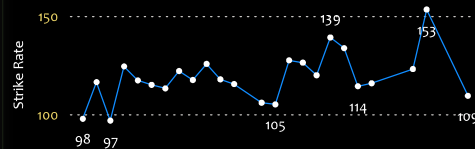
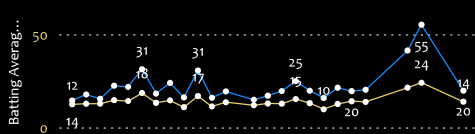
All Rounders

Bowlers

Finisher

name	team	battingStyle	Total Innings Batted	Total Runs	Strike Rate	Batting Average	Batting Position	Boundary Percentage	Average Ball Faced
Sikandar Raza	Zimbabwe	Right hand Bat	8	219	147.97	27.38	5	59.36%	18.50
Hardik Pandya	India	Right hand Bat	5	128	131.96	25.60	6	54.69%	19.40
Curtis Campher	Ireland	Right hand Bat	6	126	163.64	25.20	6	47.62%	12.83
Marcus Stoinis	Australia	Right hand Bat	4	126	161.54	42.00	5	65.08%	19.50
Glenn Maxwell	Australia	Right hand Bat	4	118	161.64	39.33	5	67.80%	18.25

Batting Average Average Ball Faced



Player Analysis



Qualifier

Super 12

Openers

Middle Order

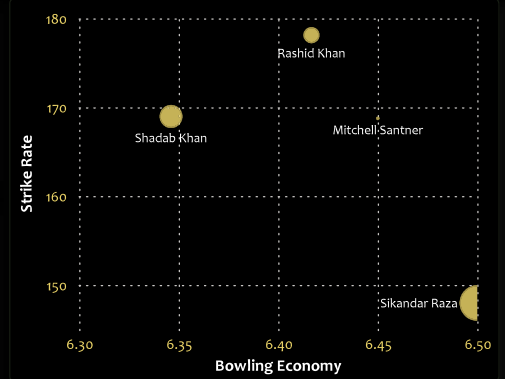
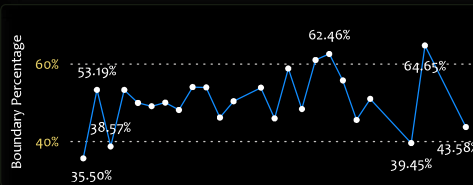
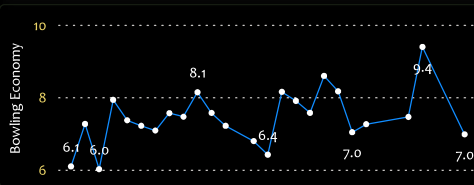
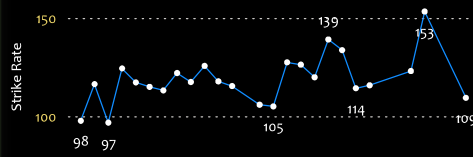
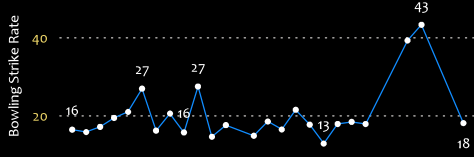
Finishers

All Rounders

Bowlers

All

name	team	battingStyle	Total Innings Batted	Total Runs	Strike Rate	Batting Position	Boundary Percentage	Bowling Economy	Total Wickets
Sikandar Raza	Zimbabwe	Right hand Bat	8	219	147.97	5	59.36%	6.50	10
Shadab Khan	Pakistan	Right hand Bat	6		98	168.97	59.18%	6.35	11
Rashid Khan	Afghanistan	Right hand Bat	3		57	178.13	70.18%	6.42	4
Mitchell Santner	New Zealand	Left hand Bat	3		27	168.75	44.44%	6.45	9



Player Analysis



Qualifier

Super 12

Openers

Middle Order


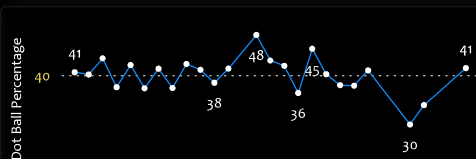
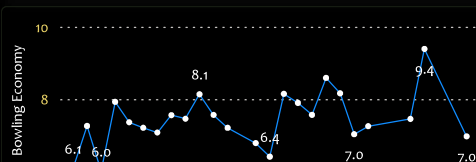
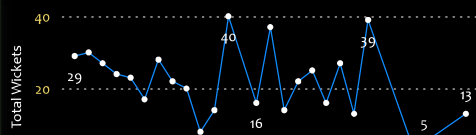
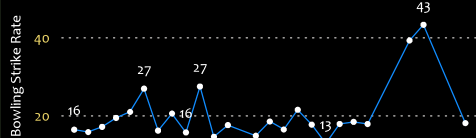
Finishers

All Rounders

Bowlers

Bowler

name	team	Batting Position	Bowling Average	Bowling Economy	Bowling Strike Rate	Dot Ball Percentage	Total Runs Conceded	Total Wickets	Total Innings Bowled
Anrich Nortje	South Africa	10	8.55	5.37	9.55	55.24	94	11	5
Mitchell Santner	New Zealand	7	14.33	6.45	13.33	40.83	129	9	5
Sam Curran	England	7	11.38	6.53	10.46	48.53	148	13	6
Shaheen Shah Afridi	Pakistan	9	14.09	6.16	13.73	46.36	155	11	7
Tim Southee	New Zealand	9	16.29	6.58	14.86	50.00	114	7	5



Player Analysis



Qualifier

Super 12

Openers

Middle Order

Finishers

All Rounders

Bowlers

Player's Name	First First team	First First battingStyle	First First playingRole	First First bowlingStyle	Sum of Batting Avg	Sum of Batting S/R	Sum of Economy	Sum of Bowling AVG.	S
Jos Buttler	England	Right hand Bat	Wicketkeeper Batter		45.00	144.23			
Rilee Rossouw	South Africa	Left hand Bat	Top order Batter	Right arm Offbreak	35.25	169.88			
Virat Kohli	India	Right hand Bat	Top order Batter	Right arm Medium	98.67	136.41			
Suryakumar Yadav	India	Right hand Bat	Batter	Right arm Medium, Right arm Offbreak	59.75	189.68			
Glenn Phillips	New Zealand	Right hand Bat	Wicketkeeper Batter	Right arm Offbreak	40.20	158.27			
Marcus Stoinis	Australia	Right hand Bat	Batting Allrounder	Right arm Medium	42.00	161.54	9.67	87.00	
Sikandar Raza	Zimbabwe	Right hand Bat	Batting Allrounder	Right arm Offbreak	27.38	147.97	6.50	15.60	
Shadab Khan	Pakistan	Right hand Bat	Allrounder	Legbreak	24.50	168.97	6.35	15.00	
Sam Curran	England	Left hand Bat	Allrounder	Left arm Medium fast	12.00	85.71	6.53	11.38	
Shaheen Shah Afridi	Pakistan	Left hand Bat	Bowler	Left arm Fast	11.00	183.33	6.16	14.09	
Anrich Nortje	South Africa	Right hand Bat	Bowler	Right arm Fast	5.00	83.33	5.37	8.55	