

HR Dashboard

Department

HR

R&D

Sales

19.05

37.81

2.92

14.00

7.24

63

Attrition Rate

Average Age

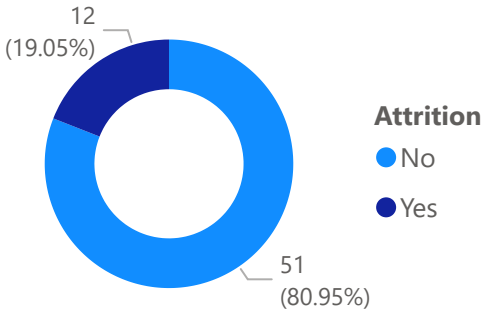
Average Worklife Balance

Median Salary Hike

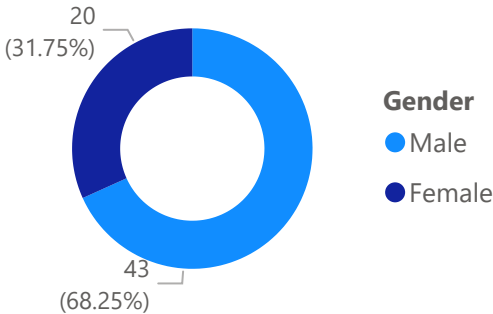
Average Tenure

Total Number of Employees

Count of emp no by Attrition



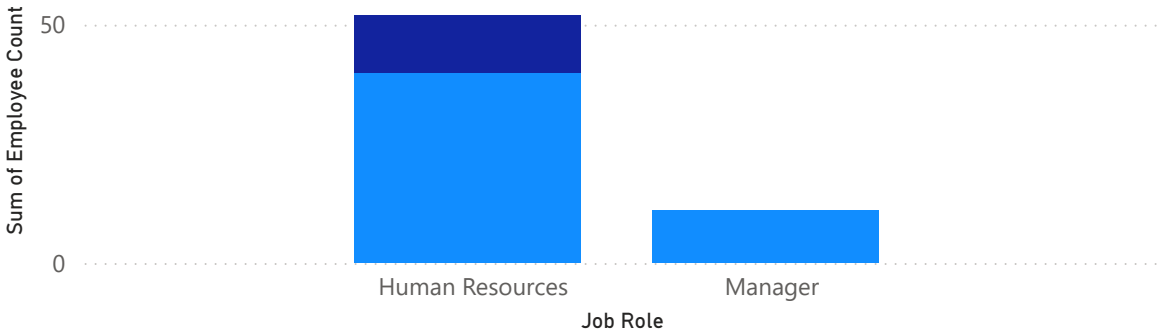
Count of emp no by Gender



Employee ID	Sum of Age	Gender	Marital Status	Department	Job Role	Sum of Ye
STAFF-1	41	Female	Single	Sales	Sales Executive	
STAFF-10	59	Female	Married	R&D	Laboratory Technician	
STAFF-100	35	Male	Single	Sales	Sales Executive	
STAFF-1001	27	Female	Married	R&D	Laboratory Technician	
STAFF-1002	45	Male	Married	R&D	Laboratory Technician	
STAFF-1003	47	Female	Single	Sales	Sales Executive	
STAFF-1004	30	Female	Married	R&D	Research Scientist	
STAFF-1005	50	Male	Married	R&D	Manufacturing Director	
STAFF-1006	38	Male	Married	R&D	Research Scientist	

Sum of Employee Count by Job Role and Attrition

Attrition



Sum of Performance Rating by Job Role

