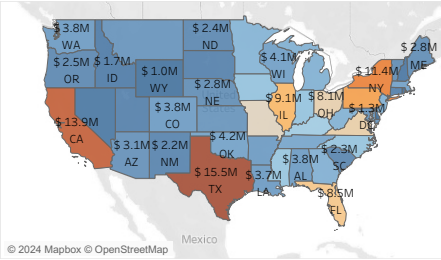


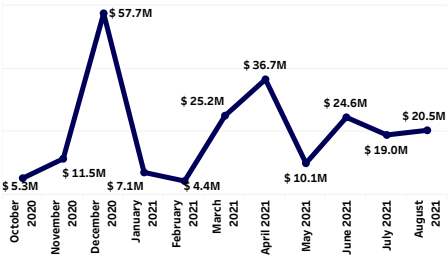
REVENUE ANALYSIS DASHBOARD

DISCOUNT PERCENTAGE
1 to 75

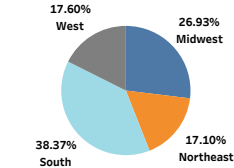
REVENUE PER STATE



REVENUE PER MONTH



REVENUE PER REGEION



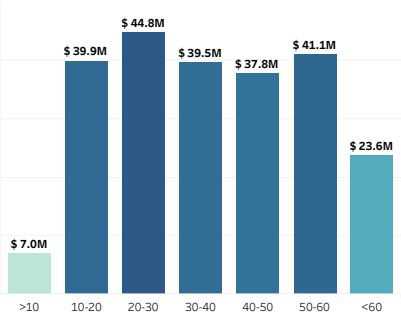
TOTAL REVENUE

\$ 233.65M

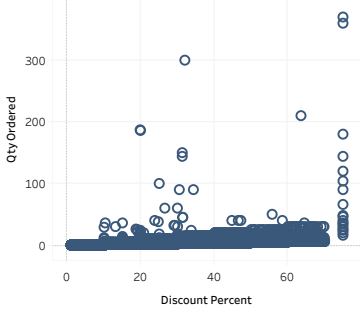
Category

All

REVENUE PER AGE



QUANTITY-DISCOUNT PERCENT CORRELATION



REVENUE PER GENDER ,CATEGORY

